City Council Meeting City Hall - Webster City, Iowa September 20, 2021 - 6:00 p.m.

Council Members and minimal staff will be meeting in the Council Chambers at City Hall.

Due to the COVID-19 concerns and social distancing recommendations, this meeting will be Open to the Public, with limited seating available in the Council Chambers, and also by ELECTRONIC MEANS.

Iowa Code Section 21.8 outlines the guidelines to hold an electronic meeting when there are valid concerns that an in-person meeting is "impossible or impractical".

Topic: City Council Meeting - 9-20-21

Time: Sep 20, 2021 06:00 PM Central Time (US and Canada)

Join Zoom Meeting

https://us02web.zoom.us/j/84608947373

Meeting ID: 846 0894 7373

One tap mobile

- +13126266799,,84608947373# US (Chicago)
- +16465588656,,84608947373# US (New York)

Dial by your location

- +1 312 626 6799 US (Chicago)
- +1 646 558 8656 US (New York)
- +1 301 715 8592 US (Washington DC)
- +1 346 248 7799 US (Houston)
- +1 669 900 9128 US (San Jose)
- +1 253 215 8782 US (Tacoma)

Meeting ID: 846 0894 7373

Find your local number: https://us02web.zoom.us/u/kcsPJLohE

Join by Skype for Business

https://us02web.zoom.us/skype/84608947373

The meeting can also be accessed by visiting the City of Webster City Facebook page where it will be live-streamed at https://www.facebook.com/cityofwebstercity/ The video will also be posted to our YouTube Channel.

ROLL CALL

Motion on Approval of Agenda

Pledge of Allegiance

1. PETITIONS – COMMUNICATIONS – REQUESTS

This is the time of the meeting that a citizen may address the Council on a matter not on the Agenda. (no more than five minutes per person) Except in cases of emergency, the City Council will not take any action at this meeting, but may ask the City Staff to research the matter or have the matter placed on the Agenda for a future meeting.

a. Public Information

2. MINUTES AND CLAIMS

The following items have been deemed to be non-controversial, routine actions to be approved by the Council in a single motion. If a Council member, or a member of the audience wishes to have an item removed from this list, it will be considered in its normal sequence on the Agenda.

- a. MINUTES of September 7, 2021
- b. **RESOLUTION** on **Payroll** for the period ending September 11, 2021 and paid on September 17, 2021
- c. **RESOLUTION** on Bills Approve Fund List

3. GENERAL AGENDA

a. PUBLIC HEARING on the Disposal of City Owned Property located on Second Street to Susan E. Erickson, Webster City, Iowa

COUNCIL MEMORANDUM RESOLUTION approving the disposal of City-Owned Property and authorizing execution of a Quit Claim Deed conveying the City-Owned Property located on Second Street to Susan E. Erickson, Webster City, Iowa. QUIT CLAIM DEED

- b. **COUNCIL MEMORANDUM RESOLUTION** to approve the Commitment of Matching Funds for an Application of Funding to the Iowa Finance Authority in support of the Heart of Iowa Regional Housing Trust Fund.
- c. **COUNCIL MEMORANDUM** Request for approval for additional funds to eliminate all of the Hazardous Mold in the Depot basement and also approval of the painting option to preserve the Historic building and its artifacts and to eliminate any health concerns it could cause in the future.

MUSTANG DISASTER CHANGE ORDER REQUEST ORIGINAL ESTIMATE ESTIMATE W/O COURTHOUSE TRAIN DEPOT ESTIMATE-PAINT TRAIN DEPOT-SOUTH ROOM MOLD GROWTH-DRYWALL ARTWORK INVENTORY

d. **COUNCIL MEMORANDUM** Request for authorization to seek bids and proceed with lowest bidder if bids come back under \$50,000 for concrete crack sealing. **CRACK SEALING STREET LIST**

City Council Meeting Agenda, September 20, 2021

- e. **COUNCIL MEMORANDUM** Request from Street Department Supervisor for authorization to seek bids and proceed if bids come back under \$50,500 for the purchase of a 2022 pickup truck with utility box.
- f. **COUNCIL MEMORANDUM RESOLUTION** approving the Official City Street Financial Report. **CITY STREET FINANCE REPORT**
- g. RESOLUTION approving and executing an Agreement between the City of Webster City, Iowa and Iowa Economic Development Authority-Iowa Downtown Resource Center for the Community Catalyst and Remediation Grant Program. AGREEMENT
- h. **RESOLUTION** approving and executing a Development Agreement between the City of Webster City, Iowa and Local Initiative for Transformation WC, Inc., for the Community Catalyst and Remediation Grant Program.

 AGREEMENT
- i. Motion on **STREET CLOSURE REQUEST** from Webster City High School National Honor Society for Homecoming Parade to be held on October 1, 2021.

4. REPORTS AND RECOMMENDATIONS OF OFFICERS, BOARDS AND COMMISSIONS

- a. City Manager Reports August 2021
- Police Department Report August 2021
- c. Police Department Nuisance Report August 2021
- Fire Department Report August 2021
- e. Inspection Department Daily Log August 2021
- f. Hamilton County Solid Waste Commission Agenda Packet 09/08/21
- g. Council Committee Reports
- h. Other reports and recommendations

5. ADJOURN

NOTE: The Council may act by motion, resolution or ordinance on items listed on the Agenda

CITY COUNCIL MEETING MINUTES Webster City, Iowa September 7, 2021 – 6:00 p.m.

The City Council met in regular session at the City Hall, Webster City, Iowa at 6:00 p.m. on September 7, 2021, upon call of the Mayor and the advance agenda. The meeting was called to order by Mayor John Hawkins and roll being called there were present in Council Chambers John Hawkins, Mayor, and the following Council Members: Katelin Hartmann, Matt McKinney, Brian Miller and Logan Welch.

Iowa Code Section 21.8 outlines the guidelines to hold an electronic meeting when there are valid concerns that an in-person meeting is "impossible or impractical".

Due to the COVID-19 concerns and social distancing recommendations, this meeting was Open to the Public with limited capacity and by electronic means utilizing the Zoom Platform. Details were provided in using the Zoom platform either by joining through the web portal or by calling in to view or participate.

It was moved by McKinney and seconded by Miller to approve the agenda.

ROLL CALL: Hartmann, Hawkins, McKinney, Miller and Welch voting aye.

Mayor John Hawkins led the Pledge of Allegiance.

PETITIONS – COMMUNICATIONS – REQUESTS

None brought forth.

PUBLIC INFORMATION

Mayor John Hawkins gave a Proclamation for Doodlebug Days in Webster City from September 13 to September 18, 2021. Those present representing the Doodlebug Club were Don Nokes, Gerald Huisman, Cory Jorgenson and Jerry Wells.

Zach Mussman, 720 Division Street, spoke to Council in regard to allowing Off-Road Vehicles to travel on Superior Street from McDonald's (Fair Meadow Drive) to Casey's (Second Street). The current Ordinance does not allow these vehicles on Superior Street at this time.

MINUTES AND CLAIMS

It was moved by McKinney and seconded by Miller that the following motion and Resolutions be approved and adopted collectively:

- 1. That the meeting minutes of August 16, 2021 be approved.
- 2. That Resolution No. 2021-166 approving Payroll for the period ending August 14, 2021 and paid on August 20, 2021 in the amount of \$195,178.72 be passed and adopted.
- 3. That Resolution No. 2021-167 approving Payroll for the period ending August 28, 2021 and paid on September 3, 2021 in the amount of \$176,268.11 be passed and adopted.
- 4. That Resolution No. 2021-168 approving bills paid in the amount of \$2,293,098.81 be passed and adopted.

ROLL CALL: Hawkins, McKinney, Miller, Welch and Hartmann voting aye.

GENERAL AGENDA

a. It was moved by Miller and seconded by McKinney that the Resignation of Council Member Katelin Hartmann effective September 15, 2021 be accepted.

ROLL CALL: McKinney, Miller, Welch, Hartmann and Hawkins voting aye.

- b. It was moved by Welch and seconded by McKinney that the issuance of Beer and Liquor Licenses by the Iowa Department of Commerce be approved for the following:
 - 1. Change of License type from Class B Beer Permit to Class C Liquor License Laperla LaRocha, LLC, 611 Second Street
 - 2. Briggs Woods Conference Center 5-Day Class C Liquor License for LIFT WC Taste of Fall event to be held September 19, 2021 on Second Street, Webster City, Iowa
 - 3. Briggs Woods Conference Center 5-Day Class C Liquor License for Chamber of Commerce After Hours Event on September 23, 2021 to be held at WCF Financial, 401 Fair Meadow Drive, Webster City, Iowa

ROLL CALL: Miller, Welch, Hartmann, Hawkins and McKinney voting aye.

c. It was moved by Welch and seconded by Hartmann that the Street Closure Request from LIFT WC for Taste of Fall Event to be held on September 19, 2021 in 700 Block of Second Street from 11:00 a.m. to 11:00 p.m. which will include setup and cleanup of the event be approved.

ROLL CALL: Welch, Hartmann, Hawkins, McKinney and Miller voting aye.

d. It was moved by Hartmann and seconded by Welch that Resolution No. 2021-169 approving Change Order No. 3 to the 2020 HMA Street Improvement Project with Fort Dodge Asphalt Co., Fort Dodge, Iowa in the deducted amount of (\$32,709.42) be passed and adopted.

ROLL CALL: Hartmann, Hawkins, McKinney, Miller and Welch voting aye. Ken Wetzler, Public Works Director provided an explanation for the Change Order.

- e. It was moved by Welch and seconded by Miller that Resolution No. 2021-170 authorizing Mayor and City Clerk to enter into an Agreement for Engineering Services with P & E Engineering Co., Carlisle, Iowa for the 2022 Electrical Underground Conversion Project be passed and adopted.
- ROLL CALL: Hawkins, McKinney, Miller, Welch and Hartmann voting aye.
- f. It was moved by Miller and seconded by Hartmann that Resolution No. 2021-171 setting September 20, 2021 at 6:05 p.m. in Council Chambers at City Hall, Webster City, Iowa for a Public Hearing on the Disposal of City Owned Property located on Second Street to Susan E. Erickson, Webster City, Iowa be passed and adopted.
- ROLL CALL: McKinney, Miller, Welch, Hartmann and Hawkins voting aye.
- g. It was moved by Miller and seconded by McKinney that Resolution No. 2021-172 assenting to the 100% Voluntary Annexation of certain Real Estate to the City of Webster City, Iowa be passed and adopted.

ROLL CALL: Miller, Welch, Hartmann, Hawkins and McKinney voting aye.

It was moved by Miller and seconded by Hartmann that Resolution No. 2021-173 assenting to the 80/20 Voluntary Annexation of certain Real Estate to the City of Webster City, Iowa be passed and adopted.

ROLL CALL: Welch, Hartmann, Hawkins, McKinney and Miller voting aye.

h. It was moved by Miller and seconded by Welch that request from Fire Chief to accept bid(s) presented to Council, and authorize purchase of Turnout Gear from MES (Municipal Emergency Services), Deer Creek, Illinois and Sandry Fire Equipment, DeWitt, lowa be approved.

ROLL CALL: Hartmann, Hawkins, McKinney, Miller and Welch voting aye.

i. It was moved by Miller and seconded by Welch that Resolution No. 2021-174 for Authorization for Travel and to Purchase a Used Backyard Digger/Derrick Unit in an amount not to exceed \$75,000.00 if an acceptable unit is found be passed and adopted. ROLL CALL: Hawkins, McKinney, Miller, Welch and Hartmann voting aye.

REPORTS AND RECOMMENDATIONS OF OFFICERS, BOARDS AND COMMISSIONS

Council Committee Reports – None brought forth.

Other reports and recommendations – City Clerk Karyl Bonjour informed Council of a Street Closure Request on Sundays until the end of October from UCC Congregational Church to hold outdoor services. The Police, Fire and Street Departments are aware of the request and have approved.

OTHER ITEMS

a. The City Attorney Update/Report dated 09/01/2021 was previously given to Council for review.

At 6:25 p.m. Council took a 15-minute recess prior to the Work Session.

b. Mayor Hawkins opened the Work Session at 6:40 p.m. on current Day Care Agreements and Day Care needs in Webster City. Representatives from both Day Care Boards were present as well Council Members, the City Manager, Assistant City Manager and City Clerk. After much discussion, it was suggested that directors of both centers, along with two representatives of each board should meet and discuss the current status of both Day Care Centers and develop a plan for the future. After this meeting, the Director and Board Members would report back to their respective boards and the next step would be to bring any request of assistance/financial needs to Council for approval and/or further discussion.

discussion.	
It was moved by Welch and seconded by Miller tha ROLL CALL: McKinney, Miller, Welch Hartn The September 7, 2021 regular City Council Meeti	nann and Hawkins voting aye.
 John Hawkins, Mayor	Karyl K. Bonjour, City Clerk

RESOLUTION NO. 2021 -

BE IT RESOLVED BY THE CITY COUNCIL OF THE CITY OF WEBSTER CITY,
IOWA:
That the payroll for the 80-hour period ending September 11, 2021 and paid on
September 17, 2021 aggregating the sum of \$179,943.01 herewith presented,
be and the same is hereby approved.
Passed and adopted this 20th day of September, 2021.
John Hawkins, Mayor
ATTEST:

Karyl K. Bonjour, City Clerk

Number N	Employee		Total Gross	Total Gross	3-00 OT no pen	4-00 OT pension	5-00 DBL OT np	6-00 DBL OT pen	23-00 OTHER pen	24-00 OTHER np	85-00 NET PAY	86-00 DIRECT DEP
SOUTH CONTINUE C		Name						•				Emp Amt
SECULATION SECURATION SEC												
20020 ORTZ-RENNA/GEZ CAMEL 5,175,00 80,00 00 00 00 00 00 0	20035											2,379.14
TOTAL CITY MANAGER: 4 13,863,73 23000 00 00 00 00 00 00 175,00 00 0 0 0 0 0 0 0 0 0 0 0 0 0 0 0 0												1,977.56
TOWN CHANGER: 4 13,803.73 320.00 0.0 0.0 0.0 0.0 100 175.00 0.0 9. 38880 STROKER, BRIANIM. 2,740.00 80.00 0.0 0.0 0.0 0.0 0.0 100 100 100 1.0 1.	20020	ORTIZ-HERNANDEZ, DANIEL	5,175.00	80.00	.00	.00	.00	.00	.00	175.00	.00	3,431.62
4 13,863.73 320.00 0.0 0.0 0.0 0.0 0.0 175.00 0.0 9. 30880 STRONER, BRIAN M. 2740.00 80.00 0.0 0.0 0.0 0.0 0.0 0.0 0.0 0	60003	SMITH, ELIZABETH A.	2,135.20	80.00	.00	.00	.00	.00	.00	.00	.00	1,429.80
Total EN/ROMENTAL/SAFETY: 1 2,740,00 80,00 .00 .00 .00 .00 .00 .00 .00 .00 .00	Total (CITY MANAGER:										
TOTAL ENVIRONMENTALISAFETY: 1 2,740,00 80,00 00 00 00 00 00 00 00 00 00 00 00 00		4	13,803.73	320.00	.00	.00	.00	.00	.00	175.00	.00	9,218.12
1 2,740,00 80,00 00 00 00 00 00 00 00 00 00 00 00 00	30980	STRONER, BRIAN M.	2,740.00	80.00	.00	.00	.00	.00	.00	.00	.00	1,916.55
	Total E	ENVIRONMENTAL/SAFETY:										
6119 GRIMSHAW, STACY M. 6128 HAGLIND, DENSED 1 633.45 4100 .00 .00 .00 .00 .00 .00 .00 .00 .00		1	2,740.00	80.00	.00	.00	.00	.00	.00	.00	.00	1,916.55
6190 GRINSHAW, STACY M. 6192 HAGLIND, DENSE D. 6133.45 4100 .00 .00 .00 .00 .00 .00 .00 .00 .00	61164	BONJOUR, KARYL K.	2.199.20	80.00	.00	.00	.00	.00	.00	.00	.00	1,441.94
6129 MAGLUND, DEMISE D 633.45 41.00 .00 .00 .00 .00 .00 .00 .00 .00 .00												972.27
6193 PEVESTOR E, LIZABETH J. 190240 80.00 .00 .00 .00 .00 .00 .00 .00 .00		, , , , , , , , , , , , , , , , , , ,										515.71
6183 PEVESTORF, ELIZABETH J. 3029 WOLFGRAM, DOREEN A. 302720 8000 00 00 00 00 00 00 00 00 00 00 00												1,158.07
Total Finance Office:												1,374.59
6 11,024.65 441.00 00 00 0.00 0.00 0.00 0.00 0.00 0												2,098.24
6 11,024.65 441.00 00 00 0.00 0.00 0.00 0.00 0.00 0	Total I	FINANCE OFFICE:										
40857 DOOLITTLE, KENDALL J. 145.00	Total i		11,024.65	441.00	.00	.00	.00	.00	.00	.00	.00	7,560.82
# 1283 ESTLUND, JEROMY J.	41502	CAMPBELL, AARON M.	165.00	.00	.00	.00	.00	.00	165.00	.00	.00	151.38
FEICKERT, DAKOTA L. 91.00 .00 .00 .00 .00 .00 .91.00 .00 .00 .00 .00 .4138 FERGUSON, WILLIAM M. 65.00 .00 .00 .00 .00 .00 .00 .00 .00 .00	40857	DOOLITTLE, KENDALL J.	145.00	.00	.00	.00	.00	.00	145.00	.00	123.91	.00
## FEICKERT, DAKOTA L. ## 91.00	41263	ESTLUND, JEROMY J.	2,482.85	115.00	.00	.00	.00	.00	.00	.00	.00	1,777.83
## FERGUSON, WILLIAM M.	41395						.00					78.39
41438 FRAKES, JUSTIN M. 45.00 .00 .00 .00 .00 .00 .45.00 .00 .00 .00 .44.00 .00 .00 .45.00 .00 .00 .44.00 .00 .00 .44.00 .00 .0	41038	FERGUSON, WILLIAM M.	65.00	.00	.00	.00	.00	.00	65.00	.00	60.03	.00
41438 FRAKES, JUSTIN M. 45.00 .00 .00 .00 .00 .00 .45.00 .00 .00 .00 .44.00 .00 .00 .45.00 .00 .00 .44.00 .00 .00 .44.00 .00 .0	41300	FOX, JEFFREY A.	63.00	.00	.00	.00	.00	.00	63.00	.00	.00	54.27
HANSON, STEVEN M.	41438	FRAKES, JUSTIN M.	45.00	.00	.00	.00	.00	.00	45.00	.00	.00	41.56
HARTNETT, JORDAN T.	41432	HANSON, STEVEN M.	45.00	.00	.00	.00	.00	.00	45.00	.00	.00	41.56
41445 HAYES, HARRISON W. 287.00 10.00 .00 .00 .00 .00 .00 147.00 .00 247.23 41441 HAYES, HUNTER W. 85.00 .00 .00 .00 .00 .00 .00 .00 .00 .85.00 .00 78.50 40031 HOLST, RONALD W 145.00 .00 .00 .00 .00 .00 .00 .00 .00 .145.00 .00 123.91 41192 JESSEN, PHILLIP N. 427.00 16.00 .00 .00 .00 .00 .00 .00 .00 .00 .00	41431	HARTNETT, JORDAN T.	45.00	.00	.00	.00	.00	.00	45.00	.00	41.56	.00
41445 HAYES, HARRISON W. 85.00 10.00 .00 .00 .00 .00 147.00 .00 247.23 41441 HAYES, HUNTER W. 85.00 .00 .00 .00 .00 .00 .00 .00 .00 .85.00 .00 78.50 40031 HOLST, RONALD W 145.00 .00 .00 .00 .00 .00 .00 .00 .00 .145.00 .00 123.91 41192 JESSEN, PHILLIP N. 427.00 16.00 .00 .00 .00 .00 .00 .00 .00 .00 .00	40971	HAYES, BRANDON W.	2,662.04	118.00	.00	.00	.00	.00	.00	87.28	.00	1,914.50
40031 HOLST, RONALD W 145.00 .00 .00 .00 .00 .00 .00 145.00 .00 123.91 41192 JESSEN, PHILLIP N. 427.00 16.00 .00 .00 .00 .00 .00 .00 203.00 .00 314.96 41460 LEHMAN, MICHEAL L. 45.00 .00 .00 .00 .00 .00 .00 .00 .45.00 .00 .00 41200 MADSEN, TODD M 185.00 .00 .00 .00 .00 .00 .00 .00 .85.00 .00 .00 41490 MCKIBBAN, JACOB D. 65.00 .00 .00 .00 .00 .00 .00 .00 .00 .00	41445	HAYES, HARRISON W.	287.00	10.00	.00	.00	.00	.00	147.00	.00	247.23	.00
41192 JESSEN, PHILLIP N. 427.00 16.00 .00 .00 .00 .00 .00 203.00 .00 314.96 41460 LEHMAN, MICHEAL L. 45.00 .00 .00 .00 .00 .00 .00 .00 .00 .00	41441	HAYES, HUNTER W.	85.00	.00	.00	.00	.00	.00	85.00	.00	78.50	.00
41192 JESSEN, PHILLIP N. 427.00 16.00 .00 .00 .00 .00 .00 203.00 .00 314.96 41460 LEHMAN, MICHEAL L. 45.00 .00 .00 .00 .00 .00 .00 .00 .00 .00	40031	HOLST, RONALD W	145.00	.00	.00	.00	.00	.00	145.00	.00	123.91	.00
41460 LEHMAN, MICHEAL L. 45.00 .00 .00 .00 .00 .00 .00 .00 .00 .00												.00
41200 MADSEN, TODD M 185.00 .00 .00 .00 .00 .00 .00 185.00 .00 .00 .00 .41490 MCKIBBAN, JACOB D. 65.00 .00 .00 .00 .00 .00 .00 .00 .00 .00												36.56
41490 MCKIBBAN, JACOB D. 65.00 .00 .00 .00 .00 .00 .00 65.00 .00 .00 .00 41219 SOWLE JR., ANDREW W. 2,769.92 120.00 .00 .00 .00 346.24 .00 .00 .00 .00 .00 .00 1, 41400 STANSFIELD, CHARLES T. 2,991.21 80.00 .00 .00 .00 .00 .00 .00 .00 .00 .												155.20
41219 SOWLE JR., ANDREW W. 2,769.92 120.00 .00 .00 346.24 .00 .00 .00 .00 .00 .00 1, 41400 STANSFIELD, CHARLES T. 2,991.21 80.00 .00 .00 .00 .00 .00 .00 .00 .00 .												60.03
41400 STANSFIELD, CHARLES T. 2,991.21 80.00 .00 .00 .00 .00 .00 .00 .00 .00 .												1,876.83
41029 STEWART, EARL L 125.00 .00 .00 .00 .00 .00 .00 .00												1,971.17
41485 THUMMA, AMANDA L. 45.00 .00 .00 .00 .00 .00 .00 45.00 .00 .00 .00 45.00 .00 .00 45.00 .00 .00 41088 TOLLE, PAUL A. 145.00 .00 .00 .00 .00 .00 .00 .00 .00 123.91 41216 WEINSCHENK, KENRIC J 125.00 .00 .00 .00 .00 .00 .00 .00 .00 125.00 .00 .00 .00 41213 WILLIAMS, ZACHARY W. 40.00 .00 .00 .00 .00 .00 .00 .00 .00												114.44
41088 TOLLE, PAUL A. 145.00 .00 .00 .00 .00 .00 .00 145.00 .00 123.91 41216 WEINSCHENK, KENRIC J 125.00 .00 .00 .00 .00 .00 .00 .00 125.00 .00 .00 41213 WILLIAMS, ZACHARY W. 40.00 .00 .00 .00 .00 .00 .00 .00 40.00 .00												41.56
41216 WEINSCHENK, KENRIC J 125.00 .00 <t< td=""><td></td><td></td><td></td><td></td><td></td><td></td><td></td><td></td><td></td><td></td><td></td><td>.00</td></t<>												.00
41213 WILLIAMS, ZACHARY W. 40.00 .00 .00 .00 .00 .00 .00 40.00 .00		,										114.44
40815 WILLS, DON H. 165.00 .00 .00 .00 .00 .00 .00 165.00 .00 141.13 41340 YOUNGDALE, COLE C. 65.00 .00 .00 .00 .00 .00 .00 65.00 .00 60.03 41270 ZEHNER, DONALD F. 65.00 .00 .00 .00 .00 .00 .00 .00 65.00 .00 .00 41505 ZIMMER, COLLEN C. 45.00 .00 .00 .00 .00 .00 .00 .00 .00 .00												34.46
41340 YOUNGDALE, COLE C. 65.00 .00 .00 .00 .00 .00 .00 65.00 .00 60.03 41270 ZEHNER, DONALD F. 65.00 .00 .00 .00 .00 .00 .00 65.00 .00 .00 41505 ZIMMER, COLLEN C. 45.00 .00 .00 .00 .00 .00 .00 45.00 .00 .00 Total FIRE DEPARTMENT: 28 13,629.02 459.00 .00 .00 346.24 .00 2,359.00 87.28 1,315.17 8,												.00
41270 ZEHNER, DONALD F. 65.00 .00 .00 .00 .00 .00 65.00 .00 .00 .00 41505 ZIMMER, COLLEN C. 45.00 .00 .00 .00 .00 .00 .00 .00 .00 .00												.00
41505 ZIMMER, COLLEN C. 45.00 .00 .00 .00 .00 .00 45.00 .00 .00 .00 Total FIRE DEPARTMENT: 28 13,629.02 459.00 .00 .00 346.24 .00 2,359.00 87.28 1,315.17 8,												60.03
<u>28</u> 13,629.02 <u>459.00</u> <u>.00</u> <u>.00</u> <u>346.24</u> <u>.00</u> <u>2,359.00</u> <u>87.28</u> <u>1,315.17</u> <u>8,</u>												41.56
<u>28</u> <u>13,629.02</u> <u>459.00</u> <u>.00</u> <u>.00</u> <u>346.24</u> <u>.00</u> <u>2,359.00</u> <u>87.28</u> <u>1,315.17</u> <u>8,</u>	Total I	FIRE DEPARTMENT										
61240 WINTER, KIRBY L. 4,085.39 80.00 .00 .00 .00 .00 20.00 .00 .00 2,	. 0.01		13,629.02	459.00	.00	.00	346.24	.00	2,359.00	87.28	1,315.17	8,565.77
	61240	WINTER, KIRBY L.	4,085.39	80.00	.00	.00	.00	.00	20.00	.00	.00	2,896.41

3-00 Total 4-00 5-00 6-00 23-00 24-00 85-00 86-00 Total OT no pen OT pension DBL OT np DBL OT pen OTHER pen OTHER np Employee Gross Gross NET PAY DIRECT DEP Number Name Amount Hours Emp Amt Total INFORMATION SYSTEMS: 4,085.39 80.00 .00 .00 .00 .00 20.00 .00 .00 2,896.41 61235 SIMPSON, CORY L. 1.935.20 80.00 .00 .00 .00 .00 .00 .00 .00 1,351.76 Total INSPECTION: 1 1,935.20 80.00 .00 .00 .00 .00 .00 .00 .00 1,351.76 31210 BARNES, DERRICK S. 2.299.10 82 00 .00 83.10 .00 .00 .00 .00 .00 1,538.09 31185 CASEY, DANA R 2,740.80 80.00 .00 .00 .00 .00 .00 .00 .00 1,855.06 DAYTON, BRYAN K. 2,722.41 80.00 .00 .00 .00 .00 .00 .00 .00 1,902.60 31190 .00 .00 30678 DICKINSON, ADAM L. 3,689.14 90.00 .00 121.62 .00 .00 .00 2,491.55 31184 MOURTON, RUSSELL E. 2,742.40 80.00 .00 .00 .00 .00 .00 .00 .00 1,552.20 31186 ORTON, RYAN D. 2,740.80 80.00 .00 .00 .00 .00 .00 .00 .00 1,822.87 PARKHILL, MARTY E. 2,985.60 .00 .00 .00 30918 80.00 .00 .00 .00 .00 2,036.63 Total LINE DEPARTMENT: 7 19,920.25 572.00 .00 204.72 .00 .00 .00 .00 .00 13,199.00 30976 MADSEN, TODD M. 1.724.01 80.00 .00 .00 .00 .00 .00 .00 .00 1.247.20 31188 PASCHKE, RODNEY A 1,785.36 84.00 .00 124.56 .00 .00 .00 .00 .00 1,280.45 Total METER DEPARTMENT: 2 3,509.37 164.00 .00 124.56 .00 .00 .00 .00 .00 2,527.65 60421 2.802.40 80.00 .00 .00 .00 .00 .00 .00 2.026.91 WETZLER, KARLA J .00 Total PLANNING/ZONING: 1 2,802.40 80.00 .00 .00 .00 .00 .00 .00 .00 2,026.91 40540 ARENDS, PEGGY J 2.378.40 80.00 .00 .00 .00 .00 .00 .00 .00 1,496.92 41435 ARONSON, ALISSA A. 1,672.80 80.00 .00 .00 .00 .00 .00 .00 .00 1,211.88 DILLEY, JEAN M. 1,422.80 80.00 .00 .00 .00 .00 .00 .00 .00 986.31 41480 HOLCOMBE, IAN J 1,506.00 80.00 .00 .00 .00 .00 .00 .00 .00 41500 1,061.80 .00 41390 NOWELL, TANNER J. 2,027.68 92.00 .00 357.12 .00 .00 .00 .00 1,441.43 41475 RUSH, DEBORAH G. 1,671.20 80.00 .00 .00 .00 .00 .00 .00 .00 1,138.00 WINDSCHITL, JOAN E. 41207 1.873.32 80.00 .00 .00 .00 .00 .00 .00 .00 1,205.15 Total POLICE DEPARTMENT-D: 7 12,552.20 572.00 .00 357.12 .00 .00 .00 .00 .00 8,541.49 41430 BASINGER, RYAN A. 2.330.78 84.00 .00 .00 .00 .00 .00 .00 .00 1,645.20 41191 HOUGE, CLINTON J. 2,724.00 84.00 .00 .00 .00 .00 .00 .00 .00 1,902.39 41453 LEHMAN, MICHEAL L 2,484.78 84.00 .00 .00 .00 .00 .00 .00 .00 1,836.49 41465 LOWE, ANDREW T. 2,281.56 84.00 .00 .00 .00 .00 .00 .00 .00 1,585.13 41479 LUFT, ANTHONY J 2,406.10 84.00 .00 .00 .00 .00 .00 .00 .00 1,777.80 41230 MCKINLEY, ERIC K. 2,676.52 84.00 .00 .00 .00 .00 .00 .00 .00 1,933.15 41110 MORK, SHILOH B. 3,173.60 80.00 .00 .00 .00 .00 .00 .00 .00 2,112.17 41471 MOURLAM, DALTON G 2.246.44 84.00 .00 .00 .00 .00 .00 .00 .00 1.580.82 PRITCHARD, BRANDON D. 41225 2 488 32 84 00 00 00 00 00 00 00 .00 1.750.68 41482 RICHARDSON, COLT A 2,411.82 84.00 .00 .00 .00 .00 .00 .00 .00 1,784.63 41426 ROSE, DYLAN M 2.533.27 84.00 .00 .00 .00 .00 .00 .00 .00 1,759.36 41450 THUMMA, STEVEN L 2.395.58 86.00 82.35 .00 .00 .00 .00 .00 .00 1,461.74 41495 WATKINS, MARK D 2,381.40 84.00 .00 .00 .00 .00 .00 .00 .00 1,750.26

4-00 5-00 6-00 23-00 24-00 85-00 Total Total 3-00 86-00 Employee Gross Gross OT no pen OT pension DBL OT np DBL OT pen OTHER pen OTHER np NET PAY DIRECT DEP Number Hours Name Amoun Emp Amt Total POLICE DEPARTMENT-O: 13 32,534.17 1,090.00 82.35 .00 .00 .00 .00 .00 .00 22,879.82 81291 ASKLUND, ANTHONY T. 920.75 .00 63.50 .00 .00 .00 .00 .00 .00 723.38 CRYSTAL EVERETT T 800 00 00 00 00 00 81672 64 00 00 00 00 636 78 81697 FARO FRANKI 490 00 40.00 00 00 00 00 00 00 00 409 69 81713 FOLEY, PATRICK R 480.00 40.00 .00 .00 .00 .00 .00 .00 .00 406.47 81712 GARVEY, ROGER A 540 00 45 00 .00 .00 .00 .00 .00 .00 .00 477.96 70980 HARMS, BRIAN K 1.685.61 80.00 .00 .00 .00 .00 .00 .00 .00 1.242.95 MCBURNEY, BRAYZIN 648.00 54.00 .00 .00 .00 .00 .00 .00 .00 535.45 81714 OLSON, NICHOLAS L 819.00 63.00 .00 .00 .00 .00 .00 .00 650.34 .00 .00 51195 RODEN, JACOB J. 1,823.21 80.00 .00 .00 .00 .00 .00 .00 1,220.52 81662 VASQUEZ, MICHAEL R 777.75 61.00 .00 .00 .00 .00 .00 .00 .00 610.72 Total PUBLIC GROUNDS: 8,984.32 590.50 10 .00 .00 .00 .00 .00 .00 650.34 6.263.92 61200 ALCAZAR, MATTHEW D 2,060.00 80.00 .00 .00 .00 .00 .00 .00 .00 1,188.71 61068 HISLER, KATHY J. 780.12 49.50 .00 .00 .00 .00 .00 .00 .00 573.53 20025 WETZLER, KENNETH L 3.437.60 80.00 .00 .00 .00 .00 .00 .00 .00 2,105.13 Total PUBLIC WORKS: 3 6,277.72 209.50 .00 .00 .00 .00 .00 .00 .00 3,867.37 81653 BINDER, MEREDITH K. 184.00 20.00 .00 .00 .00 .00 .00 .00 169.92 .00 81726 BINDER, RILEY K 35.00 4.00 .00 .00 .00 .00 .00 .00 .00 32.32 129.19 .00 .00 .00 .00 .00 .00 .00 81669 DRAEGER, MAKAYLEE M. 13.25 118.31 70100 2 544 00 80.00 00 00 00 00 00 00 00 1.710.37 FLAWS LARRY J 81708 GALLENTINE, ABIGAIL M 54.00 6.00 .00 .00 .00 .00 .00 .00 49.87 .00 81702 GAMBLE, ALYSSA P. 89 00 10.00 .00 .00 .00 .00 .00 .00 82.19 .00 70107 GLASCOCK, MARK A. 2.033.20 88 00 .00 265.20 .00 .00 .00 .00 .00 1,333.79 81711 HANSEN, ELLA M. 70.00 8.00 .00 .00 .00 .00 .00 .00 .00 64.64 HANUS, RODNEY C. 1,560.00 80.00 .00 .00 .00 .00 .00 .00 .00 1,098.48 81735 48.00 .00 .00 .00 .00 .00 .00 .00 81690 HURT, TIM E. 4.00 44.32 70975 LESHER, BREANNE M. 2,144.80 80.00 .00 .00 .00 .00 .00 .00 .00 1,413.44 81594 MCBURNEY, SONYA L. 736.45 55.00 .00 .00 .00 .00 .00 .00 .00 556.86 81673 MCKEE, BRONWYN E .00 .00 .00 .00 .00 .00 .00 50.79 55.00 6.00 81689 NELSEN. DENISE L 712.00 46.75 .00 .00 .00 .00 .00 .00 .00 571.96 00 00 81665 PRUISMANN, LINDA A 787 16 48 50 00 00 00 00 00 592 81 81719 SCHULTZ, CAMDEN J. 51.50 6.00 .00 .00 .00 .00 .00 .00 .00 47.56 81703 SEISER, DAWSON K. 273.00 30.00 .00 .00 .00 .00 .00 .00 .00 248.11 81699 WHITMORE, MAX F. 114.00 12.00 .00 .00 .00 .00 .00 .00 104.28 .00 Total RECREATION: 18 11,620.30 597.50 .00 265.20 .00 .00 .00 .00 406.26 7,883.76 51187 BAHRENFUSS, BRANDON D. 2,723.20 80.00 .00 .00 .00 .00 .00 .00 .00 1,877.97 51210 DANIELS, JACOB S. 984.18 32.00 .00 .00 .00 .00 .00 .00 .00 695.91 DOOLITTLE, DAN L 550.00 .00 .00 .00 .00 .00 .00 51178 25.00 .00 454.70 MACRUNNEL. MATTHEW A. 1 827 20 80.00 00 00 00 00 00 .00 51189 00 1.305.77 51200 MCKIBBAN, JACOB D 1,900.12 82.25 .00 76.92 .00 .00 .00 .00 .00 1,346.24 31195 PETERSON, RICK E 2,318.80 96.75 .00 300.96 .00 .00 .00 .00 .00 1,605.38 51190 RATCLIFF, BRETT D 2,000.00 80.00 .00 .00 .00 .00 .00 .00 .00 1,323.76 51184 WILLIAMS, ZACHARY W. 2,187.20 80.00 .00 .00 .00 .00 .00 .00 .00 1,466.09 51205 YOUNGDALE, COLE C. 2,328.00 94.00 .00 216.00 .00 .00 .00 .00 .00 1,628.62

ITY OF WI	EBSTER CITY	Pay (Code Transaction Pay period: 8/29							Sep 15, 20	Page: 4 21 08:54AM
mployee Number	Name	Total Gross Amount	Total Gross Hours	3-00 OT no pen Emp Amt	4-00 OT pension Emp Amt	5-00 DBL OT np Emp Amt	6-00 DBL OT pen Emp Amt	23-00 OTHER pen Emp Amt	24-00 OTHER np Emp Amt	85-00 NET PAY Emp Amt	86-00 DIRECT DEP Emp Amt
- Tarribor	Nume									Linprini	
Total	STREET DEPARTMENT:										
	9	16,818.70	650.00	.00	593.88	.00	.00	.00	.00	.00	11,704.44
30772	DINGMAN, CHAD M.	2,209.60	80.00	.00	.00	.00	.00	.00	.00	.00	1,639.83
30977	JACKSON, JEFFREY S.	1,972.00	80.00	.00	.00	.00	.00	.00	.00	.00	1,366.47
31179	WEST, JOHN A.	2,188.51	89.00	.00	.00	.00	.00	.00	.00	.00	1,561.07
Total '	NASTEWATER:										
	3	6,370.11	249.00	.00	.00	.00	.00	.00	.00	.00	4,567.37
31189	CHAMBERS, TODD A.	2,471.80	85.00	.00	.00	.00	.00	.00	.00	.00	1,628.18
31191	DANIELSON, TIMOTHY E.	3,833.28	96.00	.00	.00	.00	.00	.00	.00	.00	2,582.87
31220	FARWELL, GREGORY A.	2,080.00	80.00	.00	.00	.00	.00	.00	.00	.00	1,461.51
31215	KNOWLES, NICHOLAS A.	2,482.40	80.00	.00	.00	.00	.00	.00	.00	.00	1,670.32
31225	PARKER, LOGAN M.	468.00	39.00	.00	.00	.00	.00	.00	.00	.00	432.19
Total '	WATER PLANT:										
	5	11,335.48	380.00	.00	.00	.00	.00	.00	.00	.00	7,775.07
Grand	Totals:										
	119	179,943.01	6,614.50	82.35	1,545.48	346.24	.00	2,379.00	262.28	2,371.77	122,746.23

RESOLUTION NO. 2021 -

BE IT RESOLVED BY THE CITY COUNCIL OF THE CITY OF WEBSTER CITY, IOWA:

That we, the City Council of the City of Webster City, Iowa, having examined bills aggregating the sum of \$1,012,383.29 presented herewith, hereby approve said bills, and the City Clerk is hereby authorized to issue warrants in payment of the same.

Passed and adopted this 20th day of September, 2021.

	John Hawkins, Mayor	
ATTEOT		
ATTEST:		
Karyl K. Bonjour, City Clerk		

 CITY OF WEBSTER CITY
 Invoice Register - Webster City
 Page: 1

 Input Dates: 9/8/2021 - 9/20/2021
 Sep 16, 2021 05:17PM

			<u> </u>				
Invoice	Seq	Туре	Description	Invoice Date	Total Cost	Period	GL Account
OLIVER BROWN,	ANNA L	ISA (7325)					
06222	1 2	Adjustmen	ELECTRIC REFUND	06/22/2021	101.80-	03/22	601-23-80-5903-980
Total 06222	1:				101.80-		
Total OLIVE	R BROV	/N, ANNA LI	SA (7325):		101.80-		
Total 07/06/2	2021:				101.80-		

CITY OF WEBSTER CITY	Invoice Register - Webster City	Page: 2
	Input Dates: 9/8/2021 - 9/20/2021	Sep 16, 2021 05:17PM

	Invoice	Seq	Туре	Description	Invoice Date	Total Cost	Period	GL Account
PLA	STIC RECYCLI	NG/IOV	VA FALLS,	INC (7291)				
	0127294-IN	2	Adjustmen	BENCH - CLASS OF 1967	07/14/2021	541.12-	03/22	534-23-42-5221-318
	Total 0127294	1-IN:				541.12-		
	0127295-IN	2	Adjustmen	BENCH - CLIFF & DOROTHY HAYES	07/14/2021	450.00-	03/22	534-23-42-5221-318
	Total 0127295	5-IN:				450.00-		
	Total PLASTIC	C RECY	CLING/IOV	VA FALLS, INC (7291):		991.12-		
	Total 08/16/20	021:				991.12-		

 CITY OF WEBSTER CITY
 Invoice Register - Webster City
 Page: 3

 Input Dates: 9/8/2021 - 9/20/2021
 Sep 16, 2021 05:17PM

			<u> </u>				
Invoice	Seq	Туре	Description	Invoice Date	Total Cost	Period	GL Account
BUSCH MOTORS,	LLC (73	370)					
09082	1 1	Invoice	ALTEC BACKYARD DIGGER	09/08/2021	46,106.78	03/22	601-41-52-5935-512
Total 09082	1:				46,106.78		
Total BUSC	н мото	RS, LLC (7	7370):		46,106.78		
Total 09/09/2	2021:				46,106.78		

CITY OF WEBSTER CITY	Invoice Register - Webster City	Page: 4
	Input Dates: 9/8/2021 - 9/20/2021	Sep 16, 2021 05:17PM

Invoice	Seq	Туре	Description	Invoice Date	Total Cost	Period	GL Account
RACHEL CLAGETT 091521	•	2) Invoice	DOWN PAYMENT ASSISTANCE	09/15/2021	5,200.00	03/22	228-23-36-5391-299
Total 091521:					5,200.00		
Total RACHE	L CLAG	ETT & (73	72):		5,200.00		
Total 09/15/20	021:				5,200.00		

Description Invoice Date Total Cost **GL** Account Invoice Seq Type Period **ACCU JET SEWER AND DRAIN CLEANING (5369)** 5358 1 Invoice SLIP LINE ON EDGEWOOD 08/18/2021 10,593.00 03/22 603-23-71-5673-229 Total 5358: 10,593.00 Total ACCU JET SEWER AND DRAIN CLEANING (5369): 10,593.00 AFLAC, INC. (20) 917432 09/1 AFLAC PREMIUMS 09/13/2021 1,929.68 03/22 902-11215 1 Invoice Total 917432 09/13/21: 1,929.68 Total AFLAC, INC. (20): 1,929.68 **AG SOLUTIONS GROUP (7373)** VALVE FOR SPRAYER 09/08/2021 P47096 1 Invoice 183.40 03/22 100-22-42-5210-314 Total P47096: 183.40 Total AG SOLUTIONS GROUP (7373): 183.40 AGSOURCE (4458) PS-INV1560 INDOOR POOL WATER TESTING 1 Invoice 08/24/2021 39.00 03/22 100-22-42-5233-299 Total PS-INV156013: 39.00 Total AGSOURCE (4458): 39.00 **AMERICAN TEST CENTER (5923)** 2211930 ANNUAL LADDER TESTING 09/07/2021 100-21-22-5140-314 1 Invoice 1,465.00 03/22 Total 2211930: 1,465.00 Total AMERICAN TEST CENTER (5923): 1,465.00 ANDERSON, ALEXIS (6519) 1014680206 1 Invoice **CUSTOMER DEPOSIT REFUND** 09/13/2021 34.19 03/22 601-21011 Total 1014680206: 34.19 Total ANDERSON, ALEXIS (6519): 34.19 **ARNOLD MOTOR SUPPLY (68)** 26NV055879 1 Invoice W TWIN SHELTER 08/27/2021 86.70 03/22 100-22-42-5210-880 Total 26NV055879: 86.70 26NV056068 NO TOUCH TIRE CARE 08/31/2021 4.99 03/22 100-21-21-5110-227 1 Invoice Total 26NV056068: 4.99 26NV056130 1 Invoice VEHICLE MAINTENANCE SUPPLIES 09/01/2021 63.19 03/22 100-21-22-5140-314 Total 26NV056130: 63.19 26NV056227 1 Invoice FUEL PUMP ASSEMBLY CHEVY TK#64 09/03/2021 207.98 03/22 100-23-42-5371-314

	Invoice S	Seq Type	Description	Invoice Date	Total Cost	Period	GL Account
						———	GL Account
:	otal 26NV0562	27:			207.98		
	26NV06536	1 Invoice	PERFECT VIEW/CAR #4	09/10/2021	17.98	03/22	100-21-21-5110-227
To	otal 26NV0653	6:			17.98		
To	otal ARNOLD N	MOTOR SUP	PLY (68):		380.84		
_ACK	HILLS ENERG	SY (3466)					
08	76116930	1 Invoice	GAS UTILITY/LINE DEPT	09/08/2021	11.85	03/22	601-23-52-5586-234
08	76116930	2 Invoice	GAS UTILITY/LINE DEPT	09/08/2021	11.84	03/22	601-23-52-5588-234
09	76116930	3 Invoice	GAS UTILITY/LINE DEPT	09/08/2021	11.84	03/22	601-23-51-5566-234
To	otal 097611693	0 09/08/21:			35.53		
59	78424719	1 Invoice	GAS UTILITY/WATER PLANT SHED	09/09/2021	42.45	03/22	602-23-61-5642-234
To	otal 597842471	9 09/09/21:			42.45		
65	06969580	1 Invoice	GAS UTILITY/WATER PLANT	09/09/2021	35.55	03/22	602-23-61-5642-234
To	otal 650696958	80 09/09/21:			35.55		
Τı	otal BLACK HIL	LS ENERGY	(3466):		113.53		
TOI	0274722	1 Invoice	CONSULTING SVC - NPDES DISCHARGE PE	08/30/2021	610.00	03/22	603-23-70-5923-212
To	otal 0274722:				610.00		
	0274723	1 Invoice	ENG - WASTEWATER DESIGN-FACILITY IMP	08/30/2021	3,634.70	03/22	603-23-70-5652-860
Τ¢	otal 0274723:				3,634.70		
Τ¢	otal BOLTON 8	MENK INC.	(106):		4,244.70		
IGA	ARS (5165) 62762023	1 Invoice	ELASTOMERIC COATING & ROLLER COVER	08/23/2021	69.97	03/22	602-23-61-5642-318
To	otal 62762023:				69.97		
	62763450	1 Invoice	DEHUMIDIFIER & SUPPLIES COURTHOUSE	08/27/2021	205.36	03/22	100-22-42-5221-318
To	otal 62763450:				205.36		
	62764581	1 Invoice	SOCKET ADAPTERS	08/30/2021	7.98	03/22	601-23-52-5588-311
To	otal 62764581:				7.98		
	62764739	1 Invoice	CONDUIT CEMENT & COUPLING	08/31/2021	11.38	03/22	601-23-52-5588-318
Τı	otal 62764739:				11.38		
	62765277	1 Invoice	2 PIKSTIKS	09/01/2021	49.98	03/22	100-22-42-5210-311
	62765277	2 Invoice	CHAIN	09/01/2021		03/22	100-22-42-5210-314
	62765277	3 Invoice	DOWN SPOUT ADAPTERS	09/01/2021		03/22	100-22-42-5221-310

			<u> </u>				· · ·	
Invoice	Seq	Туре	Description	Invoice Date	Total Cost	Period	GL Account	
Total 6276527	77:				102.94			
62767321	1	Invoice	GLOVES-KNEE BOOT-HIVIS JACKET-DEWAL	09/07/2021	135.20	03/22	204-23-30-5310-312	
62767321	2	Invoice	GLOVES-KNEE BOOT-HIVIS JACKET-DEWAL	09/07/2021	41.15	03/22	602-23-62-5662-312	
62767321	3	Invoice	GLOVES-KNEE BOOT-HIVIS JACKET-DEWAL	09/07/2021	19.59	03/22	603-23-71-5662-312	
62767321	4	Invoice	BLEACH & POLY SHEETING	09/07/2021	39.53	03/22	204-23-30-5310-318	
Total 6276732	21:				235.47			
62767666	1	Invoice	NOZZLE FOR SLAKER HOSE	09/08/2021	15.99	03/22	602-23-61-5642-318	
Total 6276766	86:				15.99			
62768032	1	Invoice	LINE HEAD & TRIMMER LINE	09/09/2021	45.98	03/22	100-23-42-5371-314	
62768032		Invoice	DOWN SPOUT ADAPTERS	09/09/2021		03/22	100-22-42-5221-310	
Total 6276803	32:				90.39			
62768051	1	Invoice	SCREWS/LED BULBS	09/09/2021	6.37	03/22	100-24-16-5420-317	
62768051	2	Invoice	SCREWS/LED BULBS	09/09/2021	23.36	03/22	601-24-16-5921-317	
62768051	3	Invoice	SCREWS/LED BULBS	09/09/2021	6.37	03/22	602-24-16-5921-317	
62768051	4	Invoice	SCREWS/LED BULBS	09/09/2021	6.37	03/22	603-24-16-5921-317	
Total 6276805	51:				42.47			
62768066	1	Invoice	RETURN LED BULBS	09/09/2021	4.80-	03/22	100-24-16-5420-317	
62768066	2	Invoice	RETURN LED BULBS	09/09/2021	17.58-	03/22	601-24-16-5921-317	
62768066	3	Invoice	RETURN LED BULBS	09/09/2021	4.80-	03/22	602-24-16-5921-317	
62768066	4	Invoice	RETURN LED BULBS	09/09/2021	4.80-	03/22	603-24-16-5921-317	
Total 6276806	66:				31.98-	•		
62769495	1	Invoice	SELF TAPPING SCREWS	09/13/2021	1.57	03/22	100-24-16-5420-317	
62769495	2	Invoice	SELF TAPPING SCREWS	09/13/2021	5.78	03/22	601-24-16-5921-317	
62769495	3	Invoice	SELF TAPPING SCREWS	09/13/2021	1.57	03/22	602-24-16-5921-317	
62769495	4	Invoice	SELF TAPPING SCREWS	09/13/2021	1.57	03/22	603-24-16-5921-317	
Total 6276949	95:				10.49			
Total BOMGA	ARS (5165):			760.46			
OKLYN CONS	TRUC	ΓΙΟΝ (5293)						
8/12/2021	1	Invoice	WELD FUEL TANK OFF ST TK#26	08/12/2021	250.00	03/22	204-23-30-5310-227	
Total 8/12/202	21:				250.00			
Total BROOK	LYN C	ONSTRUC [*]	TION (5293):		250.00			
VN SUPPLY C 113505		ANY, INC. (1 Invoice	122) HYDRANT UPDATE MATERIALS	08/26/2021	3,867.00	03/22	602-23-62-5662-318	
Total 113505:					3,867.00			
112500	1	Invoice	12" HYDRANT EXT	08/26/2024		03/22	602 23 62 5662 249	
113508 113508		Invoice Invoice	MANHOLE RISERS & HYMAX COUPLING	08/26/2021 08/26/2021	1,020.00	03/22 03/22	602-23-62-5662-318 603-23-71-5662-318	
	_				.,	=	, , , , , , , , , , , , , , , , , ,	

Invoice	Seq	Туре	Description	Invoice Date	Total Cost	Period	GL Account
Total 113508:					1,595.00		
T-t-I DDOMAI	CLIDE	N V COMPA	NIV INC. (400)				
Total BROWN	SUPF	LY COMPA	NY, INC. (122):		5,462.00		
TAL SANITARY		, ,					
C333165A	1	Invoice	PARKS & CEMETERY SUPPLIES	08/25/2021		03/22	100-22-42-5210-318
C333165A	2	Invoice	PARKS & CEMETERY SUPPLIES	08/25/2021	31.53	03/22	100-23-42-5371-318
Total C333165	A:				61.53		
C333165B	1	Invoice	W-TWIN 1=SANITARY NAPKIN RECEPTACLE	08/31/2021	49.49	03/22	100-22-42-5210-880
Total C333165	B:				49.49		
C333165C	1	Invoice	W-TWIN BAL OF SANITARY NAPKIN RECEPT	09/09/2021	80.96	03/22	100-22-42-5210-880
Total C333165	C:				80.96		
C333403	1	Invoice	W TWIN SHELTER - DISP INTUITION SENSO	08/31/2021	79.17	03/22	100-22-42-5210-880
Total C333403	:				79.17		
C333707	1	Invoice	FH CLEANING SUPPLIES	08/25/2021	204.26	03/22	100-22-42-5233-318
Total C333707	':				204.26		
C334075	1	Invoice	PAPER TOWELS & MOP HEAD	08/31/2021	123.02	03/22	204-23-30-5310-318
Total C334075	:				123.02		
C334226	1	Invoice	COPY PAPER	09/09/2021	7.65	03/22	100-21-22-5140-316
C334226	2	Invoice	COPY PAPER	09/09/2021	7.65	03/22	204-23-30-5310-316
C334226	3	Invoice	COPY PAPER	09/09/2021	7.65	03/22	603-23-70-5921-316
C334226	4	Invoice	COPY PAPER	09/09/2021	7.65	03/22	100-23-42-5371-316
C334226	5	Invoice	COPY PAPER	09/09/2021	7.65	03/22	602-23-61-5921-316
C334226	6	Invoice	COPY PAPER	09/09/2021	7.65	03/22	100-21-18-5190-316
C334226	7	Invoice	COPY PAPER	09/09/2021	7.65	03/22	100-23-43-5361-316
C334226	8	Invoice	COPY PAPER	09/09/2021	7.65	03/22	601-24-16-5921-316
C334226		Invoice	COPY PAPER	09/09/2021		03/22	100-22-42-5233-316
C334226		Invoice	COPY PAPER	09/09/2021		03/22	601-23-52-5921-316
C334226		Invoice	COPY PAPER	09/09/2021		03/22	100-21-21-5110-316
C334226		Invoice	COPY PAPER	09/09/2021		03/22	100-24-18-5470-316
C334226		Invoice	COPY PAPER	09/09/2021		03/22	100-24-12-5430-316
C334226		Invoice	COPY PAPER	09/09/2021		03/22	602-23-81-5921-316
		Invoice	COPY PAPER				
C334226				09/09/2021		03/22	603-23-81-5921-316
C334226		Invoice	COPY PAPER	09/09/2021		03/22	601-23-81-5921-316
C334226		Invoice	COPY PAPER	09/09/2021		03/22	100-24-14-5435-316
C334226		Invoice	COPY PAPER	09/09/2021		03/22	602-23-80-5921-316
C334226		Invoice	COPY PAPER	09/09/2021		03/22	603-23-80-5921-316
C334226	20	Invoice	COPY PAPER	09/09/2021	23.15	03/22	601-23-80-5921-316
C334226	21	Invoice	COPY PAPER	09/09/2021	2.26	03/22	100-24-30-5380-316
C334226	22	Invoice	COPY PAPER	09/09/2021	2.26	03/22	601-24-30-5380-316
C334226	23	Invoice	COPY PAPER	09/09/2021	2.26	03/22	602-24-30-5380-316
C334226	24	Invoice	COPY PAPER	09/09/2021	2.26	03/22	603-24-30-5380-316
Total C334226							

Invoice	Seq	Туре	Description	Invoice Date	Total Cost	Period	GL Account
Total CAPITAL	SANI	TARY SUF	PPLY (6096):		789.58		
HELIN BRAND	ON /2	407)					
UELIN, BRAND 090321	-	Invoice	METER DEPOSIT REFUND	09/03/2021	250.00	03/22	601-21011
Total 090321:					250.00		
Total CAQUEL	.IN, BF	RANDON (3407):		250.00		
D SERVICES (1	40)						
0000 09/01/2	•	Invoice	FUELCLOUD SUBSCRIPTION	09/01/2021	.05	03/22	100-24-30-5380-315
0000 09/01/2		Invoice	FUELCLOUD SUBSCRIPTION	09/01/2021		03/22	601-24-30-5380-315
0000 09/01/2		Invoice	FUELCLOUD SUBSCRIPTION	09/01/2021		03/22	602-24-30-5380-315
0000 09/01/2		Invoice	FUELCLOUD SUBSCRIPTION	09/01/2021		03/22	603-24-30-5380-315
0000 09/01/2		Invoice	FUELCLOUD SUBSCRIPTION	09/01/2021		03/22	100-21-18-5190-315
0000 09/01/2		Invoice	FUELCLOUD SUBSCRIPTION	09/01/2021	2.59		100-21-22-5140-315
0000 09/01/2		Invoice	FUELCLOUD SUBSCRIPTION	09/01/2021		03/22	100-24-14-5435-315
0000 09/01/2		Invoice	FUELCLOUD SUBSCRIPTION FUELCLOUD SUBSCRIPTION			03/22	601-23-52-5935-315
			FUELCLOUD SUBSCRIPTION FUELCLOUD SUBSCRIPTION	09/01/2021		03/22	
0000 09/01/2		Invoice		09/01/2021			601-23-80-5935-315
0000 09/01/2		Invoice	FUELCLOUD SUBSCRIPTION	09/01/2021		03/22	602-23-80-5935-315
0000 09/01/2		Invoice	FUELCLOUD SUBSCRIPTION	09/01/2021		03/22	100-21-21-5110-315
0000 09/01/2		Invoice	FUELCLOUD SUBSCRIPTION	09/01/2021		03/22	100-22-42-5210-315
0000 09/01/2		Invoice	FUELCLOUD SUBSCRIPTION	09/01/2021		03/22	100-23-42-5371-315
0000 09/01/2		Invoice	FUELCLOUD SUBSCRIPTION	09/01/2021		03/22	100-22-42-5233-315
0000 09/01/2		Invoice	FUELCLOUD SUBSCRIPTION	09/01/2021	18.09		204-23-30-5310-315
0000 09/01/2		Invoice	FUELCLOUD SUBSCRIPTION	09/01/2021	2.11	03/22	603-23-70-5935-315
0000 09/01/2	17	Invoice	FUELCLOUD SUBSCRIPTION	09/01/2021		03/22	602-23-61-5935-315
0000 09/01/2	18	Invoice	BUSINESS CARDS/SIMPSON	09/01/2021		03/22	100-21-18-5190-318
0000 09/01/2	19	Invoice	COVID-19 ANTIGEN SELF TEST	09/01/2021	33.59	03/22	100-24-36-5480-319
0000 09/01/2	20	Invoice	COVID-19 ANTIGEN SELF TEST	09/01/2021	23.99		601-23-36-5480-319
0000 09/01/2	21	Invoice	COVID-19 ANTIGEN SELF TEST	09/01/2021	19.19	03/22	602-23-36-5480-319
0000 09/01/2	22	Invoice	COVID-19 ANTIGEN SELF TEST	09/01/2021	19.19	03/22	603-23-36-5480-319
0000 09/01/2	23	Invoice	FACTORY LIGHTS FOR PUMP ROOM	09/01/2021	291.80	03/22	602-23-61-5651-310
Total 0000 09/	01/21:				494.16		
0001 09/01/2	1	Invoice	HALLOWEEN BAGS	09/01/2021	618.82	03/22	100-21-21-5110-318
0001 09/01/2	2	Invoice	MISC OFFICER SUPPLIES	09/01/2021	246.06	03/22	100-21-21-5110-318
0001 09/01/2	3	Invoice	DISPATCHER TRAINING	09/01/2021	320.45	03/22	100-21-21-5180-231
Total 0001 09/	01/21:				1,185.33		
0002 09/01/2	1	Invoice	MOLD TESTING	09/01/2021	819.51	03/22	100-22-42-5221-880
0002 09/01/2		Invoice	VACUUM BATTERY	09/01/2021		03/22	100-22-42-5233-318
Total 0002 09/	01/21:				856.95		
0000 00/04/5			OFOURITY OOL OFFTISIOATS	00/04/000		00/00	100 04 40 5400 045
0003 09/01/2		Invoice	SECURITY SSL CERTIFICATE	09/01/2021		03/22	100-24-16-5420-215
0003 09/01/2		Invoice	SECURITY SSL CERTIFICATE	09/01/2021	136.95		601-24-16-5930-215
0003 09/01/2		Invoice	SECURITY SSL CERTIFICATE	09/01/2021		03/22	602-24-16-5930-215
0003 09/01/2	4	Invoice	SECURITY SSL CERTIFICATE	09/01/2021	37.35	03/22	603-24-16-5930-215
Total 0003 09/	01/21:				249.00		
0004 09/01/2	1	Invoice	MEDICAL SUPPLIES	09/01/2021	7.67	03/22	100-24-14-5435-319
0004 09/01/2		Invoice	MEDICAL SUPPLIES	09/01/2021		03/22	601-23-80-5905-319
0004 09/01/2		Invoice	MEDICAL SUPPLIES	09/01/2021		03/22	602-23-80-5905-319
0004 09/01/2		Invoice	MEDICAL SUPPLIES	09/01/2021		03/22	603-23-80-5905-319
	•				2.10		

Invoice							
	Seq	Туре	Description	Invoice Date	Total Cost	Period	GL Account
0004 09/01/2	5	Invoice	CONFERENCING SYSTEM/COUNCIL MEETIN	09/01/2021	850.15	03/22	100-22-12-5370-318
0004 09/01/2	6	Invoice	IACMA DUES/ORTIZ-HERNANDEZ	09/01/2021	30.00	03/22	100-24-12-5430-215
0004 09/01/2	7	Invoice	IACMA DUES/ORTIZ-HERNANDEZ	09/01/2021	82.50	03/22	601-23-81-5930-215
0004 09/01/2		Invoice	IACMA DUES/ORTIZ-HERNANDEZ	09/01/2021	18.75	03/22	602-23-81-5930-215
0004 09/01/2	9	Invoice	IACMA DUES/ORTIZ-HERNANDEZ	09/01/2021	18.75	03/22	603-23-81-5930-215
0004 09/01/2		Invoice	ZOOM LICENSE-CITY MGR	09/01/2021		03/22	100-24-12-5430-215
0004 09/01/2	11		ZOOM LICENSE-CITY MGR	09/01/2021		03/22	601-23-81-5930-215
		Invoice					
0004 09/01/2		Invoice	ZOOM LICENSE-CITY MGR	09/01/2021	12.08	03/22	602-23-81-5930-215
0004 09/01/2		Invoice	ZOOM LICENSE-CITY MGR	09/01/2021	12.08	03/22	603-23-81-5930-215
0004 09/01/2	14	Invoice	CREDIT-LEAGUE CONF REG	09/01/2021		03/22	100-24-14-5436-232
0004 09/01/2	15	Invoice	CREDIT-LEAGUE CONF REG	09/01/2021		03/22	601-23-80-5926-232
0004 09/01/2	16	Invoice	CREDIT-LEAGUE CONF REG	09/01/2021	23.00-	03/22	602-23-80-5926-232
0004 09/01/2	17	Invoice	CREDIT-LEAGUE CONF REG	09/01/2021	6.90-	03/22	603-23-80-5926-232
0004 09/01/2	18	Invoice	FLAGS	09/01/2021	44.10	03/22	100-24-36-5480-318
0004 09/01/2	19	Invoice	FLAGS	09/01/2021	31.50	03/22	601-23-36-5480-318
0004 09/01/2	20	Invoice	FLAGS	09/01/2021	25.20	03/22	602-23-36-5480-318
0004 09/01/2	21	Invoice	FLAGS	09/01/2021	25.20	03/22	603-23-36-5480-318
0004 09/01/2		Invoice	TRAINING/CHELESVIG	09/01/2021	60.67		100-24-12-5430-231
0004 09/01/2		Invoice	TRAINING/CHELESVIG	09/01/2021	166.83	03/22	601-23-81-5926-231
0004 09/01/2		Invoice	TRAINING/CHELESVIG	09/01/2021		03/22	602-23-81-5926-231
					37.92		603-23-81-5926-231
0004 09/01/2		Invoice	TRAINING/CHELESVIG	09/01/2021			
0004 09/01/2		Invoice	ICMA DIGITAL MTG REG	09/01/2021	129.80	03/22	100-24-12-5430-232
0004 09/01/2	27	Invoice	ICMA DIGITAL MTG REG	09/01/2021	356.95	03/22	601-23-81-5926-232
0004 09/01/2	28	Invoice	ICMA DIGITAL MTG REG	09/01/2021	81.13	03/22	602-23-81-5926-232
0004 09/01/2	29	Invoice	ICMA DIGITAL MTG REG	09/01/2021	81.12	03/22	603-23-81-5926-232
Total 0004 09/	01/21				2,145.33		
10101 000 1 007	0 1/2 1.			,			
0005 09/01/2		Invoice	POSTAGE EXPENSE	09/01/2021	15.50	03/22	100-24-18-5470-221
0005 09/01/2	1	Invoice	POSTAGE EXPENSE	09/01/2021		03/22	100-24-18-5470-221
0005 09/01/2	1	Invoice	POSTAGE EXPENSE	09/01/2021	15.50 15.50	03/22	100-24-18-5470-221
	1 '01/21:	Invoice	POSTAGE EXPENSE TONER	09/01/2021		03/22	100-24-18-5470-221 100-21-22-5140-316
0005 09/01/2 Total 0005 09/ 0221 09/01/2	1 01/21: 1	Invoice			15.50		
0005 09/01/2 Total 0005 09/	1 01/21: 1 2	Invoice	TONER	09/01/2021	15.50 269.23	03/22	100-21-22-5140-316
0005 09/01/2 Total 0005 09/ 0221 09/01/2 0221 09/01/2	1 701/21: 1 2 3	Invoice Invoice Invoice	TONER HAZMAT BOOMS	09/01/2021 09/01/2021	15.50 269.23 166.90	03/22 03/22	100-21-22-5140-316 100-21-22-5140-318
Total 0005 09/01/2 Total 0005 09/ 0221 09/01/2 0221 09/01/2 0221 09/01/2 Total 0221 09/	1 01/21: 1 2 3	Invoice Invoice Invoice Invoice	TONER HAZMAT BOOMS UNIFORM SHIRTS	09/01/2021 09/01/2021 09/01/2021	15.50 269.23 166.90 234.51 670.64	03/22 03/22 03/22	100-21-22-5140-316 100-21-22-5140-318 100-21-22-5140-312
Total 0005 09/01/2 Total 0005 09/ 0221 09/01/2 0221 09/01/2 0221 09/01/2 Total 0221 09/	1 701/21: 1 2 3 701/21:	Invoice Invoice Invoice Invoice	TONER HAZMAT BOOMS UNIFORM SHIRTS HI-VIS SHIRTS	09/01/2021 09/01/2021 09/01/2021	15.50 269.23 166.90 234.51 670.64	03/22 03/22 03/22	100-21-22-5140-316 100-21-22-5140-318 100-21-22-5140-312 204-23-30-5310-312
Total 0005 09/01/2 Total 0005 09/ 0221 09/01/2 0221 09/01/2 Total 0221 09/ 0239 09/01/2 0239 09/01/2	1 201/21: 1 2 3 201/21: 1 2	Invoice Invoice Invoice Invoice Invoice Invoice	TONER HAZMAT BOOMS UNIFORM SHIRTS HI-VIS SHIRTS HI-VIS SHIRTS	09/01/2021 09/01/2021 09/01/2021 09/01/2021 09/01/2021	15.50 269.23 166.90 234.51 670.64 435.58 132.57	03/22 03/22 03/22 03/22 03/22	100-21-22-5140-316 100-21-22-5140-318 100-21-22-5140-312 204-23-30-5310-312 602-23-62-5662-312
Total 0005 09/01/2 Total 0005 09/ 0221 09/01/2 0221 09/01/2 Total 0221 09/ 0239 09/01/2 0239 09/01/2 0239 09/01/2	1 2 3 201/21: 1 2 3 201/21: 1 2 3	Invoice Invoice Invoice Invoice Invoice Invoice Invoice	TONER HAZMAT BOOMS UNIFORM SHIRTS HI-VIS SHIRTS HI-VIS SHIRTS HI-VIS SHIRTS	09/01/2021 09/01/2021 09/01/2021 09/01/2021 09/01/2021 09/01/2021	15.50 269.23 166.90 234.51 670.64 435.58 132.57 63.13	03/22 03/22 03/22 03/22 03/22 03/22	100-21-22-5140-316 100-21-22-5140-318 100-21-22-5140-312 204-23-30-5310-312 602-23-62-5662-312 603-23-71-5662-312
Total 0005 09/01/2 Total 0005 09/01/2 0221 09/01/2 0221 09/01/2 Total 0221 09/ 0239 09/01/2 0239 09/01/2 0239 09/01/2 0239 09/01/2	1 2 3 01/21: 1 2 3 01/21: 1 2 3 4	Invoice Invoice Invoice Invoice Invoice Invoice Invoice Invoice Invoice	TONER HAZMAT BOOMS UNIFORM SHIRTS HI-VIS SHIRTS HI-VIS SHIRTS HI-VIS SHIRTS SLOPED SHOP DESK/MECHANIC	09/01/2021 09/01/2021 09/01/2021 09/01/2021 09/01/2021 09/01/2021 09/01/2021	15.50 269.23 166.90 234.51 670.64 435.58 132.57 63.13 384.32	03/22 03/22 03/22 03/22 03/22 03/22 03/22	100-21-22-5140-316 100-21-22-5140-318 100-21-22-5140-312 204-23-30-5310-312 602-23-62-5662-312 603-23-71-5662-312 204-23-30-5310-316
Total 0005 09/01/2 Total 0005 09/ 0221 09/01/2 0221 09/01/2 Total 0221 09/ 0239 09/01/2 0239 09/01/2 0239 09/01/2 0239 09/01/2 0239 09/01/2 0239 09/01/2	1 1 2 3 3 4 5 5	Invoice	TONER HAZMAT BOOMS UNIFORM SHIRTS HI-VIS SHIRTS HI-VIS SHIRTS HI-VIS SHIRTS SLOPED SHOP DESK/MECHANIC ROCKER SWITCH	09/01/2021 09/01/2021 09/01/2021 09/01/2021 09/01/2021 09/01/2021 09/01/2021	15.50 269.23 166.90 234.51 670.64 435.58 132.57 63.13 384.32 13.40	03/22 03/22 03/22 03/22 03/22 03/22 03/22 03/22	100-21-22-5140-316 100-21-22-5140-318 100-21-22-5140-312 204-23-30-5310-312 602-23-62-5662-312 603-23-71-5662-312 204-23-30-5310-316 204-23-30-5310-318
Total 0005 09/01/2 Total 0005 09/01/2 0221 09/01/2 0221 09/01/2 Total 0221 09/ 0239 09/01/2 0239 09/01/2 0239 09/01/2 0239 09/01/2 0239 09/01/2 0239 09/01/2 0239 09/01/2	1 1 2 3 3 101/21: 1 2 3 4 5 6	Invoice	TONER HAZMAT BOOMS UNIFORM SHIRTS HI-VIS SHIRTS HI-VIS SHIRTS HI-VIS SHIRTS SLOPED SHOP DESK/MECHANIC ROCKER SWITCH ROCKER SWITCH	09/01/2021 09/01/2021 09/01/2021 09/01/2021 09/01/2021 09/01/2021 09/01/2021 09/01/2021	15.50 269.23 166.90 234.51 670.64 435.58 132.57 63.13 384.32 13.40 4.08	03/22 03/22 03/22 03/22 03/22 03/22 03/22 03/22 03/22	100-21-22-5140-316 100-21-22-5140-318 100-21-22-5140-312 204-23-30-5310-312 602-23-62-5662-312 603-23-71-5662-312 204-23-30-5310-318 204-23-30-5310-318 602-23-62-5662-318
Total 0005 09/01/2 Total 0005 09/01/2 0221 09/01/2 0221 09/01/2 Total 0221 09/ 0239 09/01/2 0239 09/01/2 0239 09/01/2 0239 09/01/2 0239 09/01/2 0239 09/01/2 0239 09/01/2 0239 09/01/2	1 1 2 3 3 4 5 6 7	Invoice	TONER HAZMAT BOOMS UNIFORM SHIRTS HI-VIS SHIRTS HI-VIS SHIRTS HI-VIS SHIRTS SLOPED SHOP DESK/MECHANIC ROCKER SWITCH ROCKER SWITCH ROCKER SWITCH	09/01/2021 09/01/2021 09/01/2021 09/01/2021 09/01/2021 09/01/2021 09/01/2021 09/01/2021 09/01/2021	15.50 269.23 166.90 234.51 670.64 435.58 132.57 63.13 384.32 13.40 4.08 1.93	03/22 03/22 03/22 03/22 03/22 03/22 03/22 03/22 03/22 03/22	100-21-22-5140-316 100-21-22-5140-318 100-21-22-5140-312 204-23-30-5310-312 602-23-62-5662-312 603-23-71-5662-312 204-23-30-5310-318 602-23-62-5662-318 603-23-71-5662-318
Total 0005 09/01/2 Total 0005 09/01/2 0221 09/01/2 0221 09/01/2 Total 0221 09/ 0239 09/01/2 0239 09/01/2 0239 09/01/2 0239 09/01/2 0239 09/01/2 0239 09/01/2 0239 09/01/2 0239 09/01/2	1 1 2 3 3 4 5 6 7	Invoice	TONER HAZMAT BOOMS UNIFORM SHIRTS HI-VIS SHIRTS HI-VIS SHIRTS HI-VIS SHIRTS SLOPED SHOP DESK/MECHANIC ROCKER SWITCH ROCKER SWITCH	09/01/2021 09/01/2021 09/01/2021 09/01/2021 09/01/2021 09/01/2021 09/01/2021 09/01/2021	15.50 269.23 166.90 234.51 670.64 435.58 132.57 63.13 384.32 13.40 4.08 1.93	03/22 03/22 03/22 03/22 03/22 03/22 03/22 03/22 03/22	100-21-22-5140-316 100-21-22-5140-318 100-21-22-5140-312 204-23-30-5310-312 602-23-62-5662-312 603-23-71-5662-312 204-23-30-5310-318 204-23-30-5310-318 602-23-62-5662-318
Total 0005 09/01/2 Total 0005 09/01/2 0221 09/01/2 0221 09/01/2 Total 0221 09/ 0239 09/01/2 0239 09/01/2 0239 09/01/2 0239 09/01/2 0239 09/01/2 0239 09/01/2 0239 09/01/2 0239 09/01/2 0239 09/01/2 0239 09/01/2	1 01/21: 1 2 3 3 01/21: 1 2 3 4 4 5 6 6 7 8	Invoice	TONER HAZMAT BOOMS UNIFORM SHIRTS HI-VIS SHIRTS HI-VIS SHIRTS HI-VIS SHIRTS SLOPED SHOP DESK/MECHANIC ROCKER SWITCH ROCKER SWITCH ROCKER SWITCH	09/01/2021 09/01/2021 09/01/2021 09/01/2021 09/01/2021 09/01/2021 09/01/2021 09/01/2021 09/01/2021	15.50 269.23 166.90 234.51 670.64 435.58 132.57 63.13 384.32 13.40 4.08 1.93 24.86	03/22 03/22 03/22 03/22 03/22 03/22 03/22 03/22 03/22 03/22	100-21-22-5140-316 100-21-22-5140-318 100-21-22-5140-312 204-23-30-5310-312 602-23-62-5662-312 603-23-71-5662-312 204-23-30-5310-318 602-23-62-5662-318 603-23-71-5662-318
Total 0005 09/01/2 Total 0005 09/01/2 0221 09/01/2 0221 09/01/2 0221 09/01/2 0239 09/01/2 0239 09/01/2 0239 09/01/2 0239 09/01/2 0239 09/01/2 0239 09/01/2 0239 09/01/2 0239 09/01/2 0239 09/01/2 0239 09/01/2	1 1 2 3 3 001/21: 1 2 3 4 5 6 6 7 8 9 9	Invoice	TONER HAZMAT BOOMS UNIFORM SHIRTS HI-VIS SHIRTS HI-VIS SHIRTS HI-VIS SHIRTS SLOPED SHOP DESK/MECHANIC ROCKER SWITCH ROCKER SWITCH ROCKER SWITCH FUEL	09/01/2021 09/01/2021 09/01/2021 09/01/2021 09/01/2021 09/01/2021 09/01/2021 09/01/2021 09/01/2021 09/01/2021	15.50 269.23 166.90 234.51 670.64 435.58 132.57 63.13 384.32 13.40 4.08 1.93 24.86 21.17	03/22 03/22 03/22 03/22 03/22 03/22 03/22 03/22 03/22 03/22 03/22	100-21-22-5140-316 100-21-22-5140-318 100-21-22-5140-312 204-23-30-5310-312 602-23-62-5662-312 204-23-30-5310-316 204-23-30-5310-318 602-23-62-5662-318 603-23-71-5662-318 204-23-30-5310-232
Total 0005 09/01/2 Total 0005 09/01/2 0221 09/01/2 0221 09/01/2 0221 09/01/2 0239 09/01/2 0239 09/01/2 0239 09/01/2 0239 09/01/2 0239 09/01/2 0239 09/01/2 0239 09/01/2 0239 09/01/2 0239 09/01/2 0239 09/01/2	1 1 2 3 3 001/21: 1 2 3 4 5 6 6 7 8 8 9 10	Invoice	TONER HAZMAT BOOMS UNIFORM SHIRTS HI-VIS SHIRTS HI-VIS SHIRTS HI-VIS SHIRTS SLOPED SHOP DESK/MECHANIC ROCKER SWITCH ROCKER SWITCH ROCKER SWITCH FUEL MEALS	09/01/2021 09/01/2021 09/01/2021 09/01/2021 09/01/2021 09/01/2021 09/01/2021 09/01/2021 09/01/2021 09/01/2021 09/01/2021	15.50 269.23 166.90 234.51 670.64 435.58 132.57 63.13 384.32 13.40 4.08 1.93 24.86 21.17 6.44	03/22 03/22 03/22 03/22 03/22 03/22 03/22 03/22 03/22 03/22 03/22 03/22	100-21-22-5140-316 100-21-22-5140-318 100-21-22-5140-312 204-23-30-5310-312 602-23-62-5662-312 204-23-30-5310-316 204-23-30-5310-318 602-23-62-5662-318 603-23-71-5662-318 204-23-30-5310-232 204-23-30-5310-232
Total 0005 09/01/2 Total 0005 09/01/2 0221 09/01/2 0221 09/01/2 0221 09/01/2 0239 09/01/2 0239 09/01/2 0239 09/01/2 0239 09/01/2 0239 09/01/2 0239 09/01/2 0239 09/01/2 0239 09/01/2 0239 09/01/2 0239 09/01/2 0239 09/01/2 0239 09/01/2 0239 09/01/2 0239 09/01/2	1 2 3 001/21: 1 2 3 4 5 6 7 8 8 9 10 11	Invoice	TONER HAZMAT BOOMS UNIFORM SHIRTS HI-VIS SHIRTS HI-VIS SHIRTS HI-VIS SHIRTS SLOPED SHOP DESK/MECHANIC ROCKER SWITCH ROCKER SWITCH ROCKER SWITCH FUEL MEALS MEALS MEALS	09/01/2021 09/01/2021 09/01/2021 09/01/2021 09/01/2021 09/01/2021 09/01/2021 09/01/2021 09/01/2021 09/01/2021 09/01/2021 09/01/2021 09/01/2021	15.50 269.23 166.90 234.51 670.64 435.58 132.57 63.13 384.32 13.40 4.08 1.93 24.86 21.17 6.44 3.07	03/22 03/22 03/22 03/22 03/22 03/22 03/22 03/22 03/22 03/22 03/22 03/22 03/22	100-21-22-5140-316 100-21-22-5140-318 100-21-22-5140-312 204-23-30-5310-312 602-23-62-5662-312 204-23-30-5310-316 204-23-30-5310-318 602-23-62-5662-318 204-23-30-5310-232 204-23-30-5310-232 204-23-30-5310-232 602-23-62-5926-232 603-23-71-5926-232
Total 0005 09/01/2 Total 0005 09/01/2 0221 09/01/2 0221 09/01/2 0221 09/01/2 0239 09/01/2 0239 09/01/2 0239 09/01/2 0239 09/01/2 0239 09/01/2 0239 09/01/2 0239 09/01/2 0239 09/01/2 0239 09/01/2 0239 09/01/2 0239 09/01/2 0239 09/01/2 0239 09/01/2 0239 09/01/2	1 1 2 3 3 001/21: 1 2 3 4 5 6 6 7 8 8 9 10 11 12	Invoice	TONER HAZMAT BOOMS UNIFORM SHIRTS HI-VIS SHIRTS HI-VIS SHIRTS HI-VIS SHIRTS SLOPED SHOP DESK/MECHANIC ROCKER SWITCH ROCKER SWITCH ROCKER SWITCH FUEL MEALS MEALS MEALS FUEL	09/01/2021 09/01/2021 09/01/2021 09/01/2021 09/01/2021 09/01/2021 09/01/2021 09/01/2021 09/01/2021 09/01/2021 09/01/2021 09/01/2021 09/01/2021 09/01/2021	15.50 269.23 166.90 234.51 670.64 435.58 132.57 63.13 384.32 13.40 4.08 1.93 24.86 21.17 6.44 3.07 7.57	03/22 03/22 03/22 03/22 03/22 03/22 03/22 03/22 03/22 03/22 03/22 03/22 03/22 03/22	100-21-22-5140-316 100-21-22-5140-318 100-21-22-5140-312 204-23-30-5310-312 602-23-62-5662-312 204-23-30-5310-316 204-23-30-5310-318 602-23-62-5662-318 204-23-30-5310-232 204-23-30-5310-232 204-23-30-5310-232 602-23-62-5926-232 603-23-71-5926-232 602-23-62-5926-232
Total 0005 09/01/2 Total 0005 09/01/2 0221 09/01/2 0221 09/01/2 0221 09/01/2 0239 09/01/2 0239 09/01/2 0239 09/01/2 0239 09/01/2 0239 09/01/2 0239 09/01/2 0239 09/01/2 0239 09/01/2 0239 09/01/2 0239 09/01/2 0239 09/01/2 0239 09/01/2 0239 09/01/2 0239 09/01/2	1 1 2 3 3 001/21: 1 2 3 4 5 6 6 7 8 8 9 10 11 12 13	Invoice	TONER HAZMAT BOOMS UNIFORM SHIRTS HI-VIS SHIRTS HI-VIS SHIRTS HI-VIS SHIRTS SLOPED SHOP DESK/MECHANIC ROCKER SWITCH ROCKER SWITCH ROCKER SWITCH FUEL MEALS MEALS MEALS FUEL FUEL	09/01/2021 09/01/2021 09/01/2021 09/01/2021 09/01/2021 09/01/2021 09/01/2021 09/01/2021 09/01/2021 09/01/2021 09/01/2021 09/01/2021 09/01/2021 09/01/2021 09/01/2021	15.50 269.23 166.90 234.51 670.64 435.58 132.57 63.13 384.32 13.40 4.08 1.93 24.86 21.17 6.44 3.07 7.57 3.60	03/22 03/22 03/22 03/22 03/22 03/22 03/22 03/22 03/22 03/22 03/22 03/22 03/22 03/22 03/22 03/22	100-21-22-5140-316 100-21-22-5140-318 100-21-22-5140-312 204-23-30-5310-312 602-23-62-5662-312 603-23-71-5662-318 204-23-30-5310-318 602-23-62-5662-318 204-23-30-5310-232 204-23-30-5310-232 602-23-62-5926-232 603-23-71-5926-232 603-23-71-5926-232 603-23-71-5926-232
Total 0005 09/01/2 Total 0005 09/01/2 0221 09/01/2 0221 09/01/2 0221 09/01/2 0239 09/01/2 0239 09/01/2 0239 09/01/2 0239 09/01/2 0239 09/01/2 0239 09/01/2 0239 09/01/2 0239 09/01/2 0239 09/01/2 0239 09/01/2 0239 09/01/2 0239 09/01/2 0239 09/01/2 0239 09/01/2 0239 09/01/2 0239 09/01/2	1 1 2 3 3 001/21: 1 2 3 4 5 6 6 7 8 9 10 11 12 13 14	Invoice	TONER HAZMAT BOOMS UNIFORM SHIRTS HI-VIS SHIRTS HI-VIS SHIRTS HI-VIS SHIRTS SLOPED SHOP DESK/MECHANIC ROCKER SWITCH ROCKER SWITCH ROCKER SWITCH FUEL MEALS MEALS MEALS FUEL FUEL MEALS	09/01/2021 09/01/2021 09/01/2021 09/01/2021 09/01/2021 09/01/2021 09/01/2021 09/01/2021 09/01/2021 09/01/2021 09/01/2021 09/01/2021 09/01/2021 09/01/2021 09/01/2021 09/01/2021	15.50 269.23 166.90 234.51 670.64 435.58 132.57 63.13 384.32 13.40 4.08 1.93 24.86 21.17 6.44 3.07 7.57 3.60 33.37	03/22 03/22 03/22 03/22 03/22 03/22 03/22 03/22 03/22 03/22 03/22 03/22 03/22 03/22 03/22 03/22	100-21-22-5140-316 100-21-22-5140-318 100-21-22-5140-312 204-23-30-5310-312 602-23-62-5662-312 603-23-71-5662-312 204-23-30-5310-318 602-23-62-5662-318 204-23-30-5310-232 204-23-30-5310-232 602-23-62-5926-232 603-23-71-5926-232 602-23-62-5926-232 603-23-71-5926-232 603-23-71-5926-232 204-23-30-5310-232
Total 0005 09/01/2 Total 0005 09/01/2 0221 09/01/2 0221 09/01/2 0221 09/01/2 0239 09/01/2 0239 09/01/2 0239 09/01/2 0239 09/01/2 0239 09/01/2 0239 09/01/2 0239 09/01/2 0239 09/01/2 0239 09/01/2 0239 09/01/2 0239 09/01/2 0239 09/01/2 0239 09/01/2 0239 09/01/2 0239 09/01/2 0239 09/01/2 0239 09/01/2 0239 09/01/2	1 1 2 3 3 4 5 6 7 8 9 10 11 12 13 14 15	Invoice	TONER HAZMAT BOOMS UNIFORM SHIRTS HI-VIS SHIRTS HI-VIS SHIRTS HI-VIS SHIRTS SLOPED SHOP DESK/MECHANIC ROCKER SWITCH ROCKER SWITCH ROCKER SWITCH FUEL MEALS MEALS FUEL FUEL MEALS MEALS MEALS MEALS	09/01/2021 09/01/2021 09/01/2021 09/01/2021 09/01/2021 09/01/2021 09/01/2021 09/01/2021 09/01/2021 09/01/2021 09/01/2021 09/01/2021 09/01/2021 09/01/2021 09/01/2021 09/01/2021	15.50 269.23 166.90 234.51 670.64 435.58 132.57 63.13 384.32 13.40 4.08 1.93 24.86 21.17 6.44 3.07 7.57 3.60 33.37 10.16	03/22 03/22 03/22 03/22 03/22 03/22 03/22 03/22 03/22 03/22 03/22 03/22 03/22 03/22 03/22 03/22 03/22	100-21-22-5140-316 100-21-22-5140-318 100-21-22-5140-312 204-23-30-5310-312 602-23-62-5662-312 204-23-30-5310-316 204-23-30-5310-318 602-23-62-5662-318 204-23-30-5310-232 204-23-30-5310-232 602-23-62-5926-232 603-23-71-5926-232 603-23-71-5926-232 603-23-71-5926-232 603-23-71-5926-232 603-23-71-5926-232 603-23-71-5926-232 603-23-71-5926-232 603-23-62-5926-232
Total 0005 09/01/2 Total 0005 09/01/2 0221 09/01/2 0221 09/01/2 0221 09/01/2 0239 09/01/2	1 1 2 3 3 4 5 6 7 8 9 10 11 12 13 14 15 16	Invoice	TONER HAZMAT BOOMS UNIFORM SHIRTS HI-VIS SHIRTS HI-VIS SHIRTS HI-VIS SHIRTS SLOPED SHOP DESK/MECHANIC ROCKER SWITCH ROCKER SWITCH ROCKER SWITCH FUEL MEALS MEALS FUEL FUEL MEALS MEALS MEALS MEALS MEALS MEALS MEALS	09/01/2021 09/01/2021 09/01/2021 09/01/2021 09/01/2021 09/01/2021 09/01/2021 09/01/2021 09/01/2021 09/01/2021 09/01/2021 09/01/2021 09/01/2021 09/01/2021 09/01/2021 09/01/2021 09/01/2021	15.50 269.23 166.90 234.51 670.64 435.58 132.57 63.13 384.32 13.40 4.08 1.93 24.86 21.17 6.44 3.07 7.57 3.60 33.37 10.16 4.84	03/22 03/22 03/22 03/22 03/22 03/22 03/22 03/22 03/22 03/22 03/22 03/22 03/22 03/22 03/22 03/22 03/22 03/22	100-21-22-5140-316 100-21-22-5140-318 100-21-22-5140-312 204-23-30-5310-312 602-23-62-5662-312 204-23-30-5310-316 204-23-30-5310-318 602-23-62-5662-318 204-23-30-5310-232 204-23-30-5310-232 602-23-62-5926-232 603-23-71-5926-232 603-23-71-5926-232 204-23-30-5310-232 602-23-62-5926-232 603-23-71-5926-232 204-23-30-5310-232 602-23-62-5926-232 603-23-71-5926-232
Total 0005 09/01/2 Total 0005 09/01/2 0221 09/01/2 0221 09/01/2 0221 09/01/2 0239 09/01/2	1 2 3 3 4 5 6 7 8 9 10 11 12 13 14 15 16 17	Invoice	TONER HAZMAT BOOMS UNIFORM SHIRTS HI-VIS SHIRTS HI-VIS SHIRTS HI-VIS SHIRTS SLOPED SHOP DESK/MECHANIC ROCKER SWITCH ROCKER SWITCH ROCKER SWITCH FUEL MEALS MEALS FUEL FUEL FUEL MEALS MEALS MEALS MEALS MEALS MEALS MEALS MEALS MEALS	09/01/2021 09/01/2021 09/01/2021 09/01/2021 09/01/2021 09/01/2021 09/01/2021 09/01/2021 09/01/2021 09/01/2021 09/01/2021 09/01/2021 09/01/2021 09/01/2021 09/01/2021 09/01/2021 09/01/2021 09/01/2021 09/01/2021	15.50 269.23 166.90 234.51 670.64 435.58 132.57 63.13 384.32 13.40 4.08 1.93 24.86 21.17 6.44 3.07 7.57 3.60 33.37 10.16 4.84 51.47	03/22 03/22 03/22 03/22 03/22 03/22 03/22 03/22 03/22 03/22 03/22 03/22 03/22 03/22 03/22 03/22 03/22 03/22 03/22	100-21-22-5140-316 100-21-22-5140-318 100-21-22-5140-312 204-23-30-5310-312 602-23-62-5662-312 603-23-71-5662-312 204-23-30-5310-318 602-23-62-5662-318 603-23-71-5662-318 204-23-30-5310-232 204-23-30-5310-232 602-23-62-5926-232 603-23-71-5926-232 603-23-71-5926-232 603-23-71-5926-232 204-23-30-5310-232 602-23-62-5926-232 603-23-71-5926-232 204-23-30-5310-232
Total 0005 09/01/2 Total 0005 09/01/2 0221 09/01/2 0221 09/01/2 0221 09/01/2 0239 09/01/2	1 1 2 3 3 4 5 6 7 8 9 10 11 12 13 14 15 16 17 18	Invoice	TONER HAZMAT BOOMS UNIFORM SHIRTS HI-VIS SHIRTS HI-VIS SHIRTS HI-VIS SHIRTS SLOPED SHOP DESK/MECHANIC ROCKER SWITCH ROCKER SWITCH ROCKER SWITCH FUEL MEALS MEALS MEALS HEALS MEALS	09/01/2021 09/01/2021 09/01/2021 09/01/2021 09/01/2021 09/01/2021 09/01/2021 09/01/2021 09/01/2021 09/01/2021 09/01/2021 09/01/2021 09/01/2021 09/01/2021 09/01/2021 09/01/2021 09/01/2021 09/01/2021 09/01/2021 09/01/2021	15.50 269.23 166.90 234.51 670.64 435.58 132.57 63.13 384.32 13.40 4.08 1.93 24.86 21.17 6.44 3.07 7.57 3.60 33.37 10.16 4.84 51.47 15.66	03/22 03/22 03/22 03/22 03/22 03/22 03/22 03/22 03/22 03/22 03/22 03/22 03/22 03/22 03/22 03/22 03/22 03/22 03/22	100-21-22-5140-316 100-21-22-5140-318 100-21-22-5140-312 204-23-30-5310-312 602-23-62-5662-312 204-23-30-5310-316 204-23-30-5310-318 602-23-62-5662-318 204-23-30-5310-232 204-23-30-5310-232 602-23-62-5926-232 603-23-71-5926-232 603-23-71-5926-232 204-23-30-5310-232 602-23-62-5926-232 603-23-71-5926-232 204-23-30-5310-232 602-23-62-5926-232 603-23-71-5926-232
Total 0005 09/01/2 Total 0005 09/01/2 0221 09/01/2 0221 09/01/2 0221 09/01/2 0239 09/01/2	1 1 2 3 3 4 5 6 7 8 9 10 11 12 13 14 15 16 17 18	Invoice	TONER HAZMAT BOOMS UNIFORM SHIRTS HI-VIS SHIRTS HI-VIS SHIRTS HI-VIS SHIRTS SLOPED SHOP DESK/MECHANIC ROCKER SWITCH ROCKER SWITCH ROCKER SWITCH FUEL MEALS MEALS FUEL FUEL FUEL MEALS MEALS MEALS MEALS MEALS MEALS MEALS MEALS MEALS	09/01/2021 09/01/2021 09/01/2021 09/01/2021 09/01/2021 09/01/2021 09/01/2021 09/01/2021 09/01/2021 09/01/2021 09/01/2021 09/01/2021 09/01/2021 09/01/2021 09/01/2021 09/01/2021 09/01/2021 09/01/2021 09/01/2021	15.50 269.23 166.90 234.51 670.64 435.58 132.57 63.13 384.32 13.40 4.08 1.93 24.86 21.17 6.44 3.07 7.57 3.60 33.37 10.16 4.84 51.47 15.66 7.46	03/22 03/22 03/22 03/22 03/22 03/22 03/22 03/22 03/22 03/22 03/22 03/22 03/22 03/22 03/22 03/22 03/22 03/22 03/22	100-21-22-5140-316 100-21-22-5140-318 100-21-22-5140-312 204-23-30-5310-312 602-23-62-5662-312 603-23-71-5662-312 204-23-30-5310-318 602-23-62-5662-318 603-23-71-5662-318 204-23-30-5310-232 204-23-30-5310-232 602-23-62-5926-232 603-23-71-5926-232 603-23-71-5926-232 603-23-71-5926-232 204-23-30-5310-232 602-23-62-5926-232 603-23-71-5926-232 204-23-30-5310-232

Description Invoice Seq Type Invoice Date Total Cost Period GL Account 0239 09/01/2 21 Invoice MEAL 09/01/2021 10.50 03/22 602-23-62-5926-232 0239 09/01/2 22 Invoice **MEALS** 09/01/2021 5.00 03/22 603-23-71-5926-232 0239 09/01/2 23 Invoice FLAMMABLE CABINET 09/01/2021 1,602.23 03/22 204-23-30-5310-318 Total 0239 09/01/21: 2,876.91 0254 09/01/2 VEHICLE EXPENSE 09/01/2021 173.03 03/22 100-21-21-5110-227 1 Invoice 0254 09/01/2 SAFETY EQUIPMENT 09/01/2021 371.68 03/22 100-21-21-5110-312 2 Invoice **CREDIT-FRAUD** 0254 09/01/2 09/01/2021 17.99- 03/22 100-21-21-5110-318 3 Invoice Total 0254 09/01/21: 526.72 Total CARD SERVICES (140): 9,020.54 **CENTRAL IOWA BLDG SUPPLY (1298)** 1 BUNDLE CONDUIT - W TWIN SHELTER 08/31/2021 10091634 1 Invoice 34.70 03/22 100-22-42-5210-880 10091634 2 Invoice 1 BUNDLE CONDUIT - LINE STOCK 08/31/2021 34.70 03/22 601-23-52-5588-318 Total 10091634: 69.40 10091769 MATERIAL FOR HAND RAIL BETWEEN FUEL 09/07/2021 1 Invoice 269.52 03/22 204-23-30-5310-318 Total 10091769: 269.52 Total CENTRAL IOWA BLDG SUPPLY (1298): 338.92 **CENTRAL IOWA DISTRIBUTING, INC (153)** 215855 1 Invoice **DISPOSABLE TOWELS & GERMICIDE** 09/02/2021 225.50 03/22 603-23-70-5642-318 Total 215855: 225.50 Total CENTRAL IOWA DISTRIBUTING, INC (153): 225.50 **CENTURY LINK (4614)** E65-4065 09/ 1 Invoice ALARM CIRCUIT LINE 09/01/2021 148.00 03/22 100-21-22-5140-230 Total E65-4065 09/01/21: 148.00 Total CENTURY LINK (4614): 148.00 Ci CONCRETE INC. (6909) 196982 CONCRETE - E TWIN BENCH 100-22-42-5210-318 1 Invoice 08/30/2021 204 34 03/22 196982 CONCRETE - ST DEPT (split w/ E-TWIN BENC 2 Invoice 08/30/2021 204.34 03/22 204-23-30-5310-318 Total 196982: 408.68 197291 1 Invoice CONCRETE - 9.5yd - SAN MANHOLE UPDATE 09/10/2021 1,267.97 03/22 603-23-71-5662-318 Total 197291: 1,267.97 Total Ci CONCRETE INC. (6909): 1,676.65 **CITY OF WEBSTER CITY (176)** ERROR ON REFUND GIVEN 09/10/2021 101.80 03/22 091021 1 Invoice 601-23-80-5903-980 Total 091021: 101.80

Description GL Account Invoice Seq Type Invoice Date Total Cost Period Total CITY OF WEBSTER CITY (176): 101.80 **COMBINED SYSTEMS TECH, INC. (4548)** SONIC WALL SETUP 08/13/2021 100-24-16-5420-215 148267 1 Invoice 551.81 03/22 148267 SONIC WALL SETUP 08/13/2021 2.023.32 03/22 601-24-16-5930-215 2 Invoice 148267 3 Invoice SONIC WALL SETUP 08/13/2021 551.81 03/22 602-24-16-5930-215 148267 SONIC WALL SETUP 08/13/2021 551.81 03/22 603-24-16-5930-215 4 Invoice Total 148267: 3,678.75 10.13 03/22 148549 1 Invoice NEW SONIC WALL SUPPORT 08/31/2021 100-24-16-5420-215 148549 2 Invoice NEW SONIC WALL SUPPORT 08/31/2021 37.11 03/22 601-24-16-5930-215 148549 NEW SONIC WALL SUPPORT 08/31/2021 10.13 03/22 602-24-16-5930-215 3 Invoice 148549 NEW SONIC WALL SUPPORT 08/31/2021 10.13 03/22 603-24-16-5930-215 4 Invoice Total 148549: 67.50 Total COMBINED SYSTEMS TECH, INC. (4548): 3,746.25 **CORN BELT POWER COOP, INC. (197)** REFUND CB FOR DUPLICATE REBATE/WEL 09/08/2021 090821 1 Invoice 90.00 03/22 601-23-53-5588-212 Total 090821: 90.00 Total CORN BELT POWER COOP, INC. (197): 90.00 **COUNSEL OFFICE & DOCUMENT (3995)** 23AR778177 1 Invoice PRINTER CONTRACT - WATER PLANT 09/10/2021 32.30 03/22 602-23-61-5931-225 Total 23AR778177: 32.30 PRINTER CONTRACT - LINE DEPT 23AR778178 1 Invoice 09/10/2021 30.50 03/22 601-23-52-5931-225 Total 23AR778178: 30.50 23AR778179 1 Invoice PRINTER CONTRACT - WASTEWATER 09/10/2021 20.43 03/22 603-23-70-5931-225 Total 23AR778179: 20.43 23AR778180 1 Invoice RICOH5300DN - UTILITY 09/10/2021 8.16 03/22 100-24-14-5435-225 RICOH5300DN - UTILITY 09/10/2021 23AR778180 58.94 03/22 601-23-80-5931-225 2 Invoice 23AR778180 RICOH5300DN - UTILITY 09/10/2021 18.14 03/22 602-23-80-5931-225 3 Invoice 23AR778180 RICOH5300DN - UTILITY 09/10/2021 4 Invoice 5.44 03/22 603-23-80-5931-225 Total 23AR778180: 90.68 Total COUNSEL OFFICE & DOCUMENT (3995): 173.91 **CRESCENT ELECTRIC SUPPLY (203)** S509443848. 1 Invoice WIRING MATERIALS FOR W TWIN SHELTER 08/18/2021 791.30 03/22 100-22-42-5210-880 S509443848. 2 Invoice TWIST GUARDS - TK#11 STOCK 08/18/2021 40.29 03/22 601-23-52-5588-318 Total S509443848.001: 831.59 Total CRESCENT ELECTRIC SUPPLY (203): 831.59 CTS LANGUAGE LINK (6323) 195475 TELE LANGUAGE TRANSLATION/PD 09/01/2021 96.01 03/22 100-21-21-5110-225 1 Invoice

Invoice Register - Webster City Input Dates: 9/8/2021 - 9/20/2021

Invoice	Seq	Туре	Description	Invoice Date	Total Cost	Period	GL Account	_
195475	2	Invoice	TELE LANGUAGE TRANSLATION/UTILITIES	09/01/2021	12.14	03/22	601-23-80-5930-299	
Total 195475:					108.15			
Total CTS LAN	IGUA	GE LINK (6	323):		108.15			
LY FREEMAN JO	DURN	AL, INC. (2	11)					
000096 08/3	1	Invoice	RECYCLING ADV	08/31/2021	188.80	03/22	100-23-30-5340-235	
000096 08/3	2	Invoice	MY HOMETOWN - AUGUST 2021	08/31/2021	99.00	03/22	100-24-12-5430-223	
000096 08/3	3	Invoice	MY HOMETOWN - AUGUST 2021	08/31/2021	272.25	03/22	601-23-81-5921-223	
000096 08/3	4	Invoice	MY HOMETOWN - AUGUST 2021	08/31/2021	61.87	03/22	602-23-81-5921-223	
000096 08/3	5	Invoice	MY HOMETOWN - AUGUST 2021	08/31/2021	61.88	03/22	603-23-81-5921-223	
Total 000096 0	8/31/	321:			683.80			
000114 07/31	1	Invoice	RECYCLING ADV	07/31/2021	188.80	03/22	100-23-30-5340-235	
000114 07/31	2	Invoice	MY HOMETOWN - JULY 2021	07/31/2021	99.00	03/22	100-24-12-5430-223	
000114 07/31	3	Invoice	MY HOMETOWN - JULY 2021	07/31/2021	272.25	03/22	601-23-81-5921-223	
000114 07/31	4	Invoice	MY HOMETOWN - JULY 2021	07/31/2021	61.87	03/22	602-23-81-5921-223	
000114 07/31	5	Invoice	MY HOMETOWN - JULY 2021	07/31/2021	61.88	03/22	603-23-81-5921-223	
Total 000114 0	7/31/	21:			683.80			
7320	1	Invoice	CM 08/16/2021	08/27/2021	248.85	03/22	100-24-14-5435-210	
Total 7320:					248.85			
7344	1	Invoice	NOTICE TO ENTER PROPERTY/PD	09/08/2021	48.83	03/22	100-21-21-5110-210	
Total 7344:					48.83			
Total DAILY FF	REEN	AN JOURN	IAL, INC. (211):		1,665.28			
S MOINES STAM	РМА	NUFACTU	RING (228)					
1184954	1	Invoice	NAMEPLATE/HOLDER-ORTIZ	07/26/2021	12.90	03/22	100-24-12-5430-316	
1184954	2	Invoice	NAMEPLATE/HOLDER-ORTIZ	07/26/2021	35.48	03/22	601-23-81-5921-316	
1184954	3	Invoice	NAMEPLATE/HOLDER-ORTIZ	07/26/2021	8.06	03/22	602-23-81-5921-316	
1184954	4	Invoice	NAMEPLATE/HOLDER-ORTIZ	07/26/2021	8.06	03/22	603-23-81-5921-316	
Total 1184954:					64.50			
Total DES MOI	INES	STAMP MA	NUFACTURING (228):		64.50			
SIGNER GRAPHI	X PLI	JS, INC (12	14)					
2021-6112		Invoice	PW LOGO ON HI-VIS SHIRTS	08/27/2021	57.96	03/22	204-23-30-5310-312	
2021-6112	2	Invoice	PW LOGO ON HI-VIS SHIRTS	08/27/2021	17.64	03/22		
2021-6112	3	Invoice	PW LOGO ON HI-VIS SHIRTS	08/27/2021		03/22	603-23-71-5662-312	
Total 2021-611	2:				84.00			
Total DESIGNE	ER GI	RAPHIX PL	US, INC (1214):		84.00			
N'S PEST CONTE	ROL (3349)						
3020	1	Invoice	PEST CONTROL/WATER PLANT	09/13/2021	46.00	03/22	602-23-61-5651-299	
Total 3020:					46.00			
				08/19/2021		03/22	603-23-70-5653-299	

Invoice	Seq	Туре	Description	Invoice Date	Total Cost	Period	GL Account
Total WASTE	WATER	R 8-19-21:			50.00		
Total DON'S	PEST C	ONTROL (3	3349):		96.00		
OOLITTLE OIL C 49835		Y, INC. (24 Invoice		08/31/2021	25.20	02/22	204 22 20 5210 214
	ı İ	invoice	321 PAIL PUMP FOR LOADER #17	00/31/2021		03/22	204-23-30-5310-314
Total 49835:					35.28		
Total DOOLI	TTLE OI	L COMPAN	IY, INC. (243):		35.28		
CHO GROUP, INC			4/0# 4 4/0# NIPPI FO	20/40/0004	40.07	00/00	
S9108982.00 S9108982.00		Invoice Invoice	1/2" x 1-1/2" NIPPLES 29pc DRILL BITS	08/18/2021 08/18/2021	13.07 101.65	03/22 03/22	601-23-52-5588-318 601-23-52-5588-311
Total S91089	82.001:				114.72		
S9112396.00	1	Invoice	1/2lb BODYCVR	08/23/2021	38.44	03/22	601-23-52-5588-318
Total S91123	96 001·				38.44		
Total ECHO		INC. (6306	3).		153.16		
			<i>.</i>				
ECTRIC WHOLE 579077		CO (6967) Invoice	120/277V COMM SIDE WIRE	08/31/2021	7.25	03/22	100-22-42-5210-880
Total 579077	:				7.25		
Total ELECT	RIC WH	OLESALE (CO (6967):		7.25		
ECTRONIC ENG	INEERI	NG-D M (20	60)				
551000009-1	1	Invoice	RADIO INSTALLATION E33	08/29/2021	429.95	03/22	100-21-22-5140-314
Total 551000	009-1:				429.95		
Total ELECT	RONIC I	ENGINEER	ING-D M (260):		429.95		
IPLOYEE BENE	FIT SYS	TEMS (470	07)				
091321 091321		Invoice Invoice	HEALTH INSURANCE - OCT 2021 HEALTH INSURANCE - OCT 2021	09/13/2021 09/13/2021	8,958.30 99,676.75		902-11100 902-11215
Total 091321	:				108,635.05		
		NEFIT SYS	STEMS (4707):		108,635.05		
			,				
S1252027.00		Invoice	100 = #2 CU SLEEVES	09/03/2021	609.90	03/22	601-23-52-5588-318
Total S12520	27.004:				609.90		
S1253862.00	1	Invoice	"O" DIES FOR CRIMP TOOL	08/26/2021	79.18	03/22	601-23-52-5588-318
Total S12538	62.001:				79.18		
				09/01/2021		03/22	601-23-52-5588-318

15

Invoice Seq Type Description Invoice Date Total Cost Period GL Account Total S1253862 002: 217.42 S12541552.0 MECHANICAL LUG 09/02/2021 1 Invoice 82.93 03/22 601-23-52-5588-318 Total S12541552.001: 82.93 Total FLETCHER-REINHARDT COMPANY (305): 989.43 **FOSTER MONUMENT COMPANY (4590)** REPLACE BROKEN VASE ON HALVERSON M **HALVERSON** 1 Invoice 09/07/2021 200.00 03/22 100-23-42-5371-318 Total HALVERSON: 200.00 **KNOLL** REPLACE BROKEN VASES ON SHIRLEY & S 06/02/2021 300.00 03/22 100-23-42-5371-318 1 Invoice Total KNOLL: 300.00 Total FOSTER MONUMENT COMPANY (4590): 500.00 GALLS, LLC - DBA CARPENTER UNIFORM (331) 08/17/2021 019075596 1 Invoice BOOTS 89.25 03/22 100-21-21-5110-312 Total 019075596: 89.25 019160425 1 Invoice BALLISTIC VEST/TRAUMA PAK 08/27/2021 567.80 03/22 100-21-21-5110-312 Total 019160425: 567.80 Total GALLS, LLC - DBA CARPENTER UNIFORM (331): 657.05 **GERBER AUTO ELECTRIC (342)** 131629 1 Invoice A/C SVC - 2013 FORD TK (Wastewater) 08/12/2021 91.37 03/22 603-23-70-5935-227 Total 131629: 91.37 Total GERBER AUTO ELECTRIC (342): 91.37 **GORDON FLESCH COMPANY (6978)** IN13452420 XEROX ALTA LINK/AL C8055 H2 09/06/2021 11.40 03/22 100-24-12-5430-225 1 Invoice IN13452420 2 Invoice XEROX ALTA LINK/AL C8055 H2 09/06/2021 31.35 03/22 601-23-81-5931-225 IN13452420 XEROX ALTA LINK/AL C8055 H2 09/06/2021 7.13 03/22 602-23-81-5931-225 3 Invoice IN13452420 XEROX ALTA LINK/AL C8055 H2 7.13 03/22 603-23-81-5931-225 4 Invoice 09/06/2021 IN13452420 5 Invoice XEROX ALTA LINK/AL C8055 H2 09/06/2021 5.13 03/22 100-24-14-5435-225 IN13452420 6 Invoice XEROX ALTA LINK/AL C8055 H2 09/06/2021 37.05 03/22 601-23-80-5931-225 IN13452420 7 Invoice XEROX ALTA LINK/AL C8055 H2 09/06/2021 11.40 03/22 602-23-80-5931-225 IN13452420 XEROX ALTA LINK/AL C8055 H2 09/06/2021 3.42 03/22 603-23-80-5931-225 8 Invoice IN13452420 9 Invoice XEROX ALTA LINK/AL C8055 H2 09/06/2021 4.85 03/22 100-24-30-5380-225 IN13452420 10 Invoice XEROX ALTA LINK/AL C8055 H2 09/06/2021 4.84 03/22 601-24-30-5380-225 IN13452420 11 Invoice XEROX ALTA LINK/AL C8055 H2 09/06/2021 4.84 03/22 602-24-30-5380-225 IN13452420 12 Invoice XEROX ALTA LINK/AL C8055 H2 09/06/2021 4.84 03/22 603-24-30-5380-225 IN13452420 13 Invoice XFROX ALTA LINK/AL C8055 H2 09/06/2021 18.81 03/22 100-21-18-5190-225 IN13452420 14 Invoice XEROX ALTA LINK/AL C8055 H2 09/06/2021 18.81 03/22 100-24-18-5470-225 Total IN13452420: 171.00 Total GORDON FLESCH COMPANY (6978): 171.00

16

Invoice Date Invoice Seq Type Description Total Cost Period **GL** Account **GRIMES ASPHALT & PAVING CORP. (1837)** 21082 1 Invoice Cold mix 8.02T 08/25/2021 1,170.92 03/22 204-23-30-5310-318 Total 21082: 1,170.92 Total GRIMES ASPHALT & PAVING CORP. (1837): 1,170.92 **HAMILTON COUNTY (366)** TAX PARCEL: 040882602232021, 2nd/BEACH 09/01/2021 2.00 03/22 536-23-30-5310-210 16570 1 Invoice Total 16570: 2.00 16585 1 Invoice TAX PARCEL: 040882602233016, 2nd ST CAS 09/01/2021 46.00 03/22 536-23-30-5310-210 Total 16585: 46.00 17885 1 Invoice TAX PARCEL: 040882601102022, 2nd ST NE C 09/01/2021 4.00 03/22 536-23-30-5310-210 Total 17885: 4.00 17906 TAX PARCEL: 040882601103022, 2nd ST PRO 536-23-30-5310-210 1 Invoice 09/01/2021 2.00 03/22 Total 17906: 2.00 17986 1 Invoice 1135 DIVISION STREET 09/13/2021 90.00 03/22 100-21-18-5190-299 Total 17986: 90.00 18911 1 Invoice WALL CREEK 1ST ADDN/FARMED 09/13/2021 258.00 03/22 100-23-42-5371-299 Total 18911: 258.00 SAHAI ADDN/LOT 1 18933 1 Invoice 09/13/2021 782.00 03/22 601-23-52-5930-299 Total 18933: 782.00 18937 1 Invoice SAHAI 2ND ADDN/LOT 1 09/13/2021 1,198.00 03/22 603-23-70-5653-299 Total 18937: 1,198.00 19000 WALL CREEK 1ST ADDN/FARMED 1 Invoice 09/13/2021 10.00 03/22 100-23-42-5371-299 Total 19000: 10.00 VAN DIEST PROPERTY 19004 1 Invoice 09/13/2021 1,204.00 03/22 100-23-36-5393-299 Total 19004: 1,204.00 229 08/13/21 RELEASE MORTGAGE/HAREN 09/13/2021 1 Invoice 7.00 03/22 228-23-36-5391-214 Total 229 08/13/21: 7.00 **NEAL #4 EXCISE TAXES** 5,697.00 03/22 7929900 202 1 Invoice 09/13/2021 601-23-51-5566-299 Total 7929900 2021/2022: 5,697.00 Total HAMILTON COUNTY (366): 9,300.00

Total 080721:				input Butos: 6/6	72021 0/20/2021			
Total 900721 1 Invoice	Invoice	Seq	Туре	Description	Invoice Date	Total Cost	Period	GL Account
Total 080721:								
Total 8/20/20	090721	1	Invoice	VACCINE/HANUS	09/07/2021	75.00	03/22	100-22-42-5233-319
Total 8/20/20:	Total 090721:					75.00		
MILTON COUNTY PUBLIC HEALTH (1866): 520.00 MILTON COUNTY SULD WASTE (375) 30127 1 Invoice W TWIN SHELTER SCRAPS 08/30/2021 22.04 03/22 100-22-42-5210-880 Total 308127: 22.04 308533 1 Invoice BASEMENT CLEANOUT 09/10/2021 5.25 03/22 001-23-36-5480-236 30853 2 Invoice BASEMENT CLEANOUT 09/10/2021 3.00 03/22 001-23-36-5480-236 30853 3 Invoice BASEMENT CLEANOUT 09/10/2021 3.00 03/22 002-23-36-5480-236 30853 3 Invoice BASEMENT CLEANOUT 09/10/2021 3.00 03/22 002-23-36-5480-236 30853 3 Invoice BASEMENT CLEANOUT 09/10/2021 3.00 03/22 002-23-36-5480-236 30853 3 Invoice BASEMENT CLEANOUT 09/10/2021 3.00 03/22 002-23-36-5480-236 30853 3 Invoice BASEMENT CLEANOUT 09/10/2021 3.00 03/22 002-23-36-5480-236 30853 3 Invoice BASEMENT CLEANOUT 09/10/2021 3.00 03/22 002-23-36-5480-236 30853 3 Invoice BASEMENT CLEANOUT 09/10/2021 3.00 03/22 002-23-36-5480-236 30853 3 Invoice BASEMENT CLEANOUT 09/10/2021 3.00 03/22 002-23-36-5480-236 30853 3 Invoice BASEMENT CLEANOUT 09/10/2021 3.00 03/22 002-23-36-5480-236 30853 3 Invoice BASEMENT CLEANOUT 09/10/2021 3.00 03/22 002-23-36-5480-236 30853 3 Invoice BASEMENT CLEANOUT 09/10/2021 46.00 03/22 002-23-61-5641-318 4962732 1 Invoice SODIUM BISULFITE & CHLORINE 08/25/2021 2.649.25 03/22 003-23-70-5641-318 4962732 1 Invoice Chlorine GREDIT 08/25/2021 146.70 03/22 003-23-70-5641-318 4962732 1 Invoice AQUA HAWK & LPC-AM 08/27/2021 6.930.92 03/22 002-23-61-5641-318 4962732 1 Invoice AQUA HAWK & LPC-AM 08/27/2021 6.930.92 03/22 002-23-61-5641-318 4962732 1 Invoice AQUA HAWK & LPC-AM 08/27/2021 1.563.76 03/22 002-23-61-5641-318 4962732 1 Invoice AQUA HAWK & LPC-AM 08/27/2021 1.563.76 03/22 002-23-61-5641-318 4962732 1 Invoice AQUA HAWK & LPC-AM 08/27/2021 1.563.76 03/22 002-23-61-5641-318 4962732 1 Invoice AQUA HAWK & LPC-AM 08/27/2021 1.563.76 03/22 002-23-61-5641-318 4962732 1 Invoice AQUA HAWK & LPC-AM 08/27/2021 1.563.76 03/22 002-23-61-5641-318 4962732 1 Invoice ADUA HAWK & LPC-AM 08/27/2021 1.563.76 03/22 002-23-61-5641-318 1003-101-101-101-101-101-101-101-101-101	8/20/20	1	Invoice	OUTDOOR POOL INSPECTION	08/27/2021	445.00	03/22	100-22-42-5242-299
MILTON COUNTY SOLID WASTE (375) 308127 1 Invoice WTWIN SHELTER SCRAPS 08/30/2021 22.04 03/22 100-22-42-5210-880 Total 308127:	Total 8/20/20:					445.00		
Total 308127	Total HAMILT	ON C	OUNTY PU	BLIC HEALTH (1866):		520.00		
Total 308127:	MILTON COUNT	Y SO	LID WASTE	E (375)				
308533 1 Invoice BASEMENT CLEANOUT 09/10/2021 5.25 03/22 100-24-36-5480-236 308533 2 Invoice BASEMENT CLEANOUT 09/10/2021 3.05 03/22 601-23-36-5480-236 308533 3 Invoice BASEMENT CLEANOUT 09/10/2021 3.00 03/22 602-23-36-5480-236 308533 4 Invoice BASEMENT CLEANOUT 09/10/2021 3.00 03/22 603-23-36-5480-236 100-23-38-548	308127	1	Invoice	W TWIN SHELTER SCRAPS	08/30/2021	22.04	03/22	100-22-42-5210-880
308533 2 Invoice BASEMENT CLEANOUT 09/10/2021 3.75 03/22 602-23-65480-236 308533 3 Invoice BASEMENT CLEANOUT 09/10/2021 3.00 03/22 602-23-36-5480-236 308533 4 Invoice BASEMENT CLEANOUT 09/10/2021 3.00 03/22 602-23-36-5480-236	Total 308127:					22.04		
308533 3 1 Invoice BASEMENT CLEANOUT 09/10/2021 3.00 03/22 602-23-36-5480-236 039533 4 Invoice BASEMENT CLEANOUT 09/10/2021 3.00 03/22 603-23-36-5480-236 039533 5 1 15.00 5 1	308533	1	Invoice	BASEMENT CLEANOUT	09/10/2021	5.25	03/22	100-24-36-5480-236
Total 308533 4 Invoice BASEMENT CLEANOUT 09/10/2021 3.00 03/22 603-23-36-5480-236 Total 308533:	308533	2	Invoice	BASEMENT CLEANOUT	09/10/2021	3.75	03/22	601-23-36-5480-236
Total 308533:	308533	3	Invoice	BASEMENT CLEANOUT	09/10/2021	3.00	03/22	602-23-36-5480-236
## Total HAMILTON COUNTY SOLID WASTE (375): ## WKINS, INC. (3668) ## 49627322 1 1 Invoice ## SANTOPRENE PUMP TUBE 06/17/2021 66.20 03/22 602-23-61-5641-318 ## Total 4962732:	308533	4	Invoice	BASEMENT CLEANOUT	09/10/2021	3.00	03/22	603-23-36-5480-236
WKINS, INC. (3668) 4962732 1 Invoice #7 SANTOPRENE PUMP TUBE 06/17/2021 66.20 03/22 602-23-61-5641-318 Total 4962732: 6008121 1 Invoice SODIUM BISULFITE & CHLORINE 08/25/2021 2,649.25 03/22 603-23-70-5641-318 Total 6008121: 2,649.25 2,649.25 2,649.25 03/22 603-23-70-5641-318 Total 6008122: 1 Invoice Chlorine CREDIT 08/25/2021 146.70 03/22 603-23-70-5641-318 Total 6008122: 1 Invoice AQUA HAWK & LPC-AM 08/27/2021 6,930.92 03/22 602-23-61-5641-318 Total 6010195: 6,930.92 03/22 602-23-61-5641-318 Total 6016072: 1 Invoice SODIUM BISULFITE 09/07/2021 1,563.76 03/22 603-23-70-5641-318 Total 6016072: 1,563.76 1,563.76 Total HAWKINS, INC. (3668): 11,063.43 TERSTATE ALL BATTERY CENTER (448) 1900301040 1 Invoice RADIO BATTERIES 08/19/2021 281.40 03/22 100-21-22-5140-311 Total 19003010404090: 281.40 Total INTERSTATE ALL BATTERY CENTER (448): 281.40 WA AREA DEVELOPMENT GROUP (4907) 2997 1 Invoice AERIAL PHOTOS-US 20 BUSINESS MARK 09/01/2021 165.00 03/22 100-23-36-5393-212	Total 308533:					15.00		
## 4962732	Total HAMILT	ON C	OUNTY SO	LID WASTE (375):		37.04		
Total 4962732:	WKINS, INC. (36	68)						
Total 6008121 1 Invoice SODIUM BISULFITE & CHLORINE 08/25/2021 2,649.25 2,	4962732	1	Invoice	#7 SANTOPRENE PUMP TUBE	06/17/2021	66.20	03/22	602-23-61-5641-318
Total 6008122:	Total 4962732	2:				66.20		
6008122	6008121	1	Invoice	SODIUM BISULFITE & CHLORINE	08/25/2021	2,649.25	03/22	603-23-70-5641-318
Total 6008122:	Total 6008121	1:				2,649.25		
6010195	6008122	1	Invoice	Chlorine CREDIT	08/25/2021	146.70-	03/22	603-23-70-5641-318
Total 6010195:	Total 6008122	2:				146.70-		
Total 6010195:	6010195	1	Invoice	AQUA HAWK & LPC-AM	08/27/2021	6,930.92	03/22	602-23-61-5641-318
6016072	Total 6010195	5:				6.930.92		
Total 6016072: 1,563.76 Total HAWKINS, INC. (3668): 11,063.43 TERSTATE ALL BATTERY CENTER (448) 1900301040 1 Invoice RADIO BATTERIES 08/19/2021 281.40 03/22 100-21-22-5140-311 Total 1900301040490: 281.40 Total INTERSTATE ALL BATTERY CENTER (448): 281.40 WA AREA DEVELOPMENT GROUP (4907) 2997 1 Invoice AERIAL PHOTOS-US 20 BUSINESS MARK 09/01/2021 165.00 03/22 100-23-36-5393-212			Invoice	SODIUM BISULFITE	09/07/2021		03/22	603-23-70-5641-318
Total HAWKINS, INC. (3668): 11,063.43 FERSTATE ALL BATTERY CENTER (448) 1900301040 1 Invoice RADIO BATTERIES 08/19/2021 281.40 03/22 100-21-22-5140-311 Total 1900301040490: 281.40 Total INTERSTATE ALL BATTERY CENTER (448): 281.40 WA AREA DEVELOPMENT GROUP (4907) 2997 1 Invoice AERIAL PHOTOS-US 20 BUSINESS MARK 09/01/2021 165.00 03/22 100-23-36-5393-212			, 5.30		10,0.,2021		- 5, 	22 23 10 0011 010
TERSTATE ALL BATTERY CENTER (448) 1900301040			C (3668).					
1900301040 1 Invoice RADIO BATTERIES 08/19/2021 281.40 03/22 100-21-22-5140-311 Total 1900301040490: 281.40 Total INTERSTATE ALL BATTERY CENTER (448): 281.40 VA AREA DEVELOPMENT GROUP (4907) 2997 1 Invoice AERIAL PHOTOS-US 20 BUSINESS MARK 09/01/2021 165.00 03/22 100-23-36-5393-212								
Total INTERSTATE ALL BATTERY CENTER (448): NA AREA DEVELOPMENT GROUP (4907) 2997 1 Invoice AERIAL PHOTOS-US 20 BUSINESS MARK 09/01/2021 165.00 03/22 100-23-36-5393-212					08/19/2021	281.40	03/22	100-21-22-5140-311
VA AREA DEVELOPMENT GROUP (4907) 2997 1 Invoice AERIAL PHOTOS-US 20 BUSINESS MARK 09/01/2021 165.00 03/22 100-23-36-5393-212	Total 1900301	10404	90:			281.40		
2997 1 Invoice AERIAL PHOTOS-US 20 BUSINESS MARK 09/01/2021 165.00 03/22 100-23-36-5393-212	Total INTERS	TATE	ALL BATTE	ERY CENTER (448):		281.40		
	WA AREA DEVEI	LOPM	ENT GROU	JP (4907)				
2997 2 Invoice AERIAL PHOTOS-US 20 BUSINESS PARK 09/01/2021 165.00 03/22 601-23-36-5393-212	2997	1	Invoice	AERIAL PHOTOS-US 20 BUSINESS MARK	09/01/2021	165.00	03/22	100-23-36-5393-212
	2997	2	Invoice	AERIAL PHOTOS-US 20 BUSINESS PARK	09/01/2021	165.00	03/22	601-23-36-5393-212

Invoice	Seq	Туре	Description	Invoice Date	Total Cost	Period	GL Account
Total 2997:					330.00		
Total IOWA A	REA DE	VELOPME	ENT GROUP (4907):		330.00		
/A DEDT OF DI	IDI 10 0	NEETW (40	20)				
VA DEPT OF PL 091321		Invoice	TERMINAL BILLING - JULY-SEPT	09/13/2021	1,156.50	03/22	100-21-21-5180-22
Total 091321					1,156.50		
Total IOWA [EPT OF	PUBLIC S	SAFETY (468):		1,156.50		
VA LAW ENFOR	CEMEN	T ACADE	MY (480)				
318899		Invoice	TELECOMMUNICATOR TRAINING/HOLCOMB	09/07/2021	375.00	03/22	100-21-21-5180-23
Total 318899					375.00		
Total IOWA L	AW ENF	ORCEME	NT ACADEMY (480):		375.00		
/A STATE UNIV	ERSITY	(495)					
ITRNS-SLB-	1	Invoice	STREET & ROADS WOKSHOP/CONFERENC	09/08/2021	170.00	03/22	204-23-30-5310-23
Total ITRNS-	SLB-114	:			170.00		
Total IOWA S	STATE U	NIVERSIT	Y (495):		170.00		
vvy LLC (5472)						
01287014	1	Invoice	REPLACEMENT UPS'S	08/12/2021	27.44	03/22	100-24-16-5420-317
01287014	2	Invoice	REPLACEMENT UPS'S	08/12/2021	100.62	03/22	601-24-16-5921-317
01287014	3	Invoice	REPLACEMENT UPS'S	08/12/2021	27.44	03/22	602-24-16-5921-317
01287014	4	Invoice	REPLACEMENT UPS'S	08/12/2021	27.44	03/22	603-24-16-5921-317
Total 012870	14:				182.94		
Total ITsavvy	LLC (54	72):			182.94		
VER, SHANE (5931)						
072821	-	Invoice	ENERGY EFFICIENCY REBATE	07/28/2021	150.00	03/22	601-23-36-5930-979
072821	2	Invoice	CB EE RESIDENTIAL REBATE	07/28/2021	50.00	03/22	601-23-53-5930-979
Total 072821					200.00		
Total KLAVE	R, SHAN	E (5931):			200.00		
WC RADIO STA	TION (5	53)					
21080088	•	Invoice	RECYCLING ADS	08/31/2021	153.00	03/22	100-23-30-5340-23
Total 210800	88:				153.00		
Total KQWC	RADIO S	STATION ((553):		153.00		
MPERT'S (564)							
978799	1	Invoice	SPLIT ST MATERIALS	08/27/2021	45.89	03/22	204-23-30-5310-318
978799		Invoice	SPLIT ST MATERIALS	08/27/2021		03/22	602-23-62-5662-318
2.0.00		Invoice	SPLIT ST MATERIALS	08/27/2021		03/22	603-23-71-5662-318
978799							
978799 Total 978799					66.51		

Invoice Seq Type Description Invoice Date Total Cost Period **GL** Account 982094 1 Invoice CONCRETE SEALANT - E TWIN PARK BENC 08/30/2021 17.49 03/22 100-22-42-5210-318 Total 982094: 17.49 Total LAMPERT'S (564): 84.00 MARTIN'S FLAG COMPANY, INC. (602) 34502 5'x8' US FLAG (ST DEPT) 08/31/2021 1 Invoice 85.56 03/22 204-23-30-5310-318 Total 34502: 85.56 Total MARTIN'S FLAG COMPANY, INC. (602): 85.56 MEDIACOM (5464) 081621 1 Invoice DIGITAL BOX RENTAL 08/16/2021 7.86 03/22 100-21-21-5110-230 Total 081621: 7.86 Total MEDIACOM (5464): 7.86 MEYER, DOUG (6140) 18 BUCKETS OF BLACK DIRT (\$17.50) 08/17/2021 8/17/21 1 Invoice 217.35 03/22 204-23-30-5310-318 8/17/21 2 Invoice 18 BUCKETS OF BLACK DIRT (\$17.50) 08/17/2021 66.15 03/22 602-23-62-5662-318 8/17/21 3 Invoice 18 BUCKETS OF BLACK DIRT (\$17.50) 08/17/2021 31.50 03/22 603-23-71-5662-318 Total 8/17/21: 315.00 Total MEYER, DOUG (6140): 315.00 **MIDAMERICAN ENERGY (629) BOOSTER STATION ELECTRICITY** 08/31/2021 516522821 1 Invoice 245.98 03/22 602-23-62-5662-237 Total 516522821: 245.98 Total MIDAMERICAN ENERGY (629): 245.98 **MISSISSIPPI LIME COMPANY (652)** QUICKLIME 25.830 T 1568284 1 Invoice 08/26/2021 4,649.40 03/22 602-23-61-5641-318 Total 1568284: 4,649.40 Total MISSISSIPPI LIME COMPANY (652): 4,649.40 **MOTOROLA SOLUTIONS, INC. (5413)** 1187060418 CCOMMUNICATION SYSTEM RADIO (60% PY 1 Invoice 08/26/2021 131,033.40 03/22 100-41-21-5110-515 Total 1187060418: 131,033.40 Total MOTOROLA SOLUTIONS, INC. (5413): 131,033.40 **MUNICIPAL CODE CORPORATION (6588)** 87.94 03/22 00362683 1 Invoice CODE BOOK 08/31/2021 100-21-21-5110-210 00362683 2 Invoice CODE BOOK 08/31/2021 17.59 03/22 100-24-12-5430-316 CODE BOOK 00362683 3 Invoice 08/31/2021 48.37 03/22 601-23-81-5921-316 00362683 4 Invoice CODE BOOK 08/31/2021 10.99 03/22 602-23-81-5921-316 00362683 5 Invoice CODE BOOK 08/31/2021 10.99 03/22 603-23-81-5921-316

20

Description Invoice Date GL Account Invoice Seq Type Total Cost Period Total 00362683: 175.88 Total MUNICIPAL CODE CORPORATION (6588): 175.88 **MUNICIPAL SUPPLY, INC. (672)** 0810401-IN 1 Invoice 1 = 6"x15" REPAIR CLAMP 09/10/2021 224.31 03/22 602-23-62-5662-318 Total 0810401-IN: 224.31 Total MUNICIPAL SUPPLY, INC. (672): 224.31 NCL OF WISCONSIN, INC. (687) 459085 LAB SUPPLIES & CHEMICALS 08/26/2021 222.17 03/22 603-23-70-5642-319 1 Invoice Total 459085: 222.17 Total NCL OF WISCONSIN, INC. (687): 222.17 **NORTH CENTRAL CHIROPRACTIC (7026)** 090821 PRE-EMPLOYMENT TESTING 09/08/2021 204-23-30-5310-212 1 Invoice 25.00 03/22 090821 PRE-EMPLOYMENT TESTING 09/08/2021 2 Invoice 25.00 03/22 601-23-52-5923-212 Total 090821: 50.00 Total NORTH CENTRAL CHIROPRACTIC (7026): 50.00 **NORTH CENTRAL TURF, INC. (703)** 5 T 1" RIVER ROCK & 10 ROLLS OF STRAW (08/27/2021 9487 1 Invoice 610 00 03/22 204-23-30-5330-318 Total 9487: 610.00 Total NORTH CENTRAL TURF, INC. (703): 610.00 **NORTH IOWA MUNICIPAL ELECTRIC (705)** 5515 1 Invoice PROPERTY TAXES - 1ST HALF 2021 09/01/2021 14,190.00 03/22 601-23-51-5566-299 Total 5515: 14,190.00 Total NORTH IOWA MUNICIPAL ELECTRIC (705): 14,190.00 P & P ELECTRIC (2978) POOL MOTOR REPAIR 14233 1 Invoice 07/21/2021 181.75 03/22 100-22-42-5233-299 Total 14233: 181.75 14267 1 Invoice ADAPTERS & COUPLING - W TWIN 08/04/2021 32.40 03/22 100-22-42-5210-880 Total 14267: 32.40 Total P & P ELECTRIC (2978): 214.15 PERGANDE, KRISTIN (7371) **ENERGY EFFICIENCY REBATE** 09/01/2021 75.00 03/22 090121 1 Invoice 601-23-36-5930-979 090121 2 Invoice **ENERGY EFFICIENCY REBATE** 09/01/2021 75.00 03/22 601-23-36-5930-979 090121 3 Invoice **ENERGY EFFECIENCY REBATE** 09/01/2021 50.00 03/22 601-23-36-5930-979 090121 4 Invoice **ENERGY EFFICIENCY REBATE** 09/01/2021 50.00 03/22 601-23-36-5930-979 090121 CORN BELT A/C REBATE 09/01/2021 100.00 03/22 601-23-53-5930-979 5 Invoice

			Input Dates: 9/8	/2021 - 9/20/2021				Sep 16, 2021 05:17PN
Invoice	Seq	Туре	Description	Invoice Date	Total Cost	Period	GL Account	
090121	6	Invoice	CORN BELT A/C (MINI-SPLIT) REBATE	09/01/2021	100.00	03/22	601-23-53-5930-979	
Total 090121:					450.00			
Total PERGAN	DE, I	KRISTIN (73	371):		450.00			
0127295-IN+		Invoice	, INC (7291) BENCH - CLIFF & DOROTHY HAYES	07/14/2021	450.00	03/22	534-23-42-5221-318	
Total 0127295-	IN+:				450.00			
Total PLASTIC	REC	YCLING/IO	WA FALLS, INC (7291):		450.00			
DI FACANT UILL (24	cc)							
990721	-	Invoice	STREET LIGHTS/PH LINE/VIRGINIA PKWY	09/07/2021	365.12	03/22	100-21-30-5160-233	
Total 090721:					365.12			
Total PLEASAN	νт н	ILL (2166):			365.12			
PLYMOUTH COUNT	v tp	EASHDED A	(762)					
9933000 202		Invoice	NEAL #4-HINTON LINE EXCISE TAX	09/13/2021	42.00	03/22	601-23-51-5566-299	
Total 9933000	2021	/2022:			42.00			
Total PLYMOU	TH C	OUNTY TR	EASURER (762):		42.00			
PRAIRIE ENERGY C	000	EDATIVE (7	769)					
090921		Invoice	AIRPORT ELECTRICITY/FIVE METERS	09/09/2021	723.84	03/22	205-23-45-5372-237	
Total 090921:					723.84			
Total PRAIRIE	ENE	RGY COOP	PERATIVE (768):		723.84			
PRINTING SERVICE	S IN	C (1130)						
694008-0		Invoice	MISC OFFICE SUPPLIES	08/19/2021	9.73	03/22	100-24-14-5435-316	
694008-0	2	Invoice	MISC OFFICE SUPPLIES	08/19/2021	70.26	03/22	601-23-80-5921-316	
694008-0	3	Invoice	MISC OFFICE SUPPLIES	08/19/2021	21.62	03/22	602-23-80-5921-316	
694008-0	4	Invoice	MISC OFFICE SUPPLIES	08/19/2021	6.48	03/22	603-23-80-5921-316	
Total 694008-0	:				108.09			
694008-1	1	Invoice	CORRECTION TAPE	08/26/2021	2.11	03/22	100-24-14-5435-316	
694008-1		Invoice	CORRECTION TAPE	08/26/2021		03/22	601-23-80-5921-316	
694008-1		Invoice	CORRECTION TAPE	08/26/2021		03/22	602-23-80-5921-316	
694008-1		Invoice	CORRECTION TAPE	08/26/2021		03/22	603-23-80-5921-316	
Total 694008-1	:				23.39			
694014-0	1	Invoice	ADDING MACHINE PAPER ROLLS	08/19/2021	15.72	03/22	100-24-14-5435-316	
694014-0		Invoice	ADDING MACHINE PAPER ROLLS	08/19/2021	113.57		601-23-80-5921-316	
694014-0		Invoice	ADDING MACHINE PAPER ROLLS	08/19/2021		03/22	602-23-80-5921-316	
694014-0		Invoice	ADDING MACHINE PAPER ROLLS	08/19/2021		03/22	603-23-80-5921-316	
Total 694014-0	:				174.72			
Total PRINTING	G SE	RVICES, IN	IC. (1130):		306.20			

Page: 22

	SIER			Invoice Register Input Dates: 9/8/2	· ·				Page: 23 Sep 16, 2021 05:17PM
Invoice	e	Seq	Туре	Description	Invoice Date	Total Cost	Period	GL Account	<u> </u>
RASCH CONST			NC. (6999) Invoice	2021 SECOND ST RECONST PYMT#6 (8/1/21-	08/30/2021	495,033.70	03/22	536-23-30-5310-299	
Total 119	.0463	3.01A #6	6:			495,033.70			
Total RAS	SCH (CONST	RUCTION,	INC. (6999):		495,033.70			
RDG PLANNIN	G & E 3885		I (5320) Invoice	SVCS/TRAIN DEPOT RESTORATION	07/31/2021	1,674.91	03/22	534-23-42-5221-212	
Total 488	85:					1,674.91			
Total RD	G PLA	ANNING	G & DESIGN	N (5320):		1,674.91			
REEVES CO., I	NC. (9		Invoice	NAME PIN/YEARS SVC ATTACHMENT	08/25/2021	49.79	03/22	100-21-21-5110-312	
Total 430	614:					49.79			
Total REI	EVES	CO., IN	NC. (5640):			49.79			
RICOH USA, IN 105086	-	-	Invoice	COPY MACHINE LEASE/PD	06/16/2021	98.43	03/22	100-21-21-5110-225	
Total 105	0863	19:				98.43			
105186	6463	1 I	Invoice	COPY MACHINE LEASE/PD	07/16/2021	105.84	03/22	100-21-21-5110-225	
Total 105	1864	63:				105.84			
105282	2659	1 I	Invoice	COPY MACHINE LEASE/PD	08/17/2021	105.84	03/22	100-21-21-5110-225	
Total 105	2826	59:				105.84			
Total RIC	OH U	ISA, IN	C. (4831):			310.11			
RICOH USA, IN 5062300			GO (7322) Invoice	COPY CHARGES	07/01/2021	76.72	03/22	100-21-21-5110-225	
Total 506	23008	301:				76.72			
5062722	2939	1 I	Invoice	COPY CHARGES	09/01/2021	68.61	03/22	100-21-21-5110-225	
Total 506	2722	939:				68.61			
Total RIC	OH U	ISA, IN	C CHICA	GO (7322):		145.33			
SNYDER & AS 119.0463. 119.0463.	.01-	1 I	2951) Invoice Invoice	ENG - 2020 2nd ST RECON PROJ# 119.0463.0 ENG - 2021 2nd ST RECON PROJ# 119.0463.0		1,055.57 29,038.78		536-23-30-5310-212 536-23-30-5310-212	
Total 119	.0463	.01-21:				30,094.35			
120.0363 120.0363			Invoice Invoice	ENG - EDGEWOOD WATER MAIN LOOP PRO ENG - 2020 WATERMAIN REPAIR PROJECT 1	08/31/2021 08/31/2021	3,771.00 3,656.15		602-23-62-5673-870 602-23-62-5673-870	
Total 120	.0363	3.01-13:				7,427.15			

Page: 23

Invoice Seq Type Description Invoice Date Total Cost Period GL Account 121.0372.01-1 Invoice ENG - 2021 HMA ST IMPROVEMENTS PROJE 08/31/2021 4,446.99 03/22 525-23-30-5310-212 Total 121.0372.01-4: 4,446.99 Total SNYDER & ASSOCIATES (2951): 41,968.49 STATE HYGIENIC LABORATORY (423) 216414 WASTEWATER TESTING 08/31/2021 1 Invoice 782.00 03/22 603-23-70-5923-212 Total 216414: 782.00 216415 1 Invoice WATER PLANT TESTING 08/31/2021 251.50 03/22 602-23-61-5642-299 Total 216415: 251.50 Total STATE HYGIENIC LABORATORY (423): 1,033.50 STEIN HEATING & COOLING, INC. (5576) 94.04 03/22 12110 1 Invoice PUBLIC RESTROOM REPAIRS 09/08/2021 100-24-36-5480-226 12110 PUBLIC RESTROOM REPAIRS 09/08/2021 67 17 03/22 601-23-36-5480-226 2 Invoice 12110 PUBLIC RESTROOM REPAIRS 09/08/2021 53.74 03/22 3 Invoice 602-23-36-5480-226 09/08/2021 12110 4 Invoice PUBLIC RESTROOM REPAIRS 53.73 03/22 603-23-36-5480-226 Total 12110: 268.68 Total STEIN HEATING & COOLING, INC. (5576): 268.68 **SURVEYING & MAPPING, LLC (7245)** 1 Invoice SUPPORT SERVICES/INSP DEPT 07/13/2021 100-21-18-5190-212 13031 70.00 03/22 Total 13031: 70.00 13194R 1 Invoice TROUBLESHOOTING/INSP DEPT 09/13/2021 140.00 03/22 100-21-18-5190-212 Total 13194R: 140.00 Total SURVEYING & MAPPING, LLC (7245): 210.00 THE TILE PROS, INC. (2701) WO-0304 1 Invoice UNABLE TO GET VISUAL, PIPES PLUGGED 09/01/2021 200.00 03/22 536-23-30-5310-299 Total WO-0304: 200.00 Total THE TILE PROS, INC. (2701): 200.00 THE TRASHMAN, LLC (943) 090121 **CURB RECYCLING - AUGUST 2021** 09/01/2021 13,027.64 03/22 100-23-30-5340-235 1 Invoice Total 090121: 13,027.64 699-2007 09/ 1 Invoice TRASH SERVICE/FUEL SURCHARGE 09/01/2021 26.95 03/22 100-24-36-5480-236 699-2007 09/ 2 Invoice TRASH SERVICE/FUEL SURCHARGE 09/01/2021 19.25 03/22 601-23-36-5480-236 699-2007 09/ 3 Invoice TRASH SERVICE/FUEL SURCHARGE 09/01/2021 15.40 03/22 602-23-36-5480-236 699-2007 09/ 4 Invoice TRASH SERVICE/FUEL SURCHARGE 09/01/2021 15.40 03/22 603-23-36-5480-236 699-2007 09/ 5 Invoice TRASH SERVICE/FUEL SURCHARGE 09/01/2021 77.00 03/22 100-22-42-5280-236 699-2007 09/ 6 Invoice TRASH SERVICE/FUEL SURCHARGE 09/01/2021 44.00 03/22 204-23-30-5310-236 699-2007 09/ 7 Invoice TRASH SERVICE/FUEL SURCHARGE 09/01/2021 16.50 03/22 100-21-22-5140-236 699-2007 09/ TRASH SERVICE/FUEL SURCHARGE 09/01/2021 100-22-42-5233-236 8 Invoice 77.00 03/22

		Input Dates: 9	9/8/2021 - 9/20/2021				Sep 16, 2021 05:17PM
Seq	Туре	Description	Invoice Date	Total Cost	Period	GL Account	
9	Invoice	TRASH SERVICE/FUEL SURCHARGE	09/01/2021	44.00	03/22	601-23-52-5588-236	
10	Invoice	TRASH SERVICE/FUEL SURCHARGE	09/01/2021	44.00	03/22	603-23-70-5642-236	
11	Invoice	TRASH SERVICE/FUEL SURCHARGE		44.00	03/22	100-22-42-5210-236	
		TRASH SERVICE/FUEL SURCHARGE	09/01/2021			205-23-45-5372-236	
7 09/0	1/21:			599.50			
1	Invoice	DROP BOX CHARGES/EXTRA SVC	09/01/2021	399.00	03/22	100-23-30-5340-235	
8 09/0	1/21:			399.00			
1	Invoice	CEMETERY/EXTRA SVC	09/01/2021	55.00	03/22	100-22-42-5210-236	
9 09/0	1/21:			55.00			
ASHM	AN, LLC (94	43):		14,081.14			
•	•	REPAIR RAM TRUCK	09/10/2021	1,497.56	03/22	100-21-21-5110-314	
BE:				1,497.56			
1	Invoice	REPAIR TAHOE	08/26/2021	2,148.45	03/22	100-21-21-5110-314	
95:				2,148.45			
AUTO	BODY (953	3):		3,646.01			
1	Invoice	POLICE TOUGHBOOKS SVC	08/22/2021	147.91	03/22	100-21-21-5110-230	
				147.91			
1	Invoice	PHONES/MGR & ASST MGR	08/22/2021	182.04	03/22	100-24-12-5430-230	
2	Invoice	PHONES/MGR & ASST MGR	08/22/2021	500.62	03/22	601-23-81-5921-230	
3	Invoice					602-23-81-5921-230	
		PHONES/MGR & ASST MGR	08/22/2021			603-23-81-5921-230	
:				910.22			
E (72	88):			1,058.13			
TIVE (979)						
1	Invoice	SHORT PAID INVOICE/GAS REPORT	09/13/2021	464.54	03/22	100-21-21-5110-315	
2	Invoice	SHORT PAID INVOICE/GAS REPORT	09/13/2021	28.31	03/22	100-21-22-5140-315	
3	Invoice	SHORT PAID INVOICE/GAS REPORT	09/13/2021	67.25	03/22	204-23-30-5310-315	
4	Invoice	SHORT PAID INVOICE/GAS REPORT	09/13/2021	31.85	03/22	603-23-70-5935-315	
5	Invoice	SHORT PAID INVOICE/GAS REPORT	09/13/2021	40.70	03/22	602-23-61-5935-315	
6	Invoice	SHORT PAID INVOICE/GAS REPORT	09/13/2021	92.02	03/22	601-23-52-5935-315	
	Invoice	SHORT PAID INVOICE/GAS REPORT	09/13/2021	20.35	03/22	601-23-80-5935-315	
7	IIIVOICE			20.35	03/22	602-23-80-5935-315	
	Invoice	SHORT PAID INVOICE/GAS REPORT	09/13/2021	20.55	00,22	002-20-00-0000-010	
8		SHORT PAID INVOICE/GAS REPORT SHORT PAID INVOICE/GAS REPORT	09/13/2021 09/13/2021		03/22	100-22-42-5233-315	
8 9	Invoice				03/22		
	9 10 11 12 13 14 7 09/0 1 1 8 09/0 1 1 1 1 2 1 3 3 4 1 1 1 2 1 3 3 4 1 1 1 2 2 3 3 4 1 2 2 3 3 4 1 2 2 3 3 4 1 2 2 3 3 4 1 2 2 3 3 4 1 2 2 3 3 4 1 2 2 3 3 3 4 1 2 2 3 3 3	9 Invoice 10 Invoice 11 Invoice 11 Invoice 12 Invoice 13 Invoice 14 Invoice 7 09/01/21: 1 Invoice 8 09/01/21: 1 Invoice 9 09/01/21: 1 Invoice 1 Invoice 1 Invoice 1 Invoice 1 Invoice 2 Invoice 3 Invoice 4 Invoice	Seq Type Description 9 Invoice TRASH SERVICE/FUEL SURCHARGE 10 Invoice TRASH SERVICE/FUEL SURCHARGE 11 Invoice TRASH SERVICE/FUEL SURCHARGE 12 Invoice TRASH SERVICE/FUEL SURCHARGE 13 Invoice TRASH SERVICE/FUEL SURCHARGE 14 Invoice TRASH SERVICE/FUEL SURCHARGE 16 Invoice TRASH SERVICE/FUEL SURCHARGE 17 09/01/21: 1 Invoice DROP BOX CHARGES/EXTRA SVC 18 09/01/21: 1 Invoice CEMETERY/EXTRA SVC 19 09/01/21: ASHMAN, LLC (943): 1 Invoice REPAIR RAM TRUCK SE: 1 Invoice REPAIR TAHOE 95: AUTO BODY (953): 1 Invoice PHONES/MGR & ASST MGR 2 Invoice PHONES/MGR & ASST MGR 3 Invoice PHONES/MGR & ASST MGR 4 Invoice PHONES/MGR & ASST MGR 5 Invoice PHONES/MGR & ASST MGR 6 Invoice PHONES/MGR & ASST MGR 7 Invoice PHONES/MGR & ASST MGR 8 Invoice PHONES/MGR & ASST MGR 9 Invoice PHONES/MGR & ASST MGR 1 Invoice PHONES/MGR & ASST MGR 1 Invoice PHONES/MGR & ASST MGR 1 Invoice PHONES/MGR & ASST MGR 2 Invoice PHONES/MGR & ASST MGR 3 Invoice PHONES/MGR & ASST MGR 4 Invoice PHONES/MGR & ASST MGR 5 Invoice PHONES/MGR & ASST MGR 6 Invoice PHONES/MGR & ASST MGR 7 Invoice PHONES/MGR & ASST MGR 8 Invoice PHONES/MGR & ASST MGR 9 Invoice PHONES/MGR & ASST MGR 1 Invoice PHONES/MGR & ASST MGR	9 Invoice TRASH SERVICE/FUEL SURCHARGE 09/01/2021 10 Invoice TRASH SERVICE/FUEL SURCHARGE 09/01/2021 11 Invoice TRASH SERVICE/FUEL SURCHARGE 09/01/2021 12 Invoice TRASH SERVICE/FUEL SURCHARGE 09/01/2021 13 Invoice TRASH SERVICE/FUEL SURCHARGE 09/01/2021 14 Invoice TRASH SERVICE/FUEL SURCHARGE 09/01/2021 14 Invoice TRASH SERVICE/FUEL SURCHARGE 09/01/2021 17 09/01/21: 1 Invoice DROP BOX CHARGES/EXTRA SVC 09/01/2021 20 09/01/21: 1 Invoice CEMETERY/EXTRA SVC 09/01/2021 20 09/01/21: ASHMAN, LLC (943): 1 Invoice REPAIR RAM TRUCK 09/10/2021 20 1 Invoice REPAIR TAHOE 08/26/2021 21 Invoice PHONES/MGR & ASST MGR 08/22/2021 22 Invoice PHONES/MGR & ASST MGR 08/22/2021 23 Invoice PHONES/MGR & ASST MGR 08/22/2021 24 Invoice PHONES/MGR & ASST MGR 08/22/2021 25 Invoice PHONES/MGR & ASST MGR 08/22/2021 26 Invoice SHORT PAID INVOICE/GAS REPORT 09/13/2021 27 Invoice SHORT PAID INVOICE/GAS REPORT 09/13/2021 28 Invoice SHORT PAID INVOICE/GAS REPORT 09/13/2021 31 Invoice SHORT PAID INVOICE/GAS REPORT 09/13/2021	Seq Type	Seq Type Description Invoice Date Total Cost Period	Seq

	Invoice	Seq	Туре	Description	Invoice Date	Total Cost	Period	GL Account	
	007522	1	Invoice	PROPANE FOR AIRPORT	07/02/2021	1,263.50	03/22	205-23-45-5372-234	
	Total 007522:					1,263.50			
	007523	1	Invoice	PROPANE FOR AIRPORT	07/02/2021	266.13	03/22	205-23-45-5372-234	
	Total 007523:					266.13			
	007524	1	Invoice	PROPANE FOR AIRPORT	07/02/2021	332.37	03/22	205-23-45-5372-234	
	Total 007524:					332.37			
	07363	1	Invoice	GAS REPORT	08/06/2021	1,420.13	03/22	100-21-21-5110-315	
	07363	2	Invoice	GAS REPORT	08/06/2021	50.31	03/22	100-21-22-5140-315	
	07363	3	Invoice	GAS REPORT	08/06/2021	390.64		204-23-30-5310-315	
	07363		Invoice	GAS REPORT	08/06/2021	141.17		603-23-70-5935-315	
	07363		Invoice	GAS REPORT	08/06/2021	121.66		602-23-61-5935-315	
	07363		Invoice	GAS REPORT	08/06/2021		03/22	100-21-18-5190-315	
	07363		Invoice	GAS REPORT	08/06/2021	290.55		601-23-52-5935-315	
	07363		Invoice	GAS REPORT	08/06/2021		03/22	601-23-80-5935-315	
	07363		Invoice	GAS REPORT	08/06/2021		03/22	602-23-80-5935-315	
	07363		Invoice	GAS REPORT	08/06/2021		03/22	100-22-42-5233-315	
	07363		Invoice	GAS REPORT	08/06/2021	196.61		100-22-42-5210-315	
	07363		Invoice	GAS REPORT	08/06/2021	196.61		100-23-42-5371-315	
	07363	13	Invoice	GAS REPORT	08/06/2021	228.62	03/22	100-24-14-5435-315	
	Total 07363:					3,345.05			
	07416	1	Invoice	GAS REPORT	08/17/2021	920.44	03/22	100-21-21-5110-315	
	07416	2	Invoice	GAS REPORT	08/17/2021	56.18	03/22	100-21-22-5140-315	
	07416	3	Invoice	GAS REPORT	08/17/2021	288.64	03/22	204-23-30-5310-315	
	07416	4	Invoice	GAS REPORT	08/17/2021	35.26	03/22	603-23-70-5935-315	
	07416	5	Invoice	GAS REPORT	08/17/2021	114.23		602-23-61-5935-315	
	07416		Invoice	GAS REPORT	08/17/2021	258.79		601-23-52-5935-315	
	07416		Invoice	GAS REPORT	08/17/2021		03/22	601-23-80-5935-315	
	07416		Invoice	GAS REPORT	08/17/2021		03/22	602-23-80-5935-315	
	07416		Invoice	GAS REPORT	08/17/2021	5.64		100-22-42-5233-315	
					08/17/2021				
	07416		Invoice	GAS REPORT		267.25		100-22-42-5210-315	
	07416		Invoice	GAS REPORT	08/17/2021	267.25		100-23-42-5371-315	
	07416	12	Invoice	GAS REPORT	08/17/2021	221.38	03/22	100-24-14-5435-315	
	Total 07416:					2,516.86			
	07417	1	Invoice	GAS REPORT	08/17/2021	242.30	03/22	100-21-22-5140-315	
	07417		Invoice	GAS REPORT	08/17/2021	1,173.55		204-23-30-5310-315	
	07417		Invoice	GAS REPORT	08/17/2021		03/22	602-23-61-5935-315	
	07417		Invoice	GAS REPORT	08/17/2021	643.98		601-23-52-5935-315	
	07417		Invoice	GAS REPORT	08/17/2021		03/22	100-22-42-5210-315	
					08/17/2021		03/22	100-23-42-5371-315	
	07417 07417		Invoice Invoice	GAS REPORT GAS REPORT	08/17/2021	689.47		100-23-42-5371-315	
	Total 07417:					2,839.85			
	Total UNITED	COOF	PERATIVE	(979):		11,448.70			
VAN	176521		IPANY (145 Invoice	55) (1) 55-gal DRUM OF MOSQUITO SPRAY	08/31/2021	1,430.00	03/22	100-22-30-5230-318	

				12021 - 912012021			
Invoice	Seq	Туре	Description	Invoice Date	Total Cost	Period	GL Account
Total 176521:					1,430.00		
Total VAN DIE	ST SU	PPLY CON	MPANY (1455):		1,430.00		
N-HOF TRUCKIN	G. INC	. (2655)					
5840		Invoice	FREIGHT ON LIME 8/26/21 - 25.83T	08/26/2021	2,368.37	03/22	602-23-61-5921-221
Total 5840:					2,368.37		
Total VAN-HO	TRU	CKING, IN	C. (2655):		2,368.37		
RCO (7276)			HOOF CHANK	07/00/0004	00.70	00/00	004 00 50 5500 040
448892A		Invoice	HOSE SHANK	07/29/2021		03/22	601-23-52-5588-318
Total 448892A					39.72		
Total VARCO (7276):				39.72		
ATCHGUARD, INC ACCINV0032		3) Invoice	WIFI ACCESS POINT	08/26/2021	265.00	03/22	100-21-21-5110-227
Total ACCINV	03251	5:			265.00		
ADVREP216	1	Invoice	WIFI CHARGING RADIO BASE/BATTERY KIT	08/16/2021	165.00	03/22	100-21-21-5110-227
Total ADVREP	216969	9:			165.00		
Total WATCHO	SUARE), INC. (640	03):		430.00		
AD - CHAMBER							
090221		Invoice	1ST HALF FY22 ALLOCATION	09/02/2021	10,000.00	03/22	601-23-36-5930-213
Total 090221:					10,000.00		
Total WCAD -	CHAM	BER OF C	OMMERCE (3486):		10,000.00		
BSTER CITY TRI				00/40/0004	0.00	00/00	000 00 04 5040 040
155387	1	Invoice	3V BATTERY	08/19/2021		03/22	602-23-61-5642-318
Total 155387:					3.29		
155588	1	Invoice	PVC PIPE - COURTHOUSE BASEMENT	08/27/2021	4.49	03/22	100-22-42-5221-318
Total 155588:					4.49		
155613	1	Invoice	UPS SHIPPING FEE	08/30/2021	18.97	03/22	602-23-61-5921-221
Total 155613:					18.97		
155724	1	Invoice	AIR FILTER	09/03/2021	34.99	03/22	601-23-52-5588-318
Total 155724:					34.99		
155840	1	Invoice	1.5" & 2" ANGLE BRUSHES	09/09/2021	28.98	03/22	602-23-61-5642-318

Invoice Seq Type 155920 1 Invoice P Total 155920: Total WEBSTER CITY TRUE VALU	Description AINT FOR WATER PLANT RAILING	Invoice Date 09/13/2021	Total Cost	Period	GL Account
Total 155920:	AINT FOR WATER PLANT RAILING	09/13/2021			
			61.97	03/22	602-23-61-5642-318
Total WEBSTER CITY TRUE VALU			61.97		
	E (2155):		152.69		
WEDGED GITY VETERINARY OF INIO	1000				
WEBSTER CITY VETERINARY CLINIC (1 454975 1 Invoice 2	ND QTR 2021 DOG POUND FEES	08/03/2021	1,250.00	03/22	100-22-21-5240-299
Total 454975:			1,250.00		
Total WEBSTER CITY VETERINAR	Y CLINIC (1030):		1,250.00		
WEBSTER COUNTY TREASURER (1031	1				
	EHIGH TO WEBSTER LINE TAXES	09/13/2021	1,871.00	03/22	601-23-51-5566-299
Total PARCEL 3342 2021-2022:			1,871.00		
Total WEBSTER COUNTY TREASL	JRER (1031):		1,871.00		
WESCO DISTRIBUTION (1038)					
	RASH PUMP (budgeted 20/21)	08/19/2021	2,213.00	03/22	602-23-62-5662-311
Total 840671:			2,213.00		
Total WESCO DISTRIBUTION (103	8):		2,213.00		
WOLFGRAM, JOE (5604)					
	E REBATE/1426 FIRST STREET/COMPLETE	08/02/2021	27.88	03/22	601-23-36-5930-979
Total 080221:			27.88		
081421 1 Invoice E	E REBATE/1401 RIVER STREET	08/14/2021	34.10	03/22	601-23-36-5930-979
081421 2 Invoice E	E REBATE/1401 RIVER STREET	08/14/2021	94.67	03/22	601-23-36-5930-979
081421 3 Invoice E	E REBATE/1401 RIVER STREET	08/14/2021	48.02	03/22	601-23-36-5930-979
081421 4 Invoice C	B LED LIGHTING REBATE/1401 RIVER	08/14/2021	48.00	03/22	601-23-53-5930-979
Total 081421:			224.79		
08152021 1 Invoice E	E REBATE/1541 2ND STREET	08/15/2021	120.06	03/22	601-23-36-5930-979
08152021 2 Invoice C	B LED LIGHTING REBATE/1541 2ND STREE	08/15/2021	120.00	03/22	601-23-53-5930-979
Total 08152021:			240.06		
081521 1 Invoice E	E REBATE/1712 2ND STREET	08/15/2021	168.08	03/22	601-23-36-5930-979
081521 2 Invoice C	B LED LIGHTING REBATE/1712 2ND STREE	08/15/2021	168.00	03/22	601-23-53-5930-979
Total 081521:			336.08		
Total WOLFGRAM, JOE (5604):			828.81		
WOODBURY COUNTY TREASURER (10	53)				
•	IEAL #4 EXCISE TAX - WOODBURY CO.	09/13/2021	34,133.00	03/22	601-23-51-5566-299
Total PARCEL 3342 2021/2022:			34,133.00		
Total WOODBURY COUNTY TREA	SURER (1053):		34,133.00		

CITY OF WEBSTER CITY Invoice Register - Webster City

Input Dates: 9/8/2021 - 9/20/2021

Page: 28

Sep 16, 2021 05:17PM

Invoice	Seq	Туре	Description	Invoice Date	Total Cost	Period	GL Account
OLSTOCK MUT	UAL T	ELEPHONE	E ASN (1054)				
INV 7 - 09/01	1	Invoice	TESTING/SPLICING FIBER	09/01/2021	18.00	03/22	100-24-16-5420-215
INV 7 - 09/01	2	Invoice	TESTING/SPLICING FIBER	09/01/2021	66.00	03/22	601-24-16-5930-215
INV 7 - 09/01	3	Invoice	TESTING/SPLICING FIBER	09/01/2021	18.00	03/22	602-24-16-5930-215
INV 7 - 09/01	4	Invoice	TESTING/SPLICING FIBER	09/01/2021	18.00	03/22	603-24-16-5930-215
Total INV 7 -	09/01/2	1:			120.00		
Total WOOLS	втоск	MUTUAL T	ELEPHONE ASN (1054):		120.00		
RIGHT COUNTY	TREAS	URER (105	58)				
9918000 202	1	Invoice	EAGLE GROVE TROY LINE EXCISE TAX	09/13/2021	21.00	03/22	601-23-52-5930-299
Total 991800	0 2021/	2022:			21.00		
Total WRIGH	T COU	NTY TREAS	SURER (1058):		21.00		
GLER, INC. (10	71)						
IN000231564	1	Invoice	FUEL SHUT OFF SOLENOID - ST TK#26	09/01/2021	262.24	03/22	204-23-30-5310-314
Total IN0002	31564:				262.24		
Total ZIEGLE	R, INC	(1071):			262.24		
Total 09/20/2	021:				962,169.43		
Grand Totals					1,012,383.29		

Report GL Period Summary

GL Period Amount 03/22 1,012,383.29 Grand Totals: 1,012,383.29

Vendor number hash: 581209 1231382 Vendor number hash - split: Total number of invoices: 201 Total number of transactions: 464

Terms Description	Invoice Amount	Net Invoice Amount
Open Terms	1,012,383.29	1,012,383.29
Grand Totals:	1,012,383.29	1,012,383.29

FUND LIST TOTALS FOR BILLS SEPTEMBER 20th, 2021

<u>Account</u>	<u>Fund</u>	Total Amount
100	General	175,268.64
204	Road Use Tax Funds	8,292.53
205	Airport Fund	2,629.84
228	Low/Moderate Income Revolving	5,207.00
525	Street Improvement	4,446.99
534	Wilson Brewer Park Impr Project	1,133.79
536	2020 Second Street Reconstruction Project	525,382.05
601	Electric Utility	122,450.75
602	Water Utility	31,591.02
603	Sewer Fund	25,415.95
902	Medical/Flex	110,564.73
	Grand Total	1,012,383.29



MEMORANDUM

TO: Mayor and City Council

FROM: Daniel Ortiz-Hernandez, City Manager

Karla Wetzler, Planning Director

DATE: September 10, 2021

RE: Public Hearing for the disposal of City-owned property on Second Street

SUMMARY: A Public Hearing will be held for the disposal of city-owned property on Second Street to Susan E. Erickson.

PREVIOUS COUNCIL ACTION: On September 7, 2021, the City Council set September 20, 2021, at 6:05 p.m. as the date and time of the Public Hearing for this disposal.

BACKGROUND/DISCUSSION: When the City demolished the former Fuh's building, they also restored the common wall remaining on the Erickson building. Some of the concrete for the new footings is on the city-owned parcel. It was decided to deed 5' of the City property to Ms. Erickson for that reason as well as to have access to maintain that side of her building.

FINANCIAL IMPLICATIONS: N/A

RECOMMENDATION: Approve the disposal and authorize the Quit Claim Deed to Susan E. Erickson.

ALTERNATIVES: N/A

Prepared By: City of Webster City, P.O. Box 217, Webster City, Iowa 50595 515-832-9151

RESOLUTION NO. 2021 -

APPROVING THE DISPOSAL OF CITY-OWNED PROPERTY AND AUTHORIZING EXECUTION OF A QUIT CLAIM DEED CONVEYING THE CITY-OWNED PROPERTY LOCATED ON SECOND STREET TO SUSAN E. ERICKSON, WEBSTER CITY, IOWA.

WHEREAS, the City Council of the City of Webster City, Iowa, did hold a public hearing on the disposal of a city-owned parcel described as follows:

The West 5.00' of Lot 5, Block 91, West New Castle, now Webster City, Hamilton County, Iowa, except the South 8.00 feet, containing 620 sq. ft. and is subject to any and all easements, be they of record or not.

For the purpose of this survey the South line of said Block 91 was assumed to bear South 89°38'40" West.

WHEREAS, public notice was given as required by law and a public hearing was held on September 20, 2021, and no written or oral objections were presented to the proposed sale of the City owned property described above; and,

WHEREAS, this Council proposes to dispose of this parcel of land due to the repaired wall on the Erickson building encroaching on the City-owned property as well as area for maintenance of said wall.

NOW THEREFORE BE IT RESOLVED by the City Council of the City of Webster City, Iowa, that the disposal of said city-owned property is approved and that the Mayor and City Clerk are hereby authorized and directed to execute a Quit Claim Deed conveying the above-described property to Susan E. Erickson, Webster City, Iowa.

by both parties.	
Passed and adopted this 20 th day of Septe	ember, 2021.
	CITY OF WEBSTER CITY, IOWA
	John Hawkins, Mayor
ATTEST:	
Karyl K. Bonjour, City Clerk	

BE IT FURTHER RESOLVED that said Quit Claim Deed is approved upon execution

Return To: Susan E. Erickson, 607 2nd Street, Webster City, IA 50595 **Taxpayer:** Susan E. Erickson, 607 2nd Street, Webster City, IA 50595

Preparer: Zachary S. Chizek, 1620 Superior Street, Unit 1, Webster City, IA 50595, Phone:

515-832-2885



QUIT CLAIM DEED

For the consideration of One Dollar(s) and other valuable consideration, City of Webster City, a Municipal Corporation organized and existing under the laws of Iowa, does hereby Convey to Susan E. Erickson all our right, title, interest, estate, claim and demand in the following described real estate in Hamilton County, Iowa:

THE WEST 5.00' OF LOT 5, BLOCK 91, WEST NEW CASTLE, NOW WEBSTER CITY, HAMILTON COUNTY, IOWA, EXCEPT THE SOUTH 8.00 FEET, CONTAINING 620 SQ. FT. AND IS SUBJECT TO ANY AND ALL EASEMENTS, BE THEY OF RECORD OR NOT.

FOR THE PURPOSE OF THIS SURVEY THE SOUTH LINE OF SAID BLOCK 91 WAS ASSUMED TO BEAR SOUTH 89°38'40" WEST.

This deed is exempt according to Iowa Code 428A.2(6).

Each of the undersigned hereby relinquishes all rights of dower, homestead and distributive share in and to the real estate. Words and phrases herein, including acknowledgment hereof, shall be construed as in the singular or plural number, and as masculine or feminine gender, according to the context.

Dated:	
By: John Hawkins, Mayor	Karyl Bonjour, City Clerk
City of Webster City	City of Webster City
An Iowa Municipal Corporation	An Iowa Municipal Corporation
STATE OF IOWA, COUNTY OF HAM	ILTON
This record was acknowledged be	fore me on, by John
Hawkins, as Mayor, of City of Webster C of Webster City, Iowa.	ity, Iowa, and by Karyl Bonjour, as City Clerk, of City
	Signature of Notary Public



MEMORANDUM

TO: Mayor and City Council

FROM: Daniel Ortiz-Hernandez, City Manager

Karla Wetzler, Planning Director

DATE: September 14, 2021

RE: Commitment of Matching Funds for the Heart of Iowa Regional Housing Trust

Fund

SUMMARY: The City has been a part of this Housing Trust Fund for 3 years now. It is time to commit to matching funds for 2022.

PREVIOUS COUNCIL ACTION: On September 8, 2020, the City Council approved to provide matching funds in the amount of \$8,000 to this program.

BACKGROUND/DISCUSSION: This has proven to be a worthwhile program for our residents in Hamilton County and Webster City, in particular. Roofs have been installed, furnaces have been installed, electric has been updated, and a sanitary sewer has been replaced.

In FY 2022, loan money has increased from the State, but the match is only required on the first 60% of the \$275,529. So, the total match for the region went down from \$52,935 to \$41,329. This year is a win! However, the Iowa Finance Authority has told us that the percentage will continue to creep up every year from now on until the original 25% match is realized.

FINANCIAL IMPLICATIONS: This match comes from the LMI funds created from the residential TIF set asides.

RECOMMENDATION: Approve the \$7,000 match for FY 2022 via the attached resolution.

RESOLUTION NO. 2021 -

A RESOLUTION TO APPROVE THE COMMITMENT OF MATCHING FUNDS FOR AN APPLICATION FOR FUNDING TO THE IOWA FINANCE AUTHORITY IN SUPPORT OF THE HEART OF IOWA REGIONAL HOUSING TRUST FUND

WHEREAS, the development and preservation of affordable housing for low-income Iowans is a priority for Webster City; and,

WHEREAS, it is important for the area's communities and counties to collaborate to address this issue; and,

WHEREAS, Webster City understands that opportunities exist to secure resources to address the various housing needs in our region through the establishment of a regional housing trust fund; and,

WHEREAS, in 2018 Webster and Hamilton Counties collaborated to create the Heart of Iowa Regional Housing Trust Fund (HIRHTF), whose general mission and purpose is to address the affordable housing needs within the region through coordination and long-term planning; and,

WHEREAS, the HIRHTF, having been certified by the Iowa Finance Authority (IFA), is now eligible to apply for grant funding annually; and,

WHEREAS, the HIRHTF intends to apply for the maximum IFA allocation for the 2022 application process, in the amount of \$275,529; and,

WHEREAS, the grant application requires a 25% match on the first 60% of the total amount requested from the fund and 0% match on the remaining 40%, which must be committed prior to the submission of the application; and,

WHEREAS, participating cities and communities within Webster and Hamilton Counties are required to contribute toward the match requirement, based on the funds distributed within their jurisdiction; and,

WHEREAS, Webster City has agreed to provide up to \$7,000.00 of the match requirement for this application, to be used within the boundaries of Webster City.

NOW THEREFORE BE IT RESOLVED that the City of Webster City does hereby commit a maximum of \$7,000 from the Low-Moderate Income Set-Aside fund, derived from the Housing TIF District, as match for an application being submitted to the Iowa Finance Authority by the HIRHTF.

Be It Further Resolved that committed matching funds will only be used on projects completed within the City of Webster City and for incidental costs associated with the administration of the HIRHTF.

PASSED AND APPROVED this 20th day of September, 2021.

Ayes:			
Nays:Other:			
		City of Webster City, Iowa	
	By:		
		John Hawkins, Mayor Webster City, City Council	
ATTECT		Webster City, City Council	
ATTEST:			
Karyl Bonjour, City Clerk			
Webster City			



MEMORANDUM

TO: Mayor and City Council

FROM: Daniel Ortiz-Hernandez, City Manager

Larry Flaws, Recreation & Public Grounds Director

DATE: September 14, 2021

RE: Additional (Mold) Hazardous Material Remediation for Historic Train Depot

SUMMARY: Mustang Disaster Cleanup Company started at the Train Depot on Monday, September 13th, 2021, during the mold remediation the workers discovered the findings of excess mold in the rafters, behind the sheetrock walls. Originally the work order was to remove 4 foot up on the drywalls, after tearing out that portion of the walls it was apparent that mold was all the way up the walls and on the vertical studs as well. After looking closer and separating some of the artifacts (54 paintings, Native American collection, historic war uniforms, 1886 baby carriage, and many other artifacts stored in boxes) in the south room area is contaminated as well and will need piece by piece remediation, this room has no drywall, but everything in that area is partially or all contaminated in hazardous mold that will need to be done by hand, including HEPA vacuuming, anti-microbial treatment. As a result of the findings upon tear out and removal, Mustang Disaster has requested a change order to complete the project to insure that all off the newly discovered mold can be removed as needed.

Also, the Disaster Company gave an additional estimate (option) to paint all of the cement block walls after the removal of all the drywall in the basement, to help insure or help prevent the Mold from coming back.

PREVIOUS COUNCIL ACTION:

June 19, 2021 approved an estimate of 15,146.14 from Mustang Disaster Clean Up, Ellsworth, IA, for Mold Remediation at the Historic Train Depot and 1st Hamilton County Courthouse

BACKGROUND/DISCUSSION:

In March, 2021 the City Council approved to replace the existing furnace that was eliminated in 2012 for budget savings. The \$15,000 investment will have climate control to help preserve the building and its artifacts. That project is on hold until all of the mold remediation is completed and City Staff will finish this project soon after the mold is taken care of.

FINANCIAL IMPLICATIONS:

Additional \$11,138.62 for the new findings removal of Hazardous Mold Additional Option: \$2326.56 Painting of the cement block walls in the Depot basement

RECOMMENDATION:

I recommend the City Council approve the additional fees to eliminate all of the Hazardous Mold in the Depot basement and also approve of the painting option, with an anti-microbial special paint to seal the walls help prevent and preserve the Historic building and its artifacts and to eliminate any health concerns it could cause to humans in the future.

ALTERNATIVES:

Alternative options are limited but may include not approving painting option, and or reducing the amount of items to be cleaned by reducing the number of items in inventory.

ATTACHEMENT:

Brief description of the additional cost provided by: Spencer Downey, General Manager Mustang Disaster Cleanup Ellsworth, Ia.



Wilson Brewer Train Depot Mold Restoration - UPDATE

3 messages

Spencer Downey <spencer@mustangdisastercleanup.com>
To: Larry Flaws <larry_flaws@webstercity.com>
Cc: Jared Watson <jared@mustangdisastercleanup.com>

Fri, Sep 10, 2021 at 12:47 PM

Dear Larry,

I have attached the following documents:

- Updated Estimate Including the finding of excess mold in the rafters as well as higher up the wall past the original
 4 foot. Further the additional room on the south side of the Train Depot with many salvageable items needed
 cleaned. No drywall will need to be removed as it is all cinder blocks and those can be HEPA vacuumed and
 cleaned directly.
- Estimate of painting the basement brick walls Once we are done with the remediation. We use an anti-microbial paint which will help to cover up staining from the mold sitting on the paint as well as resist mold growing on it.
- Encircle -
 - Pictures of "South Room" in Train depot. More will be added once we begin remediation of this area. For the time being this room has been quarantined off as we work on the north half of the depot.
 - All 54 paintings located in the north half of the basement with their pictures as well as a list I made to keep track of each one of the paintings. All have been cleaned and stored per our discussion in the upstairs of the train depot.
 - Additional mold Document captures the extent of mold damage behind the drywall.

As we and others have talked about over the last couple of days it was suspected there could be a large amount of mold behind the drywall as the vertical lines on the plastic (behind the drywall) were a good indicator the water intrusion is coming from above and trickling down the walls thus creating the perfect environment for mold to grow. After further assessment of the south room of the complex it was obvious the mold has spread throughout the entire basement as we found mold growing all throughout this room and I have updated the estimate to reflect this. With the sheer amount of small and large salvageable historical items, we will need to hand clean all items to ensure any mold spores (living/dead) have been removed from them and the basement as a hole.

Overall, the increased amount of this project will be \$11,138.62.

Please let me know if there are any other questions on this.

Thank you and have a good weekend!

Spencer M. Downey | General Manager - Central Iowa

Mustang Disaster CleanUp

P.O. Box 313 | Ellsworth, IA 50075 |

C: (515) 338-0113 | O: (515) 620-3772 |



Ellsworth Iowa

Office Phone: 515-620-3772

Email: imustangdisastercleanup@gmail.com

Tax ID: 46-2420143

Client: Wilson Brewer Park Museum - Depot/Courthouse

Property: 220 Ohio Street

Webster City, IA 50595

Operator: IMUSTANG

Estimator: Spencer Downey Business: (515) 338-0113

Position: General Manager E-mail: spencer@mustangdisasterclea

Cellular: (515) 832-9193

Company: Mustang Disaster CleanUp nup.com

Type of Estimate: Mold

Date Entered: 6/29/2021 Date Assigned: 6/28/2021

Price List: IAFD8X_JUN21

Labor Efficiency: Restoration/Service/Remodel

Estimate: ADDITIONS



Ellsworth Iowa

Office Phone: 515-620-3772

Email: imustangdisastercleanup@gmail.com

Tax ID: 46-2420143

ADDITIONS Depot Basement

Basement				Height: 8'
DESCRIPTION	Q	TY	UNIT PRICE	TOTAL
1. Equipment setup, take down, and monitoring (hourly charge)	5.00 HR	R @	52.06 =	260.30
2. Apply anti-microbial agent to more than the walls and ceiling	4,107.64 SF	F @	0.25 =	1,026.91
3. Negative air fan/Air scrubber (24 hr period) - No monit.	5.00 DA	A @	70.00 =	350.00
4. Remove wet suspended ceiling tile and bag for disposal	1,291.82 SF	F @	0.40 =	516.73
5. Tear out and bag wet insulation	1,407.00 SF	F @	0.77 =	1,083.39
6. HEPA Vacuuming - Detailed - (PER SF)	4,107.64 SF	F @	0.64 =	2,628.89
7. Cleaning Technician - per hour	120.00 HR	R @	38.84 =	4,660.80
This is for HEPA cleaning/sterilizing, wiping all salvageable contents, and	d ceilings, walls,	and fl	oor.	
8. Deodorize building - Ozone treatment	10,334.56 CF	F @	0.03 =	310.04
9. Dehumidifier (per 24 hour period) - No monitoring	5.00 EA	A @	57.55 =	287.75
1 Dehumidifier for 5 days.				
10. Air mover (per 24 hour period) - No monitoring	3.00 EA	A @	26.50 =	79.50
Needed to circulate Ozone throughout the area.				
11. Add for personal protective equipment (hazardous cleanup)	3.00 EA	A @	13.53 =	40.59
12. Respirator cartridge - HEPA & vapor & gas (per pair)	3.00 EA	A @	37.70 =	113.10
13. Tear out wet drywall, no bagging - Cat 3	1,524.00 SF	F @	1.05 =	1,600.20
All drywall and Plastic behind drywall including furrow strips removed.				
14. Add for HEPA filter (for neg. air machine/vacuum - Large)	1.00 EA	4 @	294.48 =	294.48

South Bathroom				Height: 8'
DESCRIPTION		QTY	UNIT PRICE	TOTAL
15. HEPA Vacuuming - Detailed - (PER SF)	165.33	SF@	0.64 =	105.81
16. Remove wet suspended ceiling tile and bag for disposal	25.33	SF@	0.40 =	10.13
17. Apply anti-microbial agent to the walls	165.33	SF @	0.25 =	41.33

Storage Area/Room			Height: 8'
DESCRIPTION	QT	UNIT PRICE	TOTAL
18. HEPA Vacuuming - Detailed - (PER SF)	150.67 SF @	0.64 =	96.43
19. Apply anti-microbial agent to the walls	150.67 SF @	0.25 =	37.67

ADDITIONS 9/10/2021 Page: 2



Ellsworth Iowa

Office Phone: 515-620-3772

Email: imustangdisastercleanup@gmail.com

Tax ID: 46-2420143

North Bathroom				Height: 8'
DESCRIPTION		QTY	UNIT PRICE	TOTAL
20. HEPA Vacuuming - Detailed - (PER SF)	168.00	SF @	0.64 =	107.52
21. Remove wet suspended ceiling tile and bag for disposal	26.39	SF@	0.40 =	10.56
22. Apply anti-microbial agent to the walls	168.00	SF@	0.25 =	42.00

South Room

South Room			Height: 8'
DESCRIPTION	QTY	UNIT PRICE	TOTAL
23. HEPA Vacuuming - Detailed - (PER SF)	2,552.00 SF @	0.64 =	1,633.28
24. Remove wet suspended ceiling tile and bag for disposal	708.00 SF@	0.40 =	283.20
25. Apply anti-microbial agent to more than the floor	2,552.00 SF @	0.25 =	638.00
26. Add for personal protective equipment (hazardous cleanup)	6.00 EA @	13.53 =	81.18
27. Respirator cartridge - HEPA & vapor & gas (per pair)	2.00 EA@	37.70 =	75.40
28. Tear out and bag wet insulation	708.00 SF@	0.77 =	545.16
29. Add for HEPA filter (for neg. air machine/vacuum - Large)	1.00 EA @	294.48 =	294.48
30. Cleaning Technician - per hour	120.00 HR @	38.84 =	4,660.80
This is for HEPA cleaning/sterilizing, wiping all salvageable contents, an	nd ceilings, walls, and f	loor.	
31. Deodorize building - Ozone treatment	5,664.00 CF @	0.03 =	169.92

Grand Total Areas:

3,473.24	SF Walls	2,108.82	SF Ceiling	5,582.06	SF Walls and Ceiling
2,133.56	SF Floor	237.06	SY Flooring	430.27	LF Floor Perimeter
0.00	SF Long Wall	0.00	SF Short Wall	427.17	LF Ceil. Perimeter
2,133.56	Floor Area	2,239.57	Total Area	3,093.33	Interior Wall Area
2,854.50	Exterior Wall Area	317.17	Exterior Perimeter of Walls		
0.00	Surface Area	0.00	Number of Squares	0.00	Total Perimeter Length
0.00	Total Ridge Length	0.00	Total Hip Length		

ADDITIONS 9/10/2021 Page: 3



Ellsworth Iowa

Office Phone: 515-620-3772

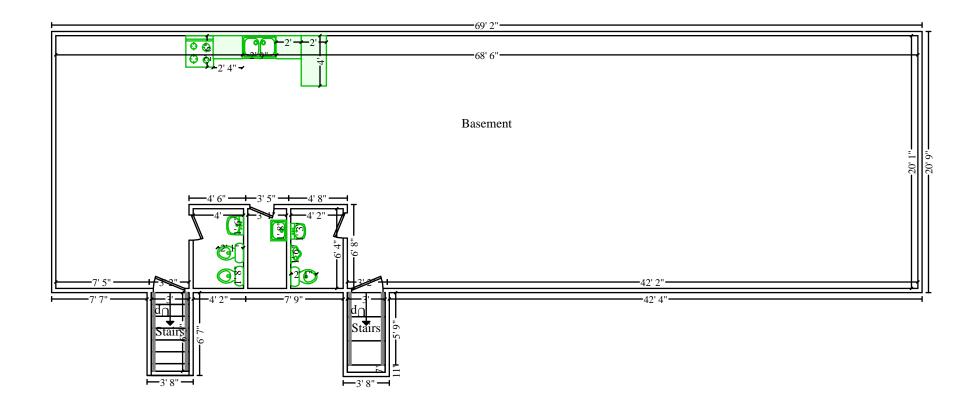
Email: imustangdisastercleanup@gmail.com

Tax ID: 46-2420143

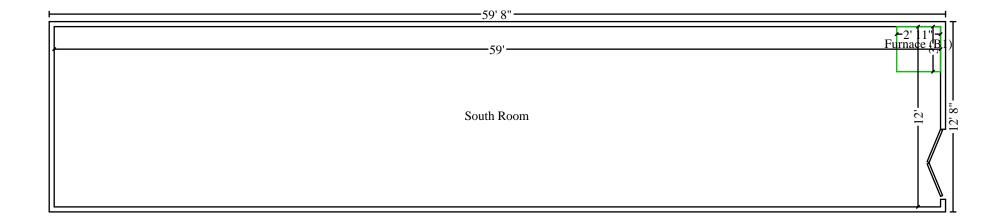
Summary

Line Item Total		22,085.55
Replacement Cost Value Net Claim		\$22,085.55 \$22,085.55
	Spencer Downey	
	General Manager	

ADDITIONS 9/10/2021 Page: 4











Ellsworth Iowa

Office Phone: 515-620-3772

Email: imustangdisastercleanup@gmail.com

Tax ID: 46-2420143

Client: Wilson Brewer Park Museum - Depot/Courthouse

Property: 220 Ohio Street

Webster City, IA 50595

Operator: IMUSTANG

Estimator: Spencer Downey Business: (515) 338-0113

Position: General Manager E-mail: spencer@mustangdisasterclea

Cellular: (515) 832-9193

Company: Mustang Disaster CleanUp nup.com

Type of Estimate: Mold

Date Entered: 6/29/2021 Date Assigned: 6/28/2021

Price List: IAFD8X_JUN21

Labor Efficiency: Restoration/Service/Remodel

Estimate: WOCOURTHOUSE



Ellsworth Iowa

Office Phone: 515-620-3772

Email: imustangdisastercleanup@gmail.com

Tax ID: 46-2420143

WOCOURTHOUSE

Depot Basement

Basement				Height: 8'
DESCRIPTION		QTY	UNIT PRICE	TOTAL
1. Equipment setup, take down, and monitoring (hourly charge)	5.00 H	HR @	52.06 =	260.30
2. Apply anti-microbial agent to more than the walls and ceiling	4,107.64	SF@	0.25 =	1,026.91
3. Negative air fan/Air scrubber (24 hr period) - No monit.	5.00 D	OA @	70.00 =	350.00
4. Remove wet suspended ceiling tile and bag for disposal	1,291.82	SF@	0.40 =	516.73
5. Tear out wet drywall, no bagging, per LF - up to 4' tall	190.50	LF @	3.89 =	741.05
6. Tear out and bag wet insulation	1,407.00	SF@	0.77 =	1,083.39
7. HEPA Vacuuming - Detailed - (PER SF)	2,815.82	SF@	0.64 =	1,802.12
8. Cleaning Technician - per hour	100.00 H	HR @	38.84 =	3,884.00
This is for HEPA cleaning/sterilizing, wiping all salvageable contents, a	and ceilings, wall	ls, and flo	oor.	
9. Deodorize building - Ozone treatment	10,334.56	CF @	0.03 =	310.04
10. Dehumidifier (per 24 hour period) - No monitoring	5.00 E	EA @	57.55 =	287.75
1 Dehumidifier for 5 days.				
11. Air mover (per 24 hour period) - No monitoring	3.00 E	EA @	26.50 =	79.50
Needed to circulate Ozone throughout the area.				
12. Add for personal protective equipment (hazardous cleanup)	3.00 E	EA @	13.53 =	40.59
13. Respirator cartridge - HEPA & vapor & gas (per pair)	3.00 E	EA @	37.70 =	113.10

South Bathroom				Height: 8'
DESCRIPTION		QTY	UNIT PRICE	TOTAL
14. HEPA Vacuuming - Detailed - (PER SF)	165.33	SF @	0.64 =	105.81
15. Remove wet suspended ceiling tile and bag for disposal	25.33	SF@	0.40 =	10.13
16. Apply anti-microbial agent to the walls	165.33	SF @	0.25 =	41.33

Storage Area/Room			Height: 8'
DESCRIPTION	QTY	UNIT PRICE	TOTAL
17. HEPA Vacuuming - Detailed - (PER SF)	150.67 SF @	0.64 =	96.43
18. Apply anti-microbial agent to the walls	150.67 SF @	0.25 =	37.67

North Bathroom Height: 8'

WOCOURTHOUSE 9/13/2021 Page: 2



Ellsworth Iowa

Office Phone: 515-620-3772

Email: imustangdisastercleanup@gmail.com

Tax ID: 46-2420143

DESCRIPTION		QTY	UNIT PRICE	TOTAL
19. HEPA Vacuuming - Detailed - (PER SF)	168.00	SF @	0.64 =	107.52
20. Remove wet suspended ceiling tile and bag for disposal	26.39	SF@	0.40 =	10.56
21. Apply anti-microbial agent to the walls	168.00	SF@	0.25 =	42.00

Grand Total Areas:

,	SF Walls SF Floor		SF Ceiling SY Flooring		SF Walls and Ceiling LF Floor Perimeter
	SF Long Wall		SF Short Wall		LF Ceil. Perimeter
1,425.56	Floor Area	1,483.79	Total Area	1,957.33	Interior Wall Area
1,552.50	Exterior Wall Area	172.50	Exterior Perimeter of Walls		
0.00	Surface Area	0.00	Number of Squares	0.00	Total Perimeter Length
	Total Ridge Length		Total Hip Length	0.00	Total I crimeter Length

WOCOURTHOUSE 9/13/2021 Page: 3



Ellsworth Iowa

Office Phone: 515-620-3772

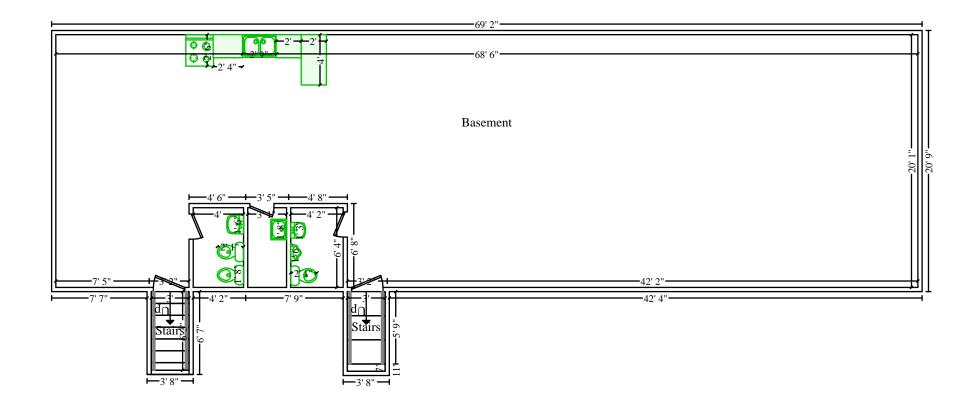
Email: imustangdisastercleanup@gmail.com

Tax ID: 46-2420143

Summary

Line Item Total		10,946.93
Replacement Cost Value Net Claim		\$10,946.93 \$10,946.93
	Spencer Downey	
	General Manager	

WOCOURTHOUSE 9/13/2021 Page: 4







Ellsworth Iowa

Office Phone: 515-620-3772

Email: imustangdisastercleanup@gmail.com

Tax ID: 46-2420143

Client: Wilson Brewer Park Museum - Depot/Courthouse

Property: 220 Ohio Street

Webster City, IA 50595

Operator: IMUSTANG

Estimator: Spencer Downey Business: (515) 338-0113

Position: General Manager E-mail: spencer@mustangdisasterclea

Cellular: (515) 832-9193

Company: Mustang Disaster CleanUp nup.com

Type of Estimate: Mold

Date Entered: 6/29/2021 Date Assigned: 6/28/2021

Price List: IAFD8X_JUN21

Labor Efficiency: Restoration/Service/Remodel

Estimate: PAINTONLY



Ellsworth Iowa

Office Phone: 515-620-3772

Email: imustangdisastercleanup@gmail.com

Tax ID: 46-2420143

PAINTONLY Depot Basement

Basement			Height: 8'
DESCRIPTION	QTY	UNIT PRICE	TOTAL
1. Paint brick	1,524.00 SF @	0.74 =	1,127.76

South Bathroom			Height: 8'
DESCRIPTION	QTY	UNIT PRICE	TOTAL
2. Paint brick	165.33 SF @	0.74 =	122.34

Storage Area/Room			Height: 8'
DESCRIPTION	QTY	UNIT PRICE	TOTAL
3. Paint brick	150.67 SF @	0.74 =	111.50

North Bathroom			Height: 8'
DESCRIPTION	QTY	UNIT PRICE	TOTAL
4. Paint brick	168.00 SF @	0.74 =	124.32

South Room

South Room			Height: 8'
DESCRIPTION	QTY	UNIT PRICE	TOTAL
5. Paint brick	1,136.00 SF @	0.74 =	840.64

PAINTONLY 9/9/2021 Page: 2



Ellsworth Iowa

Office Phone: 515-620-3772

Email: imustangdisastercleanup@gmail.com

Tax ID: 46-2420143

Grand Total Areas:

SF Walls	2,108.82	SF Ceiling	5,582.06	SF Walls and Ceiling
SF Floor	237.06	SY Flooring	430.27	LF Floor Perimeter
SF Long Wall	0.00	SF Short Wall	427.17	LF Ceil. Perimeter
Floor Area	2,239.57	Total Area	3,093.33	Interior Wall Area
Exterior Wall Area	317.17	Exterior Perimeter of		
		Walls		
	0.00		0.00	m . 15 !
Surface Area	0.00	Number of Squares	0.00	Total Perimeter Length
Total Ridge Length	0.00	Total Hip Length		
	SF Floor SF Long Wall Floor Area Exterior Wall Area Surface Area	SF Floor 237.06 SF Long Wall 0.00 Floor Area 2,239.57 Exterior Wall Area 317.17 Surface Area 0.00	SF Floor SF Long Wall O.00 SF Short Wall Floor Area Exterior Wall Area 317.17 Exterior Perimeter of Walls Surface Area O.00 Number of Squares	SF Floor 237.06 SY Flooring 430.27 SF Long Wall 0.00 SF Short Wall 427.17 Floor Area 2,239.57 Total Area 3,093.33 Exterior Wall Area 317.17 Exterior Perimeter of Walls Surface Area 0.00 Number of Squares 0.00

PAINTONLY 9/9/2021 Page: 3



Ellsworth Iowa

Office Phone: 515-620-3772

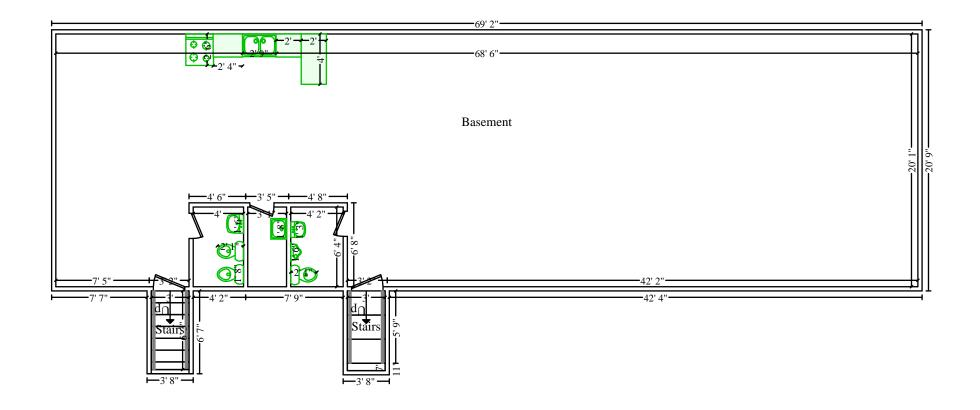
Email: imustangdisastercleanup@gmail.com

Tax ID: 46-2420143

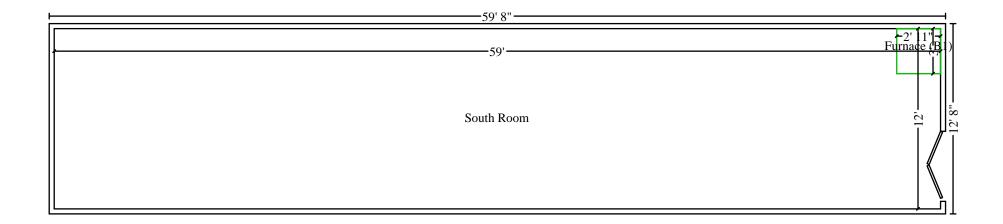
Summary

Line Item Total		2,326.56
Replacement Cost Value Net Claim		\$2,326.56 \$2,326.56
	Spencer Downey	
	General Manager	

PAINTONLY 9/9/2021 Page: 4











South Dakota Offices...

Sioux Falls: (605) 370-1990

North Central (Pierre): (605) 222-0409 South Central (Platte): (605) 605-734-2027 Northeastern (Spearfish): (605) 722-1757

Rapid City: (605) 858-2569

South Room of Train Depot

Claim ID

Larry Flaws

Date Claim Created

Jun 28, 2021

Address

220 Ohio Street, Webster City, IA, USA

Policyholder Phone Number

5152971691

Date of Loss Jun 28, 2021

Type of Loss Mold

Policyholder Name

Wilson Brewer Park Museum



Claim Summary

1900's Historic Train Depot and 1866 Courthouse. Large amount of microbial growth along the walls, ceilings, floors, and contents. Affected areas are in the basements of each building.

Powered by Encircle Page 1 of 5

Table of Contents

Train Depot	3
South Room	3
Overview Photos	3

Powered by Encircle Page 2 of 5

Structure: Train Depot

Details: None **Address:** None

Train Depot: South Room

OVERVIEW PHOTOS: South Room




















Powered by Encircle Page 3 of 5



Powered by Encircle Page 4 of 5



Powered by Encircle Page 5 of 5



South Dakota Offices...

Sioux Falls: (605) 370-1990

North Central (Pierre): (605) 222-0409 South Central (Platte): (605) 605-734-2027 Northeastern (Spearfish): (605) 722-1757

Rapid City: (605) 858-2569

Mold Growth behind drywall

Claim ID

Larry Flaws

Date Claim Created

Jun 28, 2021

Address

220 Ohio Street, Webster City, IA, USA

Policyholder Phone Number

5152971691

Date of Loss Jun 28, 2021

Type of Loss Mold

Policyholder Name

Wilson Brewer Park Museum



Report Details

Additional mold found behind drywall taller than original 4" flood cut.

Claim Summary

1900's Historic Train Depot and 1866 Courthouse. Large amount of microbial growth along the walls, ceilings, floors, and contents. Affected areas are in the basements of each building.

Powered by Encircle Page 1 of 6

Table of Contents

ain Depot	3
Room 1	3
Overview Photos	3
Photo Notes	3

Powered by Encircle Page 2 of 6

Structure: Train Depot

Details: None **Address:** None

Train Depot: Room 1

OVERVIEW PHOTOS: Room 1







PHOTO NOTES: Room 1

Microbial growth on plastic barrier behind drywall







Powered by Encircle Page 3 of 6



West wall

Large amounts of microbial growth on the plastic and off-the-wall pass the 4 foot flood cut. Furring strips black from the move. Heating register rusted out from water intrusion.

Powered by Encircle Page 4 of 6



Powered by Encircle Page 5 of 6



Powered by Encircle Page 6 of 6



South Dakota Offices...

Sioux Falls: (605) 370-1990

North Central (Pierre): (605) 222-0409 South Central (Platte): (605) 605-734-2027 Northeastern (Spearfish): (605) 722-1757

Rapid City: (605) 858-2569

Artwork Inventory

Claim ID

Larry Flaws

Date Claim Created

Jun 28, 2021

Address

220 Ohio Street, Webster City, IA, USA

Policyholder Phone Number

5152971691

Date of Loss Jun 28, 2021

Type of Loss Mold

Policyholder Name

Wilson Brewer Park Museum



Claim Summary

1900's Historic Train Depot and 1866 Courthouse. Large amount of microbial growth along the walls, ceilings, floors, and contents. Affected areas are in the basements of each building.

Powered by Encircle Page 1 of 34

Table of Contents

Train Depot														3
Room 1			 											. 3
Contents: (2)			 											. 3
Contents: Restore (64)				_										. 4

Powered by Encircle Page 2 of 34

Painting Inventory

Item#	<u>Title</u>	<u>Artist</u>	Cleaned	Stay w/ Museum
P1	Governor Ray	Alvin Butler	X	
P2	"Unknown"	Alvin Butler	Х	V
P3	Winter Landscape	L.M. Scott	Х	
P4	Marion Holliday	Mamie Shanks Williams	Х	V
P5	Shoes	Kerait Colter	Х	
P6	Springtime	Madge McCormick	Х	
P7	Shiloh's Cabin	Nettie Norton	Х	
P8	Iowa Scene	Steve Greenly	Х	
Р9	Minnesota Sunfish	Peg Lowary	Х	
P10	Frontier Cabin	Mildred Skilbred	Х	V
P11	Corn Field	Zibby Miller	Х	
P12	Eagle Island Charters	Brenda Johnston	Х	
P13	Landscape	Gray	Х	
P14	Windmill	Kristi A. Anderson	Х	
P15	Day Dreaming	Whilliam	Х	
P16	Mountain Scene (Big)	John Hanna	Х	
P17	Untitled (Sea Port)	Blanch Jones	Х	
P18	Landscape	Nettie Norton	Х	
P19	Winter Landscape	Hilda Lanahan	Х	
P20	Praying Hands	I. Crouthamel	Х	
P21	Poppies	Unknown	Х	
P22	Winter Stream	Hilda Lanahan	Х	
P23	Ocean Sunset	Hilda Lanahan	Х	
P24	Winter Lane	Hilda Lanahan	Х	
P25	Winter Landscape	Hilda Lanahan	Х	
P26	U.S.S. Kretchmer (DE-329)	Art Palmer	Х	$\sqrt{}$
P27	Sacred Buffalo	Roger W. Stough	Х	
P28	Indian Maiden w/ Cat	Roger W. Stough	Χ	
P29	Santa	Roger W. Stough	Χ	
P30	Rose	Roger W. Stough	X	
P31	Unloading Corn	La Verne Avelstad	X	
P32	Mel Grant	Phyllis Boughton	Χ	$\sqrt{}$
P33	Eagle	Unknown	Χ	
P34	Fir Trees	Violet Bennett	Х	
P35	Winter Scene	Violet Bennett	Х	
P36	Factory	Marion Holliday	Х	$\sqrt{}$
P37	Engine 2404	Norman Price	Х	$\sqrt{}$
P38	Sunflowers	Middleton	Х	
P39	Illinois Central	Wendell Mohr	Х	
P40	Webster City Depot	Wendell Mohr	Х	
P41	Indian Woman	Dick Goff	Х	
P42	Shiloh's Cabin	Phyllis Boughton	Х	V
P43	Farmhouse	Myrna Baker	Х	

P44	Tiger	Dr. Jed Norris	Х	
P45	Flowering Coffee Pot	Phyllis Fletchall	Х	
P46	Indian Portrait	Pletka	Х	V
P47	Bone Wright's Cabin	Wendell Mohr	Х	
P48	Lupines at Logan's Pass, WY	Dorothy B. Luckens	Х	
P49	A victorian Home	Brenda Johnston	Х	
P50	Pelican	Brenda Johnston	Х	
P51	Young Girl	Hattie Howell Lee	Х	
P52	Chateau in Winter	Roy Smith	Х	
P53	In the Fall of the Year	Mae Sterling	Х	
P54	Flower	Norman Gordon	Х	
P55	Shiloh's Cabin	Nettie Norton	Х	
P56	Jane Young House	Lorna Rebuhn	Х	
P57	Hamilton Co. Courthouse	Lorna Rebuhn	Х	
P58	Shepardess	Berryhill Family	Х	
P59	Webster City Depot	Dick Goff	Х	
P60	Stone Bridge	Leola Brown	Х	
P61	Bird Watching	Cleo Kayser	Х	
P62	Taking Their Time	Nettie Norton	Х	
P63	Paul Revere Frieze	Unknown	Х	
P64	Unkown	Dorothy M. Hayes	Х	
P65	Unkown	Dorothy M. Hayes	Х	

Structure: Train Depot

Details: None **Address:** None

Train Depot: Room 1

CONTENTS: Room 1

P57 in box: **Bag 57**







Hamilton county plat map 1883



ITEM PHOTO NOTE: Post clean





ITEM PHOTO NOTE: Picture Note





CONTENTS: Room 1 — Restore

P1 in box: Bag 1

Governor Ray:

Artist: Alvin Butler

Visible mold

Powered by Encircle Page 4 of 34







P2 in box: Bag 2

"Unknown":

Artist: Alvin Butler











Powered by Encircle Page 5 of 34

P3 in box: Bag 3

Winter Landscape:

Artist: L.M. Scott





ITEM PHOTO NOTE: Post clean





P4 in box: Bag 4

Marion Holliday:

Artist: Mamie Shanks Williams







P5 in box: Bag 5

Shoes:

Artist: Kerait Colter







P6 in box: Bag 6

Powered by Encircle Page 7 of 34





ITEM PHOTO NOTE: Picture Note





P7 in box: Bag 7

Shiloh's Cabin:


Artist: Nettie Norton







Powered by Encircle Page 8 of 34





P9 in box: Bag 9







P10 in box: Bag 10

Powered by Encircle Page 9 of 34







P11 in box: Bag 11







ITEM PHOTO NOTE: Post clean





P12 in box: Bag 12

Powered by Encircle Page 10 of 34





P13 in box: **Bag 13**







P14 in box: Bag 14





P15 in box: Bag 15






P16 in box: Bag 16





Powered by Encircle Page 12 of 34





P19 in box: **Bag 19**

Powered by Encircle Page 13 of 34





P20 in box: Bag 20








P21 in box: Bag 21







Powered by Encircle Page 14 of 34









P23 in box: Bag 23







Powered by Encircle Page 15 of 34

P24 in box: **Bag 24**





P25 in box: **Bag 25**







P26 in box: **Bag 26**

Powered by Encircle Page 16 of 34





P28 in box: **Bag 28**









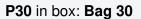
P29 in box: Bag 29

Powered by Encircle Page 17 of 34















P31 in box: Bag 31





Powered by Encircle Page 18 of 34

P32 in box: **Bag 32**





P33 in box: **Bag 33**







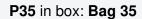
P34 in box: **Bag 34**

Powered by Encircle Page 19 of 34













P36 in box: Bag 36





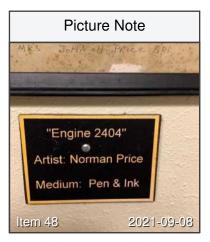


Powered by Encircle Page 20 of 34

P37 in box: **Bag 37**







P38 in box: Bag 38





P39 in box: Bag 39

Powered by Encircle Page 21 of 34





P40 in box: **Bag 40**



ITEM PHOTO NOTE: Post clean with business cards attached





ITEM PHOTO NOTE: Picture Note

Powered by Encircle Page 22 of 34





P41 in box: Bag 41





P42 in box: **Bag 42**







Powered by Encircle Page 23 of 34

P43 in box: Bag 43





P44 in box: **Bag 44**







P45 in box: **Bag 45**

Powered by Encircle Page 24 of 34







P46 in box: Bag 46





P47 in box: Bag 47





Powered by Encircle Page 25 of 34

ITEM PHOTO NOTE: Picture Note





P48 in box: Bag 48





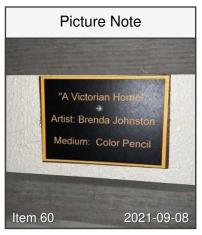


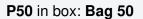
P49 in box: Bag 49

Powered by Encircle Page 26 of 34













P51 in box: Bag 51





Powered by Encircle Page 27 of 34

P52 in box: **Bag 52**








P53 in box: **Bag 53**







P54 in box: Bag 54

Powered by Encircle Page 28 of 34





P55 in box: **Bag 55**







P56 in box: **Bag 56**





Powered by Encircle Page 29 of 34

P58 in box: **Bag 58**





P59 in box: **Bag 59**





P60 in box: **Bag 60**

Powered by Encircle Page 30 of 34





P61 in box: Bag 61







P62 in box: **Bag 62**








Powered by Encircle Page 31 of 34

P63 in box: **Bag 63**



ITEM PHOTO NOTE: Picture Note











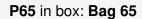
P64 in box: **Bag 64**

Powered by Encircle Page 32 of 34















P27 in box: **Bag 27**





Powered by Encircle Page 33 of 34



MEMORANDUM

TO: City Manager and City Council

FROM: Daniel Ortiz-Hernandez, City Manager

Brandon Bahrenfuss, Street Department Supervisor

DATE: September 3, 2021

RE: 2021-2022 Concrete Crack Sealing Project

SUMMARY: Requesting authorization to seek bids and proceed with lowest bidder if bids come back under \$50,000 for concrete crack sealing.

PREVIOUS COUNCIL ACTION: Council has seen this in the Street Department operations budget for the 2021-2022 fiscal year.

BACKGROUND/DISCUSSION: When concrete cracks we must take preventative action such as crack sealing to make sure the slab of concrete doesn't get worse. Cracks allow moisture into the underlying soil causing it to become compressed/soft or washed away. If not sealed right away the crack will get worse as it settles into the void left by washed away soil. Concrete crack sealing is a yearly maintenance tool we use to prolong the lifespan of our public streets.

FINANCIAL IMPLICATIONS: This will be absorbed through the Street Department Operations Budget.

RECOMMENDATION: Staff recommends we seek bids and authorization to proceed if bids come back under \$50,000 for Concrete Crack Sealing.

PUBLIC WORKS DIRECTOR'S COMMENTS: This maintenance procedure extends the life of our concrete streets as stated by eliminating moisture in joints and cracks which occurs during the "freeze thaw" seasons, thus, blows out the concrete joint.

2021-2022 Concrete Crack Sealing

STREET Harding Ct.	Block From 900	Block To Cul-de-sac	L.F. Total 500 FT
Columbia St	400	500	1,000 FT
Maple Ave.	500	700	800 FT
Hickory St.	200	300	1,200 FT
Park Ave.	600		400 FT
Linn St.	200	300	600 FT
Oak Ave.	200	700	2,500 FT
Willow St.	300	400	2,000 FT
Maple St.	100	300	1,500 FT
Cherry St.	400	500	1,000 FT
Apple St.	100	300	2,500 FT
River St.	800	1700	4,000 FT
Edgewood Dr.	300		1,500 FT
Bicentennial Ct.	100	300	2,000 FT
Oakwood Dr.	400	800	2,000 FT
Deleware Dr.	2500		400 FT
Fair Meadow Dr.	300		1,500 FT
Red Bull Division Dr.	300		500 FT
Closz Dr.	300		800 FT
Closz Dr.	400		200 FT
Des Moines St.	1700	2200	8,000 FT
Des Moines St.	2300	2500	4,000 FT

Lewis Dr.	700	800	3,500 FT
Crestview Dr.	800	Lewis Dr.	2,000 FT
Southfield Dr.	800		2,000 FT
Parkview Dr.	127	Fair Meadow Dr.	3,000 FT
Summit Dr.	2400		400 FT
Rodlyn Rd.	2400		200 FT
North Terrace Dr.	2400		600 FT
Kamen Dr.	2400		1,000 FT
		TOTAL	51,600 FT



MEMORANDUM

TO: City Manager and City Council

FROM: Daniel Ortiz-Hernandez, City Manager

Brandon Bahrenfuss, Street Department Supervisor

DATE: September 3, 2021

RE: Pickup Truck with Utility Box

SUMMARY: We would like authorization to seek bids and proceed if bids come back under \$50,500 for the purchase of a 2022 pickup truck with utility box.

PREVIOUS COUNCIL ACTION: Council has seen this in the Capital Equipment Budget.

BACKGROUND/DISCUSSION: We were quoted at \$31,000 for the purchase of a 1-ton pickup truck and \$19,000 for the utility box. This truck will be used for all facets of the job including locates, sewer repairs, watermain repairs, street repairs, and many other miscellaneous duties. The utility box will carry portable road work signage, watermain valve wrenches, numerous hand tools, and locate equipment. The truck that is being replaced is a 2003 Ford F250 with 80,000 miles on it. This truck does not have a utility box making it hard to store tools and keeping them out of the elements.

FINANCIAL IMPLICATIONS: This will be absorbed through the Capital Equipment Budget.

RECOMMENDATION: Staff recommends we seek bids for a 2022 pickup truck with utility box and authorization to proceed if bids come back under \$50,500.

PUBLIC WORKS DIRECTOR COMMENTS: Recommend the Street Department Supervisor develop the specifications for the vehicle and utility box. Obtain 3 bids and if all are under \$50,500.00 the vender submitting the lowest bid be awarded the bid.



MEMO

TO: Mayor and City Council

FROM: Daniel Ortiz-Hernandez, City Manager

Dodie Wolfgram, Finance Director

DATE: September 15, 2021

RE: FY21 Street Finance Report

SUMMARY: Iowa Code Section 312.14 requires all cities to file the Street Financial Report (SFR) to the Iowa Department of Transportation by September 30th of each year. This report is to show the money received and spent on street maintenance and improvements on a cash basis for the previous fiscal year.

PREVIOUS COUNCIL ACTION: This is an annual report that is presented to the City Council each year for approval prior to submitting.

BACKGROUND/DISCUSSION: The expenses to maintain the streets, bridges, sidewalks and storm sewers are broken down by type. The costs to fund other functions that are typically part of the Street Department are lumped together.

The functions of Traffic Control, Snow Removal and Street Cleaning include the salaries, materials and services. Street lighting is the other category on this report that asks for the total cost to perform this function. The electricity used is paid through the General Fund but the materials are purchased from the Electric Line Department who also installs and maintains all street lights. Since the function is part of the street report, this is the only area where I included utility costs. The \$38,730 shown is for Line Department labor and materials purchased for the fiscal year.

The projects are reported when completed with the final payment for construction needing to be paid prior to June 30, 2021. The only project that met this criterion was the new street building. The Street Project page shows the initial contract price and the final price which include all change orders. The engineering and miscellaneous other expenses are shown within the expense detail page.

FINANCIAL IMPLICATIONS: The DOT is required to notify the state treasurer of any delinquent SFR reports. The treasurer will hold the road use tax money until the report is received. If the report has not been filed by December 15th, all of the money for the year will be lost.

RECOMMENDATION: Recommend that you approve the FY21 Street Finance Report to meet the September 30, 2021 submission deadline.

RESOLUTION NO. 2021 -

RESOLUTION APPROVING THE OFFICIAL CITY STREET FINANCIAL REPORT

WHEREAS, the City Council of Webster City, Iowa, has considered and prepared an Official Financial Report for City Streets for the period July 1, 2020 to June 30, 2021, and

WHEREAS, it is necessary for the City Council to formally adopt and approve said report.

NOW, THEREFORE, BE IT RESOLVED by the City Council of Webster City, Iowa that the Official Financial Report for City Streets for the period July 1, 2020 to June 30, 2021 is hereby adopted and approved.

BE IT FURTHER RESOLVED, that the City Clerk of the City of Webster City, Iowa is hereby authorized to attach to said report a true copy of this resolution.

PASSED AND APPROVED this 20th day of September, 2021.

	John Hawkins, Mayor	
ATTEST:		
Karyl K. Bonjour, City Clerk		



Bureau of Local Systems Ames, IA 50010 Fiscal Year 2021 Webster City 9/15/2021 8:47:07 AM

Expenses

	General Fund Streets (001)	Road Use (110)	Other Special Revenues	Debt Service (200)	Capitial Projects (300)	Utilities (600 & U0)	Grand Total
Salaries - Roads/Streets	\$33,419	\$194,085					\$227,504
Benefits - Roads/Streets			\$168,661				\$168,661
Training & Dues		\$15					\$15
Building & Grounds Maint. & Repair		\$2,144					\$2,144
Vehicle & Office Equip Operation and Repair		\$16,273					\$16,273
Operational Equipment Repair		\$42,170					\$42,170
Other Utilities	\$99	\$1,716					\$1,815
Insurance		\$10,267					\$10,267
Medical		\$269					\$269
Rents & Leases		\$1,548					\$1,548
Other Professional Services		\$13,940			\$4,335		\$18,275
Other Contract Services		\$17,008					\$17,008
Office Supplies		\$1,328					\$1,328
Operating Supplies		\$157,966					\$157,966
Postage & Safety		\$1,101					\$1,101
Vehicles	\$30,961						\$30,961
Heavy Equipment	\$48,300						\$48,300



City Street Finance Report

Fiscal Year 2021 Webster City 9/15/2021 8:47:07 AM

Bureau of Local Systems Ames, IA 50010

	General Fund Streets (001)	Road Use (110)	Other Special Revenues	Debt Service (200)	Capitial Projects (300)	Utilities (600 & U0)	Grand Total
Other Capital Equipment	\$22,064						\$22,064
Buildings		\$1,041,003					\$1,041,003
Bridges & Culverts	\$15,744						\$15,744
Street - New Roadway					\$3,886,905		\$3,886,905
Street - Preservation					\$152,957		\$152,957
Other Capital Outlay	\$2,101						\$2,101
Principal Payment				\$4,509,398			\$4,509,398
Interest Payment				\$77,502			\$77,502
Bond Registration Fees				\$300			\$300
Street Lighting	\$122,484					\$38,730	\$161,214
Traffic Control/Safety	\$69,284						\$69,284
Snow Removal		\$116,850					\$116,850
Depreciation & Building Utilities		\$139,190					\$139,190
Street Cleaning	\$33,878						\$33,878
Total	\$378,334	\$1,756,873	\$168,661	\$4,587,200	\$4,044,197	\$38,730	\$10,973,995



City Street Finance Report

Fiscal Year 2021 Webster City 9/15/2021 8:47:07 AM

Bureau of Local Systems Ames, IA 50010

Revenue

	General Fund Streets (001)	Road Use (110)	Other Special Revenues	Debt Service (200)	Capitial Projects (300)	Utilities (600 & U0)	Grand Total
Levied on Property	\$378,334		\$168,661	\$0			\$546,995
Other Taxes (Hotel, LOST)					\$926,003		\$926,003
Interest		\$12,773			\$53,572		\$66,345
State Revenues - Road Use Taxes		\$1,207,774					\$1,207,774
Charges/fees						\$38,730	\$38,730
Proceeds from Debt				\$6,854,706			\$6,854,706
Total	\$378,334	\$1,220,547	\$168,661	\$6,854,706	\$979,575	\$38,730	\$9,640,553





Bureau of Local Systems Ames, IA 50010 Fiscal Year 2021 Webster City 9/15/2021 8:47:07 AM

Bonds/Loans

Bond/Loan Description	Principal Balance As of 7/1	Total Principal Paid	Total Interest Paid	Principal Roads	Interest Roads	Principal Balance As of 6/30
\$4,590,000 GO Bond Series 2016A	\$3,161,100	\$340,300	\$64,422	\$340,300	\$64,422	\$2,820,800
\$4,590,000 GO Bond Series 2016A	\$390,897	\$42,081	\$7,966	\$42,081	\$7,966	\$348,816
\$4,590,000 GO Bond Series 2016A	\$250,959	\$27,017	\$5,114	\$27,017	\$5,114	\$223,942
\$4,100,000 Road Use Revenue Bond	\$3,574,790	\$3,574,790	\$0	\$3,574,790	\$0	\$0
\$4,100,000 Road Use Revenue Bond	\$525,210	\$525,210	\$0	\$525,210	\$0	\$0
\$9,690,000 GO Annual Appropriation Corporate Purpose & Refunding Bonds, Series 2021A	\$4,100,808	\$0	\$0	\$0	\$0	\$4,100,808
\$9,690,000 GO Annual Appropriation Corporate Purpose & Refunding Bonds, Series 2021A	\$1,364,352	\$0	\$0	\$0	\$0	\$1,364,352
\$9,690,000 GO Annual Appropriation Corporate Purpose & Refunding Bonds, Series 2021A	\$862,410	\$0	\$0	\$0	\$0	\$862,410



City Street Finance Report

Fiscal Year 2021 Webster City

9/15/2021 8:47:07 AM

Bureau of Local Systems Ames, IA 50010

Bond/Loan Description	Principal Balance As of 7/1	Total Principal Paid	Total Interest Paid	Principal Roads	Interest Roads	Principal Balance As of 6/30
\$9,690,000 GO Annual Appropriation Corporate Purpose & Refunding Bonds, Series 2021A	\$527,136	\$0	\$0	\$0	\$0	\$527,136



Bureau of Local Systems Ames, IA 50010 Fiscal Year 2021 Webster City 9/15/2021 8:47:07 AM

Equipment

Description	Model Year	Usage Type	Cost	Purchased Status
International Dump Truck	2019	Purchased	\$159,863	No Change
Cat Loader Model 938M	2017	Purchased	\$170,844	No Change
Dodge Ram 3500 Pickup w/utility box	2017	Purchased	\$39,394	No Change
Chevrolet Silverado 3500	2015	Purchased	\$37,951	No Change
International Tandem Dump truck	2013	Purchased	\$114,454	No Change
H140 Caterpillar Grader	1999	Purchased	\$158,544	No Change
Rockland Grappler Bucket/Rake	2009	Purchased	\$20,800	No Change
John Deere 624J Endloader	2007	Purchased	\$122,282	No Change
Target Self-propelled concrete saw	1998	Purchased	\$7,468	No Change
Ford 4x4 F250 Pickup	2003	Purchased	\$21,231	No Change
Chevy Dump Truck 2600	1997	Purchased	\$50,492	No Change
International Dump Truck 4700	1999	Purchased	\$53,416	No Change
Caterpillar 420 Backhoe	2020	Purchased	\$84,501	No Change
Chevrolet C8500 Dump Truck w/new body in 2020	2005	Purchased	\$108,015	No Change
John Deere 770D Maintainer	2006	Purchased	\$149,500	No Change
Freightliner Dump Trudk	2010	Purchased	\$120,697	No Change
Elgin 3300 Crosswind Street Sweeper	2011	Purchased	\$186,369	No Change
Ford F350 4x4 pickup w/utility box	2011	Purchased	\$30,540	No Change
Caterpillar 242B Vertical Lift Skid Loader	2006	Purchased	\$32,020	No Change
Chevrolet 3500 w/utility box	2021	Purchased	\$44,724	New



City Street Finance Report

Fiscal Year 2021 Webster City 9/15/2021 8:47:07 AM

Bureau of Local Systems Ames, IA 50010

Description	Model Year	Usage Type	Cost	Purchased Status
Cat Mini Excavator	2020	Purchased	\$70,000	New



City Street Finance Report

Fiscal Year 2021 Webster City 9/15/2021 8:47:07 AM

Bureau of Local Systems Ames, IA 50010

Street Projects

Project Description	Contract Price	Final Price	Contractor Name	
New Street Department Building	\$1,322,300	\$1,339,930	Jensen Builders	



Ames, IA 50010

City Street Finance Report

Fiscal Year 2021 Webster City 9/15/2021 8:47:07 AM

Summary

	General Fund Streets (001)	Road Use (110)	Other Special Revenues	Debt Service (200)	Capitial Projects (300)	Utilities (600 & U0)	Grand Total
Begining Balance	\$0	\$1,979,212	\$0	\$0	\$4,674,820	\$0	\$6,654,032
SubTotal Expenses (-)	\$378,334	\$1,756,873	\$168,661	\$4,587,200	\$4,044,197	\$38,730	\$10,973,995
Subtotal Revenues (+)	\$378,334	\$1,220,547	\$168,661	\$6,854,706	\$979,575	\$38,730	\$9,640,553
Ending Balance	\$0	\$1,442,886	\$0	\$2,267,506	\$1,610,198	\$0	\$5,320,590

Resolution Number:

Execution Date: Monday, September 20, 2021

Signature: Dodie Wolfgram

RESOLUTION NO. 2021 -

RESOLUTION APPROVING AND EXECUTING AN AGREEMENT BETWEEN THE CITY OF WEBSTER CITY, IOWA AND IOWA ECONOMIC DEVELOPMENT AUTHORITY-IOWA DOWNTOWN RESOURCE CENTER FOR THE COMMUNITY CATALYST AND REMEDIATION GRANT PROGRAM.

WHEREAS, the Iowa Economic Development Authority (the "Authority") established a Community Catalyst Building Remediation Fund pursuant to Iowa Code section 15.231 for the purpose of providing grants to cities for the remediation of underutilized buildings; and

WHEREAS, the City submitted a grant application to the Authority and the Authority determined that the City and its proposed project are eligible for a Community Catalyst Building Remediation Grant ("Grant") and approved the Application; and

WHEREAS, in approving the Application, the Authority has relied upon the City's representations of proposed Project activities, the City's management and financial condition, investment of other Project funds, and other material information contained in the Application; and

NOW THEREFORE BE IT RESOLVED, by the City Council of the City of Webster City, Iowa, that the City accepts the Grant upon the terms and conditions set out in the Community Catalyst Building Remediation Grant Agreement;

BE IT FURTHER RESOLVED by the City Council of the City of Webster City, Iowa, that the Mayor and City Clerk are hereby authorized and directed to execute the Community Catalyst Building Remediation Grant Agreement with the Iowa Economic Development Authority.

Passed and adopted this 20th day of September, 2021.

CITY OF WEBSTER CITY, IOWA

ATTEST:	John Hawkins, Mayor
Karyl K. Bonjour, City Clerk	_

IOWA ECONOMIC DEVELOPMENT AUTHORITY IOWA DOWNTOWN RESOURCE CENTER COMMUNITY CATALYST & REMEDIATION GRANT PROGRAM

GRANTEE: City of Webster City

AGREEMENT NUMBER: 21-CTBF-025
DATE OF AWARD LETTER: June 14, 2021
PROJECT COMPLETION DATE: June 14, 2023
GRANT AMOUNT: \$100.000

THIS Community Catalyst Building Remediation Grant Agreement ("Agreement") is made by and between the IOWA ECONOMIC DEVELOPMENT AUTHORITY, 1963 Bell Avenue, Suite 200, Des Moines, Iowa 50315 ("Authority" or "IEDA") and the City of Webster City, 400 2nd Street, Webster City, Iowa 50595 ("Grantee") (Collectively "the Parties").

WHEREAS, the Authority established a Community Catalyst Building Remediation Fund pursuant to Iowa Code section 15.231 for the purpose of providing grants to cities for the remediation of underutilized buildings; and

WHEREAS, the Grantee submitted a grant application to the Authority and the Authority determined that the Grantee and its proposed Project are eligible for a Community Catalyst Building Remediation Grant ("Grant") and approved the Application; and

WHEREAS, in approving the Application, the Authority has relied upon the Grantee's representations of proposed Project activities, the Grantee's management and financial condition, investment of other Project funds, and other material information contained in the application;

WHEREAS, the Grantee accepts the Grant upon the terms and conditions set out in this Agreement;

NOW, THEREFORE, in consideration of the mutual promises contained in this Agreement and other good and valuable consideration, the Parties agree as follows:

- 1. <u>COSTS DIRECTLY RELATED.</u> "Costs Directly Related" means expenditures that are incurred for the acquisition, deconstruction, disposal, redevelopment, or rehabilitation of the community catalyst that is the subject of the Project to the extent that the expenditures are attributable directly to the remediation or redevelopment of the community catalyst. Examples of "Costs Directly Related" and costs that are not directly related are set out at 261 IAC 45.2 Definitions.
- 2. GRANTEE. "Grantee" means the entity described above whose application for a Grant was approved by IEDA.
- **3.** <u>IOWAGRANTS.GOV.</u> "lowaGrants.gov" means lowa's Funding Opportunity Search and Grant Management System. The Authority reserves the right to require the Recipient to utilize lowaGrants.gov to conduct business associated with this Agreement.
- **PROJECT.** "Project" means the activities and other obligations to be performed or accomplished by the Grantee as described in this Agreement, in the Agreement Scope of Work attached hereto, in the award letter, and in the application submitted through lowaGrants.gov, including but not limited to, the "Scope of Project and Budget" portion of the application.
- **5. PROJECT COMPLETION PERIOD.** "Project Completion Period" means the period commencing with the Date of Award Letter and ending with the Project Completion Date set out above.
- **6. PROJECT MID-POINT.** "Project Mid-Point" means the point at which the Grantee has incurred Costs Directly Related to the Project equal to or greater than 60% of the Grant Amount.
- **7. PRIOR EXPENSES.** No expenditures made prior to the Date of Award Letter may be included as Project costs for the purpose of this Agreement.
- **8.** <u>UTILIZATION OF CONSULTANT(S).</u> The Grantee is responsible for recruiting and selecting consultants and for setting out the terms and conditions under which the consultant(s) shall provide services. The Authority may require the Grantee to retain a consultant or consultants as set out in the Agreement Scope of Work attached hereto.
- **9. TOTAL PAYMENT.** Total payment of state funds under this Agreement shall not exceed \$100,000 for Costs Directly Related to the Project as shown in the approved application unless modified by written amendment of this Agreement. All payments under this Agreement are subject to receipt by the IEDA of sufficient State funds for this activity. Any termination, reduction or delay of state funds to the IEDA shall, at the option of the IEDA, result in the termination, reduction, or delay of state funds to the Grantee.
- 10. REPAYMENT OBLIGATION. In the event that any state and/or federal funds are deferred and/or disallowed as a result of any audits or expended in violation of this Agreement or the laws applicable to the expenditure of such funds, the Grantee shall be liable to IEDA for the full amount of any claim disallowed and for all related penalties incurred. If IEDA determines at any time, whether through monitoring, audit, closeout procedures or by other means that the Grantee has received grant funds or requested reimbursement for costs which are unallowable under the terms of this Agreement or applicable laws, the Grantee will be notified of the questioned costs and given an opportunity to justify questioned costs prior to IEDA's final determination of the disallowance of costs. If it is IEDA's final determination that costs previously paid by IEDA are not allowable under the terms of this Agreement, the expenditures will be disallowed and the Grantee shall immediately repay to IEDA any and all disallowed costs. The requirements of this paragraph

Agreement Number: 21-CTBF-025

Page 2 of 4

shall apply to the Grantee as well as any subcontractors.

- **11. REPORTING REQUIREMENTS.** The Recipient shall prepare, review and sign the reports as specified below in the form and content specified by the Authority.
- 1. By Project Mid-Point: A report describing work completed, including photographs documenting work that has been completed:
- 2. Within 60 days after the Project Completion Date: A report documenting completion of the Project, including photographs of the completed Project
- 12. PAYMENT PROCEDURES. Payment shall be made on a reimbursement basis. Grantee shall use funds only for reimbursement of Costs Directly Related to the Project. Requests for reimbursement shall be made through lowaGrants.gov using a General Accounting Expenditure form along with copies of paid invoices and proof of payment. The Grantee shall submit two (2) requests for reimbursement. The first request shall be made at Project Mid-Point and the final request for reimbursement of the remaining funds shall be made within sixty days after the Project Completion Date. If the total Grant Amount has not been claimed within sixty (60) days after the Project Completion Date, then the IEDA shall be under no further obligation for further disbursement. The Grantee shall prepare, review, and sign all requests for payment and verify that claimed expenditures are allowable Costs Directly Related to the Project. The Grantee shall maintain original documentation adequate to support the claimed costs on file in lowaGrants. gov and provide such documentation upon request.
- **13. PUBLICATIONS.** The Grantee will ensure that all publications produced in association with the Project shall include the following phrase: This Project is Sponsored in Part by the Iowa Economic Development Authority.
- **DEFAULT.** The occurrence of any one or more of the following events shall constitute cause for IEDA to declare the Grantee in default of its obligations under this Agreement: a) non-performance; b) a failure by the Grantee to make substantial and timely progress toward completion of the Project and performance of the Agreement; c) a breach of any term of this Agreement or any attachment thereto; and d) failure to maintain insurance as set out at Paragraph 33 herein or maintaining insurance coverage that is, as determined by the Authority, insufficient; and e) utilizing grant proceeds for purposes not described in lowaGrants.gov Scope of Project and Budget or for expenses that are not Costs Directly Related to the Project. The IEDA shall issue a written notice of default providing therein a fifteen (15) day period during which the Grantee shall have an opportunity to cure, provided that cure is possible and feasible.
- **15. TERMINATION.** This Agreement may be terminated in the following circumstances: a) by either party, without cause, after thirty (30) days' written notice; b) immediately, as a result of the Grantee's default under this Agreement and failure to cure within the time period provided; c) immediately, as a result of the termination or reduction of funding to IEDA or the deauthorization of IEDA to engage in activities or conduct business under this Agreement; or d) immediately upon written mutual agreement by all parties to terminate the Agreement.
- **16. REMEDY UPON TERMINATION.** In the event of termination of this Agreement or reduction of the Agreement amount, the exclusive, sole and complete remedy of the Grantee shall be reimbursement for Project costs expended prior to termination.
- 17. NONASSIGNMENT OF AGREEMENT. The Grantee may not assign, transfer or convey in whole or in part this Agreement; delegate any of its obligations or duties under this Agreement; or pledge as collateral, grant a security interest in, create a lien against, or otherwise encumber, any payments that may or will be made to the Grantee under this Agreement.
- **18. WRITING REQUIRED.** No change, modification, or termination of any of the terms, provisions or conditions of this Agreement shall be effective unless made in writing and signed by the parties. Notwithstanding the sentence above, IEDA may unilaterally modify the Agreement at will in order to accommodate any change in any applicable federal, state or local laws, regulations, rules or policies. A copy of such unilateral modification will be given to the Grantee as an amendment to this Agreement.
- 19. COMPLIANCE WITH LAWS AND REGULATIONS: DECLARATION OF THE GRANTEE. The Grantee shall comply with all applicable federal, state and local laws, rules, ordinances, regulations and orders. The Grantee declares that it has complied with all federal, state, and local laws regarding business permits and licenses that may be required to carry out the work to be performed under this Agreement.
- 20. <u>COMPLIANCE WITH EE0/AA PROVISIONS.</u> The Grantee shall comply with the provisions of federal, state and local laws, rules and executive orders to ensure that no employee or applicant for employment is discriminated against because of race, religion, color, age, sex, sexual orientation, gender identity, national origin, or disability. A breach of this provision shall be considered a material breach of this Agreement.
- 21. INDEMNIFICATION AGAINST LOSS OR DAMAGE. The Grantee agrees to indemnify and hold harmless the State of Iowa and its officers, appointed and elected officials, board and commission members, employees, volunteers and agents (collectively the "Indemnified Parties"), from any and all costs, expenses, losses, claims, damages, liabilities, settlements and judgments including, without limitation, the reasonable value of the time spent by the Attorney General's Office, and the costs, expenses and attorneys' fees of other counsel retained by the Indemnified Parties directly or indirectly related to, resulting from, or arising out of this Agreement, including but not limited to any claims related to, resulting from, or arising out of: any breach of this Agreement; any negligent,

Agreement Number: 21-CTBF-025

Page 3 of 4

intentional or wrongful act or omission of the Grantee or any agent or subcontractor utilized or employed by the Grantee; the Grantee's performance or attempted performance of this Agreement, including any agent or subcontractor utilized or employed by the Grantee; any failure by the Grantee to make all reports, payments and withholdings required by federal and state law with respect to social security, employee income and other taxes, fees or costs required by the Grantee to conduct business in the State of lowa; or any violation of any rights of any third party. The Grantee's duties and obligations under this section shall survive the termination of this Agreement and shall apply to all acts or omissions taken or made in connection with the performance of this Agreement regardless of the date any potential claim is made or discovered by IEDA or any other Indemnified Party.

- 22. RIGHT TO REVIEW AND OBSERVE: ACCESS TO RECORDS. IEDA shall have the right to review and observe, at any time, completed work or work in progress related to the Agreement. The Grantee shall permit IEDA or its agents to access and examine, audit, excerpt and transcribe any directly pertinent books, documents, reports, papers and records of the Grantee relating to orders, invoices, or payments or any other documentation or materials pertaining to this Agreement. Upon the request of IEDA, the Grantee shall deliver to IEDA or its agents said documentation or materials.
- 23. PUBLIC RECORDS: RECORDS RETENTION. All records submitted to or inspected by IEDA regarding this Agreement, including this Agreement, shall be public records and subject to the Open Records Law in Iowa Code chapter 22. All records of the Grantee relating to this Agreement shall be retained for a period of three (3) years following the date of final payment or completion of any required audit, whichever is later.
- **24. SURVIVAL OF AGREEMENT.** If any portion of this Agreement is held to be invalid or unenforceable, the remainder shall be valid and enforceable.
- **25. GOVERNING LAW.** This Agreement shall be interpreted in accordance with the law of the State of Iowa and any action relating to the Agreement shall only be commenced in the Iowa District Court for Polk County or the United States District Court for the Southern District of Iowa.
- **26. FINAL AUTHORITY.** The decision of the IEDA shall be binding on the Grantee. The IEDA shall have the final authority to assess whether the Grantee has complied with the terms of this Agreement.
- **27. USE OF NAME.** The Grantee agrees it will not use IEDA and/or State's name or any of its or their intellectual property, including but not limited to, any State, state agency, board or commission trademarks or logos in any manner, including commercial advertising or as a business reference, without the expressed prior written consent of IEDA and/or the State, except as otherwise required by this Agreement.
- **28.** COMPLIANCE WITH IOWA CODE CHAPTER 8F. If the Agreement is subject to the provisions of Iowa Code chapter 8F, the Grantee shall comply with Iowa Code chapter 8F with respect to any subcontracts it enters into pursuant to this Agreement. Any compliance documentation, including but not limited to certifications, received by the Grantee from subcontractors shall be forwarded to IEDA.
- 29. <u>LEGISLATIVE CHANGES.</u> The Grantee expressly acknowledges that the Community Catalyst Building Remediation Fund and Program are subject to legislative change by either the federal or state government. Should either legislative body enact measures which alter the fund or the program, the Grantee shall not hold IEDA liable in any manner for the resulting changes. IEDA shall use best efforts to provide thirty (30) days' written notice to the Grantee of any legislative change. During the thirty (30)-day period, the parties shall meet and make a good faith effort to agree upon changes to the Agreement to address the legislative change. Nothing in this paragraph shall affect or impair IEDA's right to terminate the Agreement pursuant to the termination provisions.
- **30. JOINT AND SEVERAL LIABILITY.** If the Grantee is a joint entity, consisting of more than one individual, partnership, corporation or other business organization, all such entities shall be jointly and severally liable for carrying out the activities and obligations of this Agreement, and for any default of activities and obligations.
- **31. WAIVER.** Except as specifically provided for in a waiver signed by duly authorized representatives of IEDA and the Grantee, failure by either party at any time to require performance by the other party or to claim a breach of any provision of the Agreement shall not be construed as affecting any subsequent right to require performance or to claim a breach.
- 32. <u>CONFLICT OF INTEREST.</u> The Grantee represents, warrants, and covenants that no relationship exists or will exist during the Agreement period between the Grantee and IEDA that is a conflict of interest. The provisions of Iowa Code chapter 68B shall apply to this Agreement. If a conflict of interest is proven to IEDA, IEDA may terminate this Agreement pursuant to Paragraph 15 of this Agreement, and the Grantee shall be liable for any excess costs to IEDA as a result of the conflict of interest. The Grantee shall establish safeguards to prevent employees, consultants, or members of governing bodies from using their positions for purposes that are, or give the appearance of being, motivated by the desire for private gain for themselves or others with whom they have family, business, or other ties. The Grantee shall report any potential, real, or apparent conflict of interest to IEDA.
- **33. MAINTENANCE OF INSURANCE.** The Grantee shall maintain the Project property in good repair and condition, ordinary wear and tear excepted, and shall not suffer or commit waste or damage upon the Project property. If the Grantee is not the owner of the Project property, the Grantee shall require the property owner to maintain the Project property in good repair and condition, ordinary wear and tear excepted, and shall not suffer or commit waste or damage upon the Project property. The Grantee or owner of the

Agreement Number: 21-CTBF-025

Page 4 of 4

Project property shall pay for and maintain insurance as is customary for similar projects. This insurance shall be in an amount not less than the full insurable value of the Project property. The Grantee or the owner of the Project property shall name the Authority and the Grantee, if the Grantee is not the owner of the Project property, as mortgagees and/or an additional loss payee(s). If the Grantee is not the owner of the Project property shall provide the Grantee with a copy of each and every insurance policy in effect. The Grantee shall maintain a copy of each and every insurance policy in effect and shall provide copies to the Authority upon request.

- **34. DEVELOPMENT CONTRACT AGREEMENT.** Grantee shall provide IEDA with a copy of the Development Agreement between the owner of the Project property and the entity that will deconstruct, redevelop, or rehabilitate the community catalyst that is the subject of the Project. Grantee shall notify IEDA immediately if the Development Agreement is assigned and shall provide IEDA with a copy of the assignment.
- **35. IMMUNITY FROM LIABILITY.** Every person who is a party to the Agreement is hereby notified and agrees that the State, IEDA, and all of their employees, agents, successors, and assigns are immune from liability and suit for or from Grantee's, Project property owners' and/or contractors or subcontractors' activities involving third parties and arising from the Agreement. Pursuant to lowa Code chapter 669, IEDA and the State of lowa are self-insured against all risks and hazards related to this Agreement. No separate fund has been established to provide self-insurance, and the State of lowa is not obligated to establish any such fund during the term of this Agreement.
- **36. NONAGENCY.** The Grantee, the Project property owner(s), its or their employees, agents and any subcontractors performing under this Agreement are not employees or agents of the State or any agency, division or department of the State simply by virtue of work performed pursuant to this Agreement. Neither the Grantee nor the Project property owner's employees shall be considered employees of IEDA or the State for federal or state tax purposes simply by virtue of work performed pursuant to this Agreement.
- **37. HEADINGS OR CAPTIONS.** The paragraph headings or captions used in this Agreement are for identification purposes only and do not limit or construe the contents of the paragraphs.
- **38. DOCUMENTS INCORPORATED BY REFERENCE.** The following are hereby incorporated by reference:
 - (a) Agreement Scope of Work and Budget
 - (b) Iowa Economic Development Authority Award Letter as found in IowaGrants.gov.
- (c) Iowa Downtown Resource Center COMMUNITY CATALYST BUILDING REMEDIATION Grant Application, as found in IowaGrants.gov.
- **39.** ORDER OF PRIORITY. In the event of a conflict between documents, the following order or priority shall be applied:
 - (a) Articles 1-40 of this Grant Agreement.
 - (b) Agreement Scope of Work and Budget
 - (c) Iowa Economic Development Authority Award Letter as found in IowaGrants.gov.
- (d) Application, Iowa Downtown Resource Center COMMUNITY CATALYST BUILDING REMEDIATION Grant, as found in IowaGrants.gov.
- **40. INTEGRATION.** This Agreement contains the entire understanding between the Grantee and IEDA and any representations that may have been made before or after the signing of this Agreement, which are not contained herein, are nonbinding, void and of no effect. Neither of the parties has relied on any such prior representation in entering into this Agreement.

IN WITNESS WHEREOF, the parties have executed this Contract as of the Effective Date first stated.

RECIP	ENT: City of Webster City	
BY:	Mayor City of Webster City 400 2nd Street Webster City, Iowa 50595	Typed or Printed Name and Title
IOWA I	ECONOMIC DEVELOPMENT AUTHORITY:	
BY:	Brian Sullivan, Chief Programs Officer Community Development Division Iowa Economic Development Authority	

RESOLUTION NO. 2021 -

RESOLUTION APPROVING AND EXECUTING A DEVELOPMENT AGREEMENT BETWEEN THE CITY OF WEBSTER CITY, IOWA AND LOCAL INITIATIVE FOR TRANSFORMATION – WC, INC., FOR THE COMMUNITY CATALYST AND REMEDIATION GRANT PROGRAM.

WHEREAS, the City submitted a grant application to the Iowa Economic Development Authority (the "Authority") for a Community Catalyst Building Remediation Grant for a proposed Project located at 713 2nd Street, Webster City, Iowa 50595 to be completed at property owned by Local Initiative for Transformation – WC, Inc., ("LIFT-WC"); and

WHEREAS, the grant application was approved for this project by the Authority and accepted by the City upon the terms and conditions set out by the Authority; and

WHEREAS, LIFT-WC, as owner of the property, accepts the grant upon the terms and conditions set out in the Development Agreement; and

NOW THEREFORE BE IT RESOLVED, by the City Council of the City of Webster City, Iowa, that the Mayor and City Clerk are hereby authorized and directed to execute the Development Agreement with Local Initiative for Transformation – WC, Inc. related to the Community Catalyst Building Remediation Grant.

CITY OF WEBSTER CITY, IOWA

Passed and adopted this 20th day of September, 2021.

ATTEST:	John Hawkins, Mayor	
Karyl K. Bonjour, City Clerk	_	

DEVELOPMENT AGREEMENT

#21-CTBF-025

This Development Agreement ("Agreement") made this day _____ of September, 2021 by and between the CITY OF WEBSTER CITY, IOWA ("City") and LOCAL INITIATIVE FOR TRANSFORMATION - WC, INC., ("Developer").

WHEREAS, the City submitted a grant application to the Iowa Economic Development Authority ("IEDA") for a Community Catalyst Building Remediation Grant for a proposed Project located at <u>713 2nd Street</u>, Webster City, Iowa 50595 to be completed at property owned by Developer; and

WHEREAS, the Grant application was approved for this project by IEDA and accepted by the City upon the terms and conditions set out by IEDA; and

WHEREAS, the Developer, as owner of the property, accepts the grant upon the terms and conditions set out in this Agreement;

NOW, THEREFORE, in consideration of the mutual promises contained in this Agreement and other good and valuable consideration, the Parties agree as follows:

- 1. **PROJECT.** "Project" means the activities and other obligations to be performed or accomplished by the City and the Developer as described in this Agreement, in the Scope of Work set out herein and, in the application, submitted through lowaGrants.gov.
- 2. <u>PROJECT COMPLETION PERIOD.</u> The "Project Completion Period" commences with the Date of Award Letter from IEDA, June 14, 2021 and ends with the Project Completion Date set out in the grant, June 14, 2023.
- 3. <u>COSTS TO BE REIMBURSED.</u> The costs to be reimbursed under this agreement are those costs that are directly related to the Project, as set out in Section 261-45.2 of Iowa Administrative Code. Those costs specifically do not include expenditures for furnishings, appliances, accounting services, legal services, loan origination and other financing costs, syndication fees and related costs, developer fees, or the costs associated with selling or renting dwelling units whether incurred before or after completion of the Project.
- **4. PRIOR EXPENSES.** No expenditures made prior to the Date of Award Letter may be included as Project Costs.
- 5. MAINTENANCE OF INSURANCE. The Developer shall maintain the project property in good repair and condition, ordinary wear and tear excepted, and shall not suffer or commit waste or damage upon the project property. The Developer shall pay for and maintain insurance in an amount not less than the full insurable value of the project property. The Developer shall name the City and the IEDA as mortgagees and/or an additional loss payee(s). The Developer shall provide the City with a copy of each and every insurance policy in effect.
- 6. <u>SCOPE OF WORK.</u> The Project includes updating the building's mechanicals, installing the sprinkler system, building the elevator, and rehabilitating the first and second floor to accommodate commercial tenants and event rentals as more specifically described in the Grant application.

- 7. WORK RESPONSIBILITIES. Subject to the terms of this Agreement, Developer will be solely responsible for completing all work on the Project. Neither party will be considered an agent of the other for purposes of this Project, and each will hold harmless and indemnify the other for any damages suffered by any person or entity as a result of its own or its agents' acts or failures to act in performance of its obligations under this Agreement.
- **8. <u>FINANCIAL OBLIGATION.</u>** In addition to the Grant funding the parties agree *to* the following financial commitments.

The City shall commit an amount of \$50,000 to be used towards the abovenoted Scope of Work as outlined in the Grant application.

Any additional amounts necessary to complete the project shall be the responsibility of the Developer.

- 9. ASSIGNMENT OF AGREEMENT. The Parties may not assign, transfer or convey in whole or in part this Agreement, without the consent of each Party. Consent shall not be unreasonably withheld.
- **10. WRITING REQUIRED.** No change, modification, or termination of any of the terms, provisions or conditions of this Agreement shall be effective unless made in writing and signed by the Parties.
- 11. PAYMENT PROCEDURES FOR GRANT FUNDS. Payment under the Grant shall be made on a reimbursement basis. Requests for reimbursement shall be submitted at two points in the Project. The first request shall be made at the Project Mid-Point after costs directly related to the Project are equal or greater than 60% of the Grant Fund The final request for reimbursement shall be made within thirty (30) days of the Project Completion Date. Each request for reimbursement will include reports of the work completed, including photographs of the Project. Payments will be made to Developer within thirty (30) days of the receipt by the City of funds from the IEDA.

12. MISCELLANEOUS.

- a Any publications or media releases related to the Project will contain the following. This Project is Sponsored in Part by the Iowa Economic Development Authority and the City of Webster City, Iowa.
- b The City's obligation to provide funds is contingent on funds being available to the City from the IEDA under the Community Catalyst Grant Program Developer will hold the City harmless from any damage Developer sustains as a result of funds for the Project being unavailable through the Community Catalyst Grant Program
- c If the City's agreement with IEDA is modified in any way, this Agreement will be similarly modified, if necessary, to comply with or carry out the obligations of the IDEA agreement. Developer will hold the City harmless from any damage. Developer sustains as a result of modifications to the City's agreement with IEDA over which the City has no control
- The City's Mayor, City Council members, and employees, and their immediate family members will not be paid for any work they perform on the Project through contracts with the Developer unless that work was contracted through a competitive bidding process.

13 **ENTIRE AGREEMENT.** This Agreement contains the entire understanding between the City and the Developer with respect to the Project contained herein.

IN WITNESS WHEREOF the parties have executed this Agreement at Webster City, Hamilton County, Iowa, the day and year first stated.

CITY OF WEBSTER CITY, IOWA	
By: John Hawkins, Mayor	Karyl Bonjour, City Clerk
LOCAL INITIATIVE FOR TRANSFORM	IATION - WC, INC DEVELOPER
By: Lindsay Henderson, President	
By: Darcy Swon, Secretary	

August 31, 2021

Office of City Manager 400 Second Street Webster City, IA 50595

To Whom It May Concern:

The Webster City High School National Honor Society would like to request a permit for the WCHS Homecoming parade. The parade will take place on Friday, October 1. It will start at approximately 2:30 PM with parade entries arriving approximately at 1:30.

The proposed parade route would begin at West Twin Parks on Seneca Street at the Bank Street intersection. The participants would line up from north to south on Seneca Street from that intersection. The parade would travel north to Second Street and then turn west and travel to Des Moines Street and continue to the Webster City Middle School where the parade would conclude.

If you have any questions, please contact me, Karen Daniels, at 515-832-9210. Please provide me with a written confirmation of your approval which may be sent to the above address.

Your consideration is appreciated.

Kåren Daniels

National Honor Society Advisor

ELECTRIC REPORT FOR THE MONTH OF AUGUST 2021

(Production Month- July 2021; Billing Month (Due) - August 2021

_	MONTH August	Year to Date 2021	MONTH August	Year to Date 2020
TOTAL PURCHASED POWER K.W.	10,865,922	72,266,116	11,491,624	70,894,281
Gross K.W. Generated For Maint. For Corn Belt	0 27,810	0 59,730	0 0	29,610 0
Station Power K.W.	16,078	161,733	11,884	134,029
NET K.W.TO BOARD	10,849,844	72,104,383	11,479,740	70,760,252
Billed by Clerk's Office to Customers K.W:				
Commercial Sales	2,448,721	17,801,955	2,384,736	16,793,795
Industrial Sales	2,931,292	20,973,613	3,165,915	20,482,352
Residential Sales	3,768,341	22,463,161	3,904,229	22,419,140
Sales for Resale-Wholesale	835,000	5,602,400	935,200	5,673,000
City Departments & Street Lights	377,267	3,229,984	374,146	3,333,036
KILOWATTS UNACCOUNTED	489,223	2,033,270	715,514	2,058,929
Percentage of Unaccounted for	4.51%	2.82%	6.23%	2.91%
LOAD COMPARISON	2021		2020	
Peak K.W. Demand	23,574		23,338	
Purchased Power	10,865,922		11,491,624	
Net to Board	10,849,844		11,479,740	
REMARKS:				

CITY OF WEBSTER CITY, IOWA - UTILITY REPORT ELECTRIC UTILITY PURCHASES & SALES - 2021

			Pur Pwr		Col D Net to Board					
Purch.	Billing	Month	lessStaPwr	Month	less Col E Mo billed		Yr To Date	Yr To Date	Yr To Date	Yr To Date
Power	Month	Purch.Power	= Net to Board	Billed KWh	Mo Unaccounted		Purch.Power	Billed &SPwr		Unaccounted
Period	(Due)	kWh	kWh	less StaPwr	For	For %	less sta pwrkWh	kWh	kWh	For %
Dec	Jan 2021	9,160,377	9,140,322	9,054,143	86,179	0.94%	• •	9,054,143	86,179	0.94%
Jan Feb	Feb 2021 Mar 2021	8,989,280 8,875,731	8,966,832 8,833,799	8,695,766 8,260,627	271,066 573,172	3.02% 6.49%	• •	17,749,909 26,010,536	357,245 930,417	1.97% 3.45%
Mar	Apr 2021	8,270,547	8,247,952	7,772,615	475,337	5.76%		33,783,151	1,405,754	3.43%
Apr	May 2021	7,517,255	7,504,061	7,772,013	145,064	1.93%	•	41,142,148	1,550,818	3.63%
May	Jun 2021	8,002,656	7,989,581	8,326,004	(336,423)	-4.21%	• •	49,468,152	1,214,395	2.40%
Jun	July 2021	10,584,348	10,571,992	10,242,340	329,652	3.12%	• •	59,710,492	1,544,047	2.52%
July	Aug 2021	10,865,922	10,849,844	10,360,621	489,223	4.51%		70,071,113	2,033,270	2.82%
Aug	Sept 2021									
Sep	Oct 2021									
Oct	Nov 2021									
Nov	Dec 2021									
	TOTALS	72,266,116	72,104,383	70,071,113	2,033,270					
	Billings									
	By Type of			City Depts &				Station	Billed & Sta. Pwr	
	Serv-kWh	Commercial	Industrial	Street Lights	Residential	Wholesale		Power-N/C	Total	Bill&Sta.Pwr Tot
	Jan 2021	2,067,683	2,683,800	457,490	2,898,070	947,100		20,055	9,074,198	8,888,956
	Feb 2021	2,304,708	2,407,337	446,022	2,911,099	626,600		22,448	8,718,214	8,844,625
	Mar 2021 Apr 2021	2,287,852 1,976,917	2,352,157 2,721,476	425,878 405,038	2,489,540 2,073,484	705,200 595,700		41,932 22,595	8,302,559 7,795,210	7,711,547 7,626,489
	May 2021	1,927,561	2,583,181	352,761	1,917,494	578,000		13,194	7,793,210	7,285,904
	Jun 2021	2,162,897	2,467,709	405,164	2,755,934	534,300		13,075	8,339,079	7,472,839
	July 2021	2,625,616	2,826,661	360,364	3,649,199	780,500		12,356	10,254,696	10,228,882
	Aug 2021	2,448,721	2,931,292	377,267	3,768,341	835,000		16,078	10,376,699	10,776,110
	Sep 2021									
	Oct 2021									
	Nov 2021									
	Dec 2021									
	TOTALS	17,801,955	20,973,613	3,229,984	22,463,161	5,602,400		161,733	70,232,846	68,835,352
	BILLING	Commercial	Industrial	City Depts. &	Residential	Wholesale		Station	TOTAL	PREVIOUS
	AMOUNT	Sales	Sales	St. Light Sales	Sales	Sales		Power	SALES	YEAR
	Jan 2021	\$247,539.39	\$252,774.59	\$47,689.13	\$372,724.09	\$82,729.97		N/C	\$1,003,457.17	\$964,047.71
	Feb 2021	\$269,389.33	\$217,887.74	\$47,528.00	\$374,166.41	\$64,232.34		N/C	\$973,203.82	\$987,081.59
	Mar 2021 Apr 2021	\$268,046.73 \$238,032.45	\$227,271.24 \$240,873.32	\$45,696.33 \$43,348.60	\$334,734.31 \$295,391.22	\$69,282.99 \$58,552.14		N/C N/C	\$945,031.60 \$876,197.73	\$896,470.43 \$877,841.63
	May 2021	\$233,873.13	\$220,897.19	\$39,114.93	\$280,391.78	\$50,332.14		N/C	\$831,450.72	\$810,754.73
	Jun 2021	\$256,725.84	\$215,533.33	\$43,806.20	\$360,297.17	\$59,409.71		N/C	\$935,772.25	\$869,292.05
	July 2021	\$300,867.52	\$257,130.21	\$39,853.47	\$445,558.97	\$77,766.94		N/C	\$1,121,177.11	\$1,093,886.76
	Aug 2021	\$286,331.29	\$243,886.59	\$41,558.59	\$460,415.21	\$81,664.54		N/C	\$1,113,856.22	\$1,130,833.96
	Sep 2021	, ,	,		. ,	. ,			. , ,	, , ,
	Oct 2021									
	Nov 2021									
	Dec 2021									
	TOTALS	\$2,100,805.68	\$1,876,254.21	\$348,595.25	\$2,923,679.16	\$550,812.32			\$7,800,146.62	\$7,630,208.86
	Number of			City Depts &						Previous
	Customers	Commercial	Industrial	St. Lights	Residential	Wholesale			Total	Year
	Jan 2021	519	8	44	3,872	3			4,446	4,441
	Feb 2021	514	7	44	3,870	3			4,438	4,426
	Mar 2021	518	7	44	3,874	3			4,446	4,460
	Apr 2021	513 521	/	48	3,903	3			4,474	4,469
	May 2021	521 510	<i>[</i>	48 47	3,883	3			4,462	4,446 4,456
	Jun 2021 July 2021	519 519	7	4 <i>7</i> 47	3,891 3,908	3			4,467 4,484	4,456 4,471
	Aug 2021	518	7	47	3,886	3			4,464 4,461	4,464
	Sep 2021	010	1	77	5,555	3			7,701	7,707
	Oct 2021									
	Nov 2021									
	Dec 2021									

WATER PLANT REPORT FOR THE MONTH OF AUGUST 2021

(Production Month-July 2021 Billing Month (Due) - August 2021

	MONTH August	Year to Date 2021	MONTH August	Year to Date 2020
Total Gallons Pumped from WellsInf	26,762,000	191,743,000	28,980,000	194,067,000
Average Gallons Pumped	(863,290)		(934,838)	
Gallons for Sludge	77,550	573,400	65,800	430,050
Total Gallons to Water Plant	26,684,450	191,169,600	28,914,200	193,636,950
Gallons to Distribution System From From Water Plant (Effluent reading)	32,502,000	219,787,000	31,496,000	206,127,000
TOTAL TO SYSTEM - CUBIC FEET	4,344,885	29,381,246	4,210,402	27,555,170
Billed by Clerk's Office to Customers Cubic Feet	2,949,900	20,590,400	3,026,000	20,058,900
Billed by City Departments Cubic Feet Used by City Departments, but not	353,800 3,303,700	2,002,600 22,593, <i>000</i>	313,700 3,339,700	1,595,400 21,654,300
billed-estimated Cubic Feet Fire	0	0	0	0
Meter	0	0	0	0
Sew. Disp.	0	0	0	0
Street,Water,SewerDistribution,Line Est (main breaks,hydrant flush,sewer,valve rpr,w.tower,	13,368	194,905	13,368	191,847
Water Plant filter backwash	127,050	1,016,400	127,050	1,016,400
Ground storage tank loss Recreation-Drink.Fount.	4,547	18,041	4,547	18,041
Cemetery	400	1,600	400	1,600
Change in Distribution System	0	0	0	0
Used by Contractor	0	0	0	0
CUBIC FEET UNACCOUNTED FOR	895,820	5,557,300	725,337	4,672,982
Percentage of Unaccounted for	20.62%	18.19%	17.23%	16.96%
NOTE: 33 loads of lime sludge hauled to farm ground			NOTE: 28 loads of li hauled to far	

WATER UTILITY PRODUCTION SALES & USAGE 2021

	Billing	Month to	Month Billed &	Month	Month	Yr to DateTo	Yr to Date Billed	Yr To Date	Yr To Date
Prod	Month	Distribution	Unbilled	Unaccounted	Unaccounted	Distribution	& Unbilled	Unaccounted	Unaccounted
Mo.	(Due)	System C/F	Usage C/F	For C/F	For %	System C/F	C/F	For C/F	For %
Dec	Jan 2021	3,127,323	2,715,312	412,011	13.17%	3,127,323	2,715,312	412,011	13.17%
Jan	Feb 2021	3,219,028	2,579,526	639,502	19.87%	6,346,351	5,294,838	1,051,513	16.57%
Feb	Mar 2021	3,055,269	2,643,718	411,551	13.47%	9,401,620	7,938,556	1,463,064	15.56%
Mar	Apr 2021	3,629,427	2,729,218	900,209	24.80%	13,031,047	10,667,774	2,363,273	18.14%
Apr	May 2021	3,610,311	2,946,865	663,446	18.38%	16,641,358	13,614,639	3,026,719	18.19%
May	Jun 2021	3,942,640	3,290,418	652,222	16.54%	20,583,998	16,905,057	3,678,941	17.87%
June	July 2021	4,452,364	3,454,097	998,267	22.42%	25,036,362	20,359,154	4,677,208	18.68%
July	Aug 2021	4,344,885	3,449,065	895,820	20.62%	29,381,246	23,823,946	5,557,300	18.19%
Aug	Sep 2021								
Sep	Oct 2021								
Oct	Nov 2021								
Nov	Dec 2021								
	TOTALS	29,381,247	23,808,219	5,573,028					
						Used by City Dep			
	Billings & Usage					i.e. water breaks		Previous	Previous
	By Type of					flush.etc.		Year	Year
	Service-C/F	Commercial	Industrial	City Depts.	Residential	Not metered	Total		Produced
	Jan 2021	626,700	436,700	143,200	1,357,600	151,112	2,715,312	2,720,638	3,201,248
	Feb 2021	624,000	362,200	144,000	1,234,000	215,326	2,579,526	2,535,719	3,223,038
	Mar 2021	728,300	365,900	188,000	1,221,100	140,418	2,643,718	2,453,999	3,046,847
	Apr 2021	679,000	426,400	260,800	1,222,600	140,418	2,729,218	2,601,518	3,335,330
	May 2021	869,200	391,700	230,100	1,310,500	145,365	2,946,865	2,787,765	3,234,401
	Jun 2021	976,600	387,600	355,600	1,425,400	145,218	3,290,418	2,963,218	3,452,166
	July 2021	881,900	546,000	327,100	1,567,100	145,365	3,467,465	3,334,266	3,851,738
	Aug 2021	853,100	557,900	353,800	1,538,900	145,365	3,449,065	3,485,065	4,210,402
	Sep 2021								
	Oct 2021								
	Nov 2021								
	Dec 2021								
	TOTALS	6,238,800	3,474,400	2,002,600	10,877,200	1,228,587	23,821,587	22,882,188	27,555,170
	BILLING	Commercial	Industrial	City Depts.	Residential	City Depts	TOTAL	PREVIOUS	
	AMOUNT	Sales	Sales	Sales	Sales	Not Sold	SALES	YEAR	
	Jan 2021	\$30,188.90	\$14,925.32	\$5,080.34	\$101,377.49	N/C	\$151,572.05	\$ 149,828.76	
	Feb 2021	\$29,963.33	\$12,609.74	\$5,074.60	\$94,366.33	N/C	\$142,014.00	\$ 143,415.60	
	Mar 2021	\$33,990.49	\$12,717.93	\$6,436.20	\$93,238.68	N/C	\$146,383.30	\$ 137,776.78	
	Apr 2021	\$32,191.82	\$14,582.18	\$8,753.43	\$94,849.40	N/C	\$150,376.83	\$ 146,410.51	
	May 2021	\$38,998.21	\$13,578.69	\$7,892.97	\$99,023.24	N/C	\$159,493.11	\$ 154,945.98	
	Jun 2021	\$41,995.21	\$13,388.92	\$11,897.62	\$104,969.16	N/C	\$172,250.91	\$ 160,774.02	
	July 2021	\$38,541.66	\$18,474.10	\$10,979.17	\$111,259.81	N/C	\$179,254.74	\$ 174,128.34	
	Aug 2021	\$38,469.14	\$18,826.23	\$11,866.96	\$110,082.11	N/C	\$179,244.44	\$ 179,013.97	
	Sep 2021	φου, 100.11	Ψ10,020.20	Ψ11,000.00	Ψ110,002.11	14/0	Ψ170,211.11	Ψ 170,010.07	
	Oct 2021								
	Nov 2021								
	Dec 2021								
		A 004 000 70	* 440.400.44	407.004.00	4000 400 00		44 000 500 00	* 4	
	TOTALS	\$284,338.76	\$119,103.11	\$67,981.29	\$809,166.22		\$1,280,589.38	\$1,246,293.96	
	Number of	_	_	_	_			Previous	
	Customers	Commercial	Industrial	City Depts.	Residential			Year	
	Jan 2021	346	9	13	3,167		3,535	3,532	
	Feb 2021 Mar 2021	344 354	8	13 13	3,169		3,534 3,545	3,516 3,523	
		354 352	8	16	3,170		3,545	3,523	
	Apr 2021				3,190		3,566 3,560	3,547	
	May 2021	353	8	17	3,182		3,560	3,538	
	Jun 2021	355 355	8	17	3,194		3,574	3,560	
	July 2021	355	8	17	3,200		3,580	3,552	
	Aug 2021	354	8	17	3,192		3,571	3,555	
	Sept 2021								
	Oct 2021								
	Nov 2021								
	Dec 2021								

WASTEWATER TREATMENT PLANT REPORT FOR THE MONTH OF AUGUST 2021

<u>-</u>	MONTH August	Year to Date 2021	MONTH August	Year to Date 2020	_
Total gallons flow	27,873,000	233,498,500	25,847,000	364,407,000) gal
Average daily flow	899,000		833,774		gal/da
Percentage treated	100		100		%
Total gallons raw sludge	126,175	1,004,527	108,257	1,006,107	7 gal
Total gallons digested sludge out	0		0		gal
Total gallons sludge transferred to storage tank	180,480		97,760		gal
Total gallons supernatant returned	116,071		112,760		gal
Methane gas produced	32,244		131,239		cu.ft.
Average effluent CBOD (25 mg/l aver. 40 mg/l max.)	9.3		15		mg/l
Number of days max. limit was exceeded	0		0		da
Average % removal	97.7		95		%
Average effluent suspended solids (30 mg/l aver. 45 mg/l max.)	10.4		9		mg/l
Number of days max. limit was exceeded	0		0		da
Average percent removal	96.9		97.2		%
Average effluent ammonia nitrogen "August 1.0 mg/l average, 16.2 mg/l max. limitation)	0		0.852		mg/l
Number of days max. limit was exceeded	0		0		da

INCIDENT ANALYSIS - DAY

09/01/2021 Date

Time 7:57:54AM

Agency Webster City Police Department

08/01/2021 Thru 08/31/2021 Report CFS03 **Dates**

Activity		Sun	Mon	Tue	Wed	Thur	Fri	Sat	Total
Agency:	WCPD Webster City Police Dep	partment							
×		0	0	0	1	0	0	0	1
01050	Traffic Accident PD	2	2	3	0	1	4	1	13
01096	Mental Subject	0	2	0	0	0	0	0	2
1050H	Hit And Run	0	1	1	0	0	0	3	5
1050I	Traffic Accident Injury	1	0	1	0	0	0	0	2
911P	911P Phone Dispatched	0	1	0	0	0	0	2	3
911R	911 Radio Dispatched	4	12	4	3	3	11	4	41
ALARM	Alarm Actual/False	1	0	2	3	2	0	3	11
ANIM	Animal Complaint	5	7	7	4	12	12	2	49
ASSAG	Asssit Other Agency	. 6	3	3	2	4	2	6	26
ASSLT	Assault	0	0	0	0	0	1	0	1
ASSSO	Assist Sheriffs Office	1	1	1	0	0	1	1	5
BIKE	Bicycle Violations	3	2	9	0	2	2	2	20
BURG	Burg/Breaking & Entering	1	0	0	1	1	1	1	5
BURN	Burning Complaint	0	1	1	0	0	0	0	2
CIVIL	Civil Disputes	0	0	0	0	0	0	1	1
CR	Commercial/Resd Patrol	63	48	62	34	35	40	54	336
DIREC	Directed Assignment	8	6	7	4	3	5	8	41
DISO	Disorderly Conduct	0	0	1	0	2	0	0	3
DOM	Domestic Disturbances	2	2	3	1	1	1	0	10
DP	Downtown Foot Patrol	2	5	6	3	2	2	3	23
DRIVE	Driving Complaints	3	4	5	2	3	4	3	24
DRUG	Drug/Narcotics/Equipment	1	1	0	0	0	0	0	2
FIRE	Fire	1	4	0	0	1	2	3	11
FOLL	Follow Up	9	15	11	0	4	8	23	70
FOOT	Foot Patrol	0	0	1	0	0	3	2	6
FRAUD	Fraud	0	4	1	1	4	1	0	11
FUNER	Escort/Funeral	0	3	0	0	0	2	1	6
HARR	Harassement	1	3	3	0	2	3	0	12
INTOX	Intoxication	1	0	0	0	0	1	0	2
JUNKV	Junk/Abandoned Vehicles	2	8	3	22	0	0	1	36
MISC	All Other Offenses	0	0	1	0	0	0	0	1
MISS	Missing Person	0	0	0	0	1	1	0	2
MOTOR	Motorist Assist	7	3	4	1	3	2	5	25
MVT	Motor Vehicle Theft	0	0	0	0	1	0	0	1
NOISE	Noise Complaints	2	2	0	1	0	2	4	11
OPEN	Open Window/Door	1	0	2	2	1	0	2	8
PARK	Parking Violations	7	8	6	5	6	8	7	47
PROJA	Project Awareness	0	2	7	6	4	2	0	21
PROP	Lost/Found Property	2	1	3	1	3	2	4	16
PUB	Assistance Public	31	16	13	16	20	21	23	140
SEXA	Sex Abuse	0	1	1	0	0	0	0	2
SHOP	Shoplifting	1	0	0	0	0	0	0	1
SOR	Sex Offender Reg Checks	0	0	0	0	0	0	2	2
STAP	Staionary Patrol	3	2	8	2	3	6	3	27
STR	Debris/Street Problems	0	0	1	1	3	2	0	7
SUSP	Suspicious Activity	20	11	17	7	4	6	4	69
TCS	Traffic Control/School	0	2	2	2	1	2	0	9
THEFT	Theft	3	3	2	1	4	4	2	19
TIP	Tip	0	0	1	0	0	0	0	1
Tobac	Tobacco Violation	0	0	î	0	0	0	0	1
TRANS	Transient	0	1460of	201 0	1	0	0	0	1
		v			•		~	_	•

Page 1 of 2

INCIDENT ANALYSIS - DAY

Date

09/01/2021

Time

7:57:54AM

Report

CFS03

Agency

Webster City Police Department

Dates

08/01/2021


Thru

08/31/2021

Activity		Sun	Mon	Tue	Wed	Thur	Fri	Sat	Total
TRASH	Trash Violation	0	1	0	0	0	1	0	2
TREES	Trees/Wires Down	0	0	0	1	0	0	0	1
TRESP	Criminal Trespass	0	1	0	2	0	0	0	3
TS	Traffic Stop	51	24	24	41	14	31	34	219
UNLOC	Vehicle Unlock	4	0	0	6	0	2	3	15
UTIL	Utility Problems	3	5	4	1	5	3	5	26
VAND	Vandalism	1	1	0	0	2	2	0	6
VC	Vacation House Watch	0	2	2	0	0	1	0	5
VIOL	Violation Restraining Ord	1	0	0	0	1	0	1	3
WARR	Warrant Served	1	1	3	1	0	1	0	7
WEED	Weed/Grass Complaint	0	13	2	0	0	3	0	18
WELF	Welfare Check	1	3	0	4	0	2	0	10
WIND	Public Window Assist	1	4	4	1	4	4	4	22
Webster C	City Police Department Agency Total	257	241	243	184	162	214	227	1,528
	Total	257	241	243	184	162	214	227	1,528

									Status			Cert. Mail Sent					
DATE	CFS#		Reason for Call	Reported	Initial Findings	Violation Status	Next Follow-Up Due	Latest Follow-Up Date	Post	Follow-up info	Owner/Address/Contact	to Owner (Date/meen if	Return Receipt				
									Follow-Up			sent)	(Date Received)	Tenant (green if se	nt) Additional	Notes	
7/9/2021	202100008022	Junk East of serage.	2	12	u	E	8/24/2021	7/31/2021	A	7/17-plastic chemical tote, card table, old cardboard in back yard. 7/22 - spoke with	Sundancer Investments, 1442 NE Faistaff Ln. Ankeny, IA 50021.						13 32-2/13) Offensive Smells 14 32-2/14) Parked Vehicles
7/21/2021	202100008514	16 526 Richardson Dr.	2	1	u	t	8/23/2021	8/14/2021	A	7/22- call made to Cory 5, to inquire about city action. Cory says he just doing anything							CONTACTED:
7/26/2021		17 1112 Third St	1	12	u	t	9/1/2021	7/31/2021	A	7/25-call, no answer. 7/30-rediner has	Brinkman, Aaron 1112 3rd St,	8/1/2021					N No
7/30/2021	202100008655	iunk around house. Reciper on parking 21 2137 Third St	1	18	u	t	8/23/2021	8/14/2021	A	been moved off parkins, but lunk still 8/9- still long grass. Spoke to Steven at	Webster City. Lynn(835-1579) Brinkman, Joshua A. 1575 230th St,						ACTION: 99 99 Other
7/30/2021	202100008831	23 1033 Third St		28		-	8/15/2021	8/14/2021	-	Peoples. They will have crew get it mowed. 8/9-still lone grass. Called left msg. 8/14-	Webster City , IA 50595, 515-297- Jones, Matthew L. Fort Dodge.						REPORT STATUS: E E Existing/Open
7/30/2021	202100008833	grass		18	u	ı.	8/15/2021	8/14/2021	^	not mowed. 8/23- not mowed. Unable to	Unknown, 515-835-3435			1			
8/9/2021	202100009303	55 1116 Cottage Rd weeds by fence/rental	2	18	u	n			A	8/10- observed weeds by fence. 8/24- still there, send letter, Letter sent 8/24.	Wagner, Judith A 1116 Cottage Rd, Webster City, IA	8/24/2021	8/27/2021				
8/16/2021	202100009974	70 0&P LTS 8-21 & SPT LT 15 BLK 111 weeds/grass	2	18	u	n	9/1/2021		A	8/23- observed, mailed grass notice.	First Baptist Church Of W C, 543 Division St. Webster City . IA 50595	8/23/2021	8/26/2021				
8/16/2021	202100009971	71 63E Ohio St	2	18	u	п	9/1/2021		A	8/23- observed, mailed grass notice to owner in Grimes, and residence.	Stock, Susan E, 1113 SW 9th LN, Grimes . IA 50111	8/23/2021		8/23/2021	tenant o	opy return to sende	r
8/17/2021	202100009972	72 704 FairMeadow Dr	2	18	u	n	9/1/2021		A	5/23- observed, mailed grass notice.	Linderman, Matthew & Alicia, resident	8/23/2021	8/25/2021				
8/23/2021	202100009072	75 728 First 92	1	1	u	n			A		Goodpaster, Derrick J, resident, PO						
8/24/2021		iunk vehicle. Dodee dakota fil 522 78 1425 Second St	2	12		n			Α.	B/23- observed. Send letter.	Box 317, Webster City , IA 50595- Cells-Martinez, Luis Orlando &						
8/25/2021	202100010046	Junk all over property 79 SIGNWalnut St		_					-	8/27 observed.	SanJuan-Terrones, Ana Elizabeth,						
8/25/2021	202100010178	trash piled in driveway corner willson/walnut	2	9	u	n			_ ^	8/25- observed	Humble, Ann M, resident.						
8/30/2021	202100000378	earbase piled at curb and in front of house	2	9	u	n			A	9/1- observed	Mann-Son Properties, LLC, no address?						
		81	-														
		82										1					
		#3										1		1			
	1	54							-								
												L		J			

Report Data		
Open Case Carryover	25	
Nuisance Calls (this report)	76	
New Cases (since last report)	42	
Qty. New Cases Community	28	
Qty. New Cases Self-Initated	14	
Current Open Cases	49	
Closed Cases (since last report)	18	
Unfounded Cases	10	



Report Data	
Open Case Carryover	25
Nuisance Calls (this report)	76
New Cases (since last report)	42
Qty. New Cases Community	28
Qty. New Cases Self-Initated	14
Current Open Cases	49
Closed Cases (since last report)	18
Infounded Cococ	

FIRE DEPARTMENT REPORT

August 2021

ALARMS

DATE	TIME	<u>ADDRESS</u>	TYPE OF SITUATION FOUND
8-1	1044	1605 Collins	Smoke detector activation
8-7	1045	611 Second st.	Alarm system activation
8-8	0130	1749 Lynx Ave	False alarm
8-8	2105	2121 Bach Grove Ave	Building Fire
8-9	0636	2121 Bach Grove Ave.	Building Fire
8-10	0730	718 First St.	Unauthorized Burning
8-16	2250	1007 Funk St.	Building Fire
8-20	2042	1104 First ST.	False alarm
8-21	1008	1124 college st.	Alarm malfunction
8-23	1814	1101 Des Moines Ave	Overpressure rupture, explosion, overheat
8-24	0836	700 Superior st.	Gasoline spill
8-29	1105	1620 Sparboe st.	Alarm activation – no fire
8-29	1130	700 Ohio st.	Vehicle accident cleanup
8-30	2105	1112 Third st.	Building Fire

Year to Date Total = 74

August Total = 14

TRAINING

	TIME	TYPE OF TRAINING	<u>HOURS</u>	<u>PERSONNEL</u>
8-9	1800	Driving skills course	2	27
8-23	1800	High angle rescue	2	27

Year to Date Total = 593

August Total =108

INSPECTIONS

DATE	BUSINESS	REASON FOR INSPECTION
8-23	Webster City Financial	Occupancy Load
8-27	La Perla Rocha	Occupancy Load

Year to Date Total = 21

August Total =2

MISCELLANEOUS

<u>DATE</u>	<u>TIME</u>	<u>EVENT</u>
8-4		Flush of the month
8-10		Community service work
8-14		Physical agility testing for new volunteer
8-25		Annual Ladder inspection

MEETING ROOM

<u>DATE</u>	<u>TIME</u>	<u>USED BY</u>
ı		



NSPECTOR:

DATE	TIME		REASON	ACTIVITY	FINDING	ACTION	REASON:
8/2/2021	2:49 PM	1 400 Closz Dr. (NEW Construction)(John Deere) Site Visit (8" Water Main Tap)(GREEN)	1	11(a)	30	40	01 Routine Inspection 02 Complaint Inspection
8/2/2021	3:17 PM	2 637 Second St. (UNSAFE Exterior Wall) D.B.I. (Follow-Up)(AMBER)	2	20	31	47	03 Routine re-Inspection 04 Complaint Re-Insp.
8/3/2021	12:06 PM	3 608 Des Moines St. (Load Bearing Wall) Site Visit (1st Walk-Through)	1	13©	30	40	05 Permit Research ACTIVITY:
8/3/2021	12:41 PM	4 403 Broadway St. (UNSAFE Bldg) D.B.I. (Secured Bldg & UNSAFE Signs)	2	20	31	47	10 Mechanical 11 Plumbing
8/3/2021	1:37 PM	5 714 Willson Ave. (NEW Fence Q's) Site Visit (Setback & 1st Photos)	5	13(a)	30	40	a. Service-Sewer-Water b. Rough In
8/3/2021	1:49 PM	6 1437 Second St. (NEW Detached Garage) Site Visit (Reinforcement)	- 1	13(b)	30	40	c. Under Slab
8/3/2021	2:13 PM	7 608 Des Moines St. (Load Bearing Wall) Site Visit (Above Ceiling Inspection)	1	13©	30	40	12 Electrical a. Service
8/3/2021	2:50 PM	8 613 Ohio St. (NEW 2nd Floor) Site Visit (Setback & 1st Photos)	5	13(a)	30	40	b. Rough In c. Final
8/3/2021	3:16 PM	9 1605 Broadway St. (Addition Garage) Site Visit (Setback & 1st Photos)	5	13(a)	30	40	13 Building a. Zoning
8/3/2021	3:49 PM	10 1705 Second St. (Addition & Remodel)(Karl Chevrolet) Site Visit (8" Water Main Tap)(GREEN)	1	11(a)	30	40	b. Footing c. Framing
8/5/2021	10:06 AM	11 400 Closz Dr. (NEW Construction)(John Deere) Site Visit (Water Service Line)	1	11(a)	30	40	d. Sheet Rock e. Final
8/5/2021	11:49 AM	12 719 Des Moines St. (Water Reconst.) Site Visit (Final)(GREEN)	1	11(a)	30	40	14 Entrance 15 Demolition
8/5/2021	1:46 PM	13 1108 Division St. (NEW Detached Garage) Site Visit (Setback & 1st Photos)	5	13(a)	30	40	16 Moving 17 Excavation
8/5/2021	2:06 PM	14 1501-1509 Beach St. (NEW Fences) Site Visit (Final)(GREEN)	1	13(e)	30	40	18 Mobile Home 19 Sign
8/5/2021	2:46 PM	15 700 Oakwood Dr. (Recon. Sewer Service Line) Site Visit (Final)(GREEN)	1	11(a)	30	40	20 Unsafe Building 21 Property Maintenance
8/5/2021	3:33 PM	16 1041 Second St. (NEW Sign)(El Taco Riendo) Site Visit (Final)(GREEN)	1	19	30	40	22 Other <u>NUISANCE:</u>
8/5/2021	3:44 PM	17 608 Des Moines St. (Load Bearing Wall) Site Visit (Ceiling Opened Up)(Basement)	1	13©	30	40	26 Weeds or Grass 27 Rubbish &/or Debris
8/5/2021	4:08 PM	18 1105 Prospect St. (NEW Fence) Site Visit (Setback & 1st Photos)	5	13(a)	30	40	28 Other
8/5/2021	4:32 PM	19 530 Second St. (OLD Fence Q's) Site Visit (Fence Research Q's)	1	13	30	40	FINDINGS: 30 Satisfactory
8/5/2021	2:58 PM	20 1705 Second St. (Addition & Remodel)(Karl Chevrolet) Site Visit (Water Service Line)(GREEN)	1	11(a)	30	40	31 Unsatisfactory 32 Continued Unsatisfactor 33 Permit Needed
8/6/2021	1:39 PM	21 813 Superior St. (Sewer Service Line Reconst.) Site Visit (1st Photos)	5	11(a)	30		34 City Not Involved
3/6/2021	1:57 PM	22 1705 Second St (Addition & Remodel)(Karl Chevrolet) Site Visit (Water Service Line)(GREEN)	1	11(a)	30	40	35 Not Home 36 Other
3/9/2021	8:44 AM	23 1425 E. Second St. (Exterior Fuel Tank) Site Visit (Setback & 1st Photos)	5	22	30	40	ACTION: 40 No Cause for Action 41 Abatement
3/9/2021	8:59 AM	24 2528 Briggs Woods Rd. (NEW Dwelling) Site Visit (Setback & 1st Photos)(Two Mile Limit)	5	13(a)	30	40	42 Condemnation 43 Demolition
3/9/2021	9:07 AM	25 3501 Millards Ln. (DEMO Accessory Bldg) Site Visit (DEMO Complete)(NO Permit)	1	15	30	411	44 Vacate Order Issued
3/9/2021	9:20 AM	26 1501 Superior St. (NEW Sign) Site Visit (Final)(GREEN)(Boone River Financial)	1	19	30	40	45 Office Hearing 46 Show Cause Action
0	I Talamata est	Sand Time (Final (GREEN) (BOOTHE RIVER FINANCIAL)					47 Other



INSPECTOR:

DATE	TIME		REASON	ACTIVITY	FINDING	ACTIO	N REASON:
8/9/2021	9:24 AM	1 408 Boone St. (Exterior Siding Violation)	2	28	41	47	01 Routine Inspection
3.4.002	S MODELLE	D.B.I. (Verbal Agreement w/Tenant 30 days)	100	20		1	02 Complaint Inspection
8/9/2021	9:28 AM	2 711 Seneca St. (NEW Sign)	1	19	30	40	03 Routine re-Inspection
		Site Visit (Final)(GREEN)		13		40	04 Complaint Re-Insp.
8/9/2021	1:45 PM	3 608 Des Moines St. (Load Bearing Wall)	1	13©	30	40	05 Permit Research
To MINERY	1925 (20 es)	Site Visit (Header Installed)(AMBER)	4000	136	30	40	ACTIVITY:
8/9/2021	2:02 PM	4 1000 Grove St. (Remodel-Load Bearing)	1	120	20	1 40	10 Mechanical
0,0,200	2.02.110	Site Visit (Drywall)(GREEN)	1	13©	30	40	11 Plumbing
8/9/2021	2:25 PM	5 904 Second St. (Owner)(Siding Violation)	Rai State			3 (25) F	a. Service-Sewer-Water
0/5/2021	2123 (14)	D.B.I. (Send 1st Violation Letter)	2	21	31	47	b. Rough in
8/10/2021	7:56 AM	6 1705 Second St. (Addition & Remodel) (Karl Chevrolet)					c. Under Slab
0,10,2021	7.50 AIV	Site Visit (#1 Water Service Line)(GREEN)	1	11(a)	30	40	d. Final
8/10/2021	7:58 AM	7 1705 Second St. (Addition & Remodel)(Karl Chevrolet)	ANGE COM	SECTION AND	March 1	1000000	12 Electrical
0/10/2021	7:58 AIVI	Site Visit (Footing & Reinforcement)	1	13(b)	30	40	a. Service
0/10/2021	0.40.444	8 14/3 Division St. (NSW Dock)(Fire Domese)		Charles and Libert		A SECULIAR	b. Rough In
8/10/2021	8:10 AM	Site Visit (Footing & Framing)(GREEN)	1	13(b/c)	30	40	c. Final
0/40/2004	September 1	9 1/27 First St. (NEW Detrotod Course)	12940ACSSART	COARDO	ERENEVIA.	NAME OF THE OWNER, OF THE OWNER, OF THE OWNER, OF THE OWNER, OWNER, OWNER, OWNER, OWNER, OWNER, OWNER, OWNER,	
8/10/2021	8:14 AM	Site Visit (Foundation-Slab Update 7 Q's)	1	13(b)	30	40	13 Building
		10 1605 Second St. (Addition, County Shed)	STATE OF STREET	DECKERCE		187 Shalls	a. Zoning
8/10/2021	8:17 AM	Site Visit (Inline Pumps, Boiler & HOTSY)	1	11©	30	40	b. Footing
Bens myren	THE SELECTION OF	11 1705 Second St. (Addition & Remodel)(Karl Chevrolet)	ESSA PER ESSA			Barrier and the	c. Framing
8/10/2021	8:54 AM	Site Visit (#1 Concrete Pour Footing)	1	13(b)	30	40	d. Sheet Rock
8492767 (E.640 AK	M.NYSHALIYAZA		180212	Entrewing Co.		200	e. Final
8/10/2021	/10/2021 9:54 AM	12 1010 Des Moines St. (Office Remodel) Site Visit (Plmbg Rough-In)(GREEN)	1	11(b)	30	40	14 Entrance
LOTE MEDICAL	CHARGE SERVICE STATES		8				15 Demolition
3/10/2021 2:17 PM	13 1705 Second St. (Addition & Remodel)(Karl Chevrolet)	1	13(b)	30	40	16 Moving	
		Site Visit (#2 Concrete Pour Footing)	AS .				17 Excavation
8/10/2021	10/2021 2:19 PM	14 1705 Second St. (Addition & Remodel)(Karl Chevrolet)	1	11(a)	30	40	18 Mobile Home
and the same of the same of		Site Visit (Water Line Thrust Blocks)					19 Sign
8/10/2021	2:57 PM	15 2209 N. Terrace Dr. (NEW Upper Deck)	1	13(b)	30	40	20 Unsafe Building
		Site Visit (Footing Inspection)(AMBER)	1. A. M. V.	13(0)	30	40	21 Property Maintenance
8/10/2021	3:01 PM	16 2102 Georgetown Rd. (Retaining Wall)	1	13(e)	30	40	22 Other
		Site Visit (Final)(GREEN)		15(6)	30	40	NUISANCE:
8/10/2021	3:02 PM	17 2102 Georgetown Rd. (AG Pool)	1	12(0)	20	10	26 Weeds or Grass
是国际现代	E-15000	Site Visit (Final)(GREEN)		13(a)	30	40	27 Rubbish &/or Debris
8/10/2021	3:09 PM	18 605 Brewer St. (NEW Fence)	1	12/-1	20	4.0	28 Other
		Site Visit (Final)(GREEN)	1	13(e)	30	40	FINDINGS:
8/11/2021	10:38 AM	19 1605 Broadway St. (Addition Garage)	18 1 N. 18	4001		Seattle le	30 Satisfactory
0, 11, 1011	10.50 /10	Site Visit (8" Footing Trench)	1	13(b)	30	40	31 Unsatisfactory
8/11/2021	10:44 AM	20 1325 Wall St. (NEW Water Service Line)		4401			32 Continued Unsatisfactory
0/11/2021	10.44 AIVI	Site Visit (Below Grade Rough-In)(GREEN)	1	11(b)	30	40	33 Permit Needed
8/11/2021	10:57 AM	21 1133 Walnut St. (NEW Deck & AG Pool)	0.00		Steel Eng.	85-75375	34 City Not Involved
5/11/2021	10:57 AIVI	Site Visit (Framing Inspection)(GREEN)	1	13©	30	40	35 Not Home
2/11/2021	14 47 444	22 714 Elm St. (DEMO Detached Garage)				Yankitan),	36 Other
8/11/2021	11:17 AM	Site Visit (Final)(GREEN)	1	15	30	40	
建设设施	単位の表別対策	23 520 Water St. (Damage Tree in ROW)	105386	NAME OF THE OWNER, OWNER, OWNER, OWNER,	5/35/4.55/-196	Charles Laure	ACTION:
3/11/2021	11:32 AM	D.B.I. (Sent to WCPD)	2	28	31	47	40 No Cause for Action
		24 421 Walnut St (NEW Fence)			TESTA PER		41 Abatement
3/11/2021	11:34 AM	Site Visit (Final)(GREEN)	1	13(e)	30	40	42 Condemnation
Market Barr		25 1620 Superior St. (NEW Entrance)	F-1575725000	102707834	LUIS WAS TOUR	DATE OF THE PERSON NAMED IN	43 Demolition
3/12/2021	11:34 AM	Site Visit (1st Photos)(GREEN)	1	14	30	40	44 Vacate Order Issued
ALTER AND THE	Company Company	26 608 Des Moines St. (Load Bearing Wall)	Chope City 4			17 (14)	45 Office Hearing
3/12/2021	11:43 AM	Site Visit (Final)(GREEN)	1	13(e)	30	40	46 Show Cause Action
		sits to a Comment in that event. See: shared (\\SHARED): 7					47 Other



INSPECTOR:

DATE	TIME		REASON	ACTIVITY	FINDING	ACTION	REASON:
8/12/2021	2:45 PM	1 400 Closz Dr. (NEW Construction)(John Deere)	1	11(b)	30	40	01 Routine Inspection
T. 2-72 E	200	Site Visit (Plmbg Below Grade Rough-In)		11(0)	30	40	02 Complaint Inspection
8/12/2021	3:03 PM	2 1901 Willson Ave. (NEW Update HVAC)	1	10	30	40	03 Routine re-Inspection
		Site Visit (1st Walk-Through)(AMBER)		10	30	40	04 Complaint Re-Insp.
8/12/2021	3:50 PM	3 1101 Boone St. (NEW Update HVAC)	1	10	30	40	05 Permit Research
Market Carry	4 7 15	Site Visit (1st Walk-Through)(AMBER)	Williams	1	3855000000	40	ACTIVITY:
8/12/2021	4:38 PM	4 921 James Street (Re-Hab. House)	1	13©	30	40	10 Mechanical
		Site Visit (Insulation Inspection)(GREEN)	J.,	130	30		11 Plumbing
8/13/2021	10:04 AM	5 400 Closz Dr. (NEW Construction)(John Deere)	1	11(b)	30	40	a. Service-Sewer-Water
keni ilite	Same Ma	Site Visit (Plmbg Below Grade Rough-In)	A. P. Paris	11(0)	10 3 10 3	40	b. Rough In
8/13/2021	10:10 AM	6 400 Closz Dr. (NEW Construction)(John Deere)	1	13©	30	40	c. Under Slab
		Site Visit (Steel Beam Observation)	1	150	30		d. Final
8/13/2021	10:30 AM	7 501 Closz Dr. (USDA)(NEW Construction)	1	13©	30	40	12 Electrical
	2000 Get 16	Site Visit (Ceiling Grid Inspection)(GREEN)	16 (25 (3)	130	30	40	a. Service
8/13/2021	11:13 AM	8 1924 Superior St. (NEW Construction)	1	13©	30	40	b. Rough In
		Site Visit (Walk-Through Rough-In Framing)	100	136	30		c. Final
8/13/2021	11:45 AM	9 1620 Superior St. (NEW Entrance)	1	14	30	40	13 Building
公林 多文学/40	THE COLUMN	Site Visit (Update Photos)	W 1200 C	4200	30	40	a. Zoning
8/13/2021	11:49 AM	10 1716 Superior St. (Abate Property)	2	21	31	47	b. Footing
		D.B.I. (Called Owner for PoA)	2	21	31	47	c. Framing
8/13/2021	2:51 PM	11 1605 Broadway St. (Addition Garage)	1	13(b)	30	40	d. Sheet Rock
Self-Self-Self-Self-Self-Self-Self-Self-	1)34003682	Site Visit (Foundation) & (Framing)		13(0)	30	40	e. Final
3/13/2021	2:59 PM	12 703 Laura Ln. (Reconst. Sewer Service Line)	5	11(a)	30	40	14 Entrance
	2.05 1 117	Site Visit (1st Photos)	١	11(a)	30	40	15 Demolition
	13 634 Webster St. (UNSAFE Detached Garage)		20	100		16 Moving	
	D.B.I. (Update Photos & Verbal Agreement)	2	20	31	4/	17 Excavation	
3/13/2021 3:46 PM	14 1302 Willson Ave. (Sewer Service Line Reconst.)	-	11/-1	20	40	18 Mobile Home	
1000	713/2021 3.40 PIVI	Site Visit (1st Photos)	5	11(a)	30	40	19 Sign
3/13/2021	3:36 PM	15 1041 Second St. (NEW Sign)		10	30	10	20 Unsafe Building
1571-028634		Site Visit (Final)(GREEN)	1	19	30	411	21 Property Maintenance
3/13/2021	3:43 PM	16 1137 Second St. (NEW Sign)(Taqueria La Bomba)	1	10	10 70	40	22 Other
,, 15, 1521		Siter Visit (Final)(GREEN)	1	19	30	40	NUISANCE:
3/13/2021	3:55 PM	17 707 Second ST. (Exterior Finish Violation)		20		H 1/4 5	26 Weeds or Grass
	3.33 1 14.	D.B.I. (Send 1st Violation Letter)	2	28	31	47	27 Rubbish &/or Debris
3/16/2021	1:56 PM	18 1201 Grove St. (Abate Detached Garage)	, 1	24	20		28 Other
, 10, 2021	1.50 1 101	D.B.I. (Compliance)(GREEN)	2	21	30	40	FINDINGS:
3/16/2021	1:59 PM	19 1111 Grove St. (UNSAFE Steps)	2	20	U CAUSE I	HARVE.	30 Satisfactory
,10,2021	1.551101	D.B.I. (Send 1st Letter)	2	20	31	4/	31 Unsatisfactory
/16/2021	2:17 PM	20 1577 250th St. (Grain Bin)	-	42(-)	20		32 Continued Unsatisfactor
, 10, 2021	2.17 (10)	Site Visit (Setback & 1st Photos)	5	13(a)	30		33 Permit Needed
/16/2021	9:37 AM	21 1443 Division St. (Fire Damage Deck)	SOUNDS S	42/)	S STEELS S	MANAGED EN	34 City Not Involved
710/2021	3.37 AIVI	Site Visit (Final)(GREEN)	1	13(e)	30	411	35 Not Home
/16/2021	3:29 PM	22 1705 Second St. (Addition & Remodel)(Karl Chevrolet)	4	420.)		3.0	36 Other
710/2021	3.23 FIVI	Site Visit (Footing & Reinforcement)	1	13(b)	30	40	ACTION:
/16/2021	3:41 PM	23 1500 Broadway St. (Sewer Service Line Reconst.)	E (1)		#5-E5R* 6	MILE STATE	40 No Cause for Action
71072021	3.41 F W	Site Visit (1st Photos)(GREEN)	1	11(a)	30	411	41 Abatement
/16/2021	9:28 AM	24 1425 Second St. (Property Maintenance)	_	20	24		42 Condemnation
, 10, 2021		D.B.I. (Sent this Complaint to WCPD)	2	28	31	47 I	43 Demolition
/17/2021	1:42 044	25 1901 Willson Ave. (NEW Update HVAC)	9-18-1		67771/6	Carrier S	14 Vacate Order Issued
17/2021	1:45 PIVI F	Site Visit (2nd Walk-Through)(AMBER)	1	10	30	41)	45 Office Hearing
/17/2021		26 1500 Broadway St. (Sewer Service Line Reconst.)					46 Show Cause Action
/ 1 / / / 13 / 1 1		Site Visit (Final)(GREEN)	1	11(a)	30	40	



DAILY FIELD LOG INSPECTION DEPARTMENT
INSPECTOR: OF THE PROPERTY OF THE PROPER

DATE	TIME		REASON	ACTIVITY	FINDING	ACTION	REASON:
8/17/2021	3:14 PM	1 518 Second St. (NEW Exterior Rear Door)		THE PERSON	met/sta	HC202WK	01 Routine Inspection
0/1//2021	3:14 PN	Site Visit (Double Check Header-Load Bearing Wall)	5	13(a)	30	40	02 Complaint Inspection
8/17/2021	3:15 PM	2 538 Second St. (UNSAFE Steps)					03 Routine re-Inspection
0/1//2021	3:15 PW	D.B.I. (Send 1st Text to Owner)	2	20	31	47	04 Complaint Re-Insp.
8/18/2021	9,22 44	3 400 Class Dr. (NEW Construction) (John Deces)		School Street		-22/10/100	05 Permit Research
0/10/2021	8:33 AM	Site Visit (Below Grade Rough-In Plmbg)	1	11(b)	30	40	
0/10/2021	0.25.44	4 400 Class Dr. (NEW Construction VI. L. D.)	TOTAL PROPERTY.	Seat Centulise, Jan		E) E 200 . IIII	ACTIVITY: 10 Mechanical
8/18/2021	8:36 AM	Site Visit (Installing Exterior Panels)(PEMB)	1	13©	30	40	11 Plumbing
8/18/2021	9:06 AM	E FOI Class De (USDA)(NIS) (Company)	Ings Ag	364/80369			a. Service-Sewer-Water
0/10/2021	9:06 AIV	Site Visit (Exterior Stone Veneer)	1	13©	30	40	b. Rough In
0/10/2021	1.00.014	6 1705 Second St. (Addition & Remodel)(Karl Chevrolet)		AND DESIGNATION OF THE PARTY.	THE RESERVED IN	Name Service	c. Under Slab
8/18/2021	1:09 PM	Site Visit (Footing & Reinforcement)	1	13(b)	30	40	d. Final
9/10/2021	12.02.01	7 016 Superior St. (NEW Fators of City III)	4.0	VANCORESE	EEEBNAD GUDAN	CHARTERS IS	12 Electrical
8/18/2021	12:02 PM	Site Visit (Sidewalk Pre-Concrete Pour)	1	14	30	40	a. Service
8/19/2021	0.22.444	8 402 White Fox Rd (RCA Track)	BACKET IN THE	11- XIII (1	THE STANSFILL	EP-4X2-12-11	b. Rough In
0/19/2021	9:33 AM	Site Visit (1st Walk-Through, Parking & Deck)	5	13(a)	30	40	c. Final
0/10/2021	10.06.44	9 102 Mackinlay Kaster Dr. (Secretar Dr. 15	E32 (40.20)	1000000000		- National States	13 Building
8/19/2021	10:06 AM	Site Visit (Fire Rated Interior Overhead Door)(GREEN)	1	13	30	40	a. Zoning
0/10/2021	40.22.44	10 1705 Formed St. (Addistres & Berry 1 1995 Let	and the same of th	THE PROPERTY OF	DO-CHOOL CALL	nava jinavadi	b. Footing
8/19/2021	10:33 AM	Site Visit (Footing & Reinforcement)	1	13(b)	30	40	c. Framing
9/10/2021	11.04.44	11 703 Laura In (Posonet Source Conice Line)	13-13-60	Although the	Pione ma	All Word to be.	d. Sheet Rock
8/19/2021	11:04 AN	D.B.I. (STOP ORDER)(No License Holder)	2	28	31	47	e. Final
0/10/2021	44.50.44	12 411 Closz Dr. (NEW A/C)	100000000000000000000000000000000000000		ESPECIAL PROPERTY OF	PER DIVINI	14 Entrance
8/19/2021	11:58 AM	Site Visit (Final)(GREEN)	1	10	30	40	15 Demolition
9/10/2021	8/19/2021 12:11 PM	13 307 E. Commerce Dr. (NEW Storage Unit)	150 (64)		PESSI	100	16 Moving
0/13/2021		Site Visit (Setback & 1st Photos)	5	13(a)	30	40	17 Excavation
9/10/2021	1/19/2021 12:37 PM	14 1501 Superior St. (NEW Fence)		13(a)		111000000000	18 Mobile Home
0/13/2021		Site Visit (Setback & 1st Photos)	5		30	40	19 Sign
8/19/2021	3:25 PM	15 703 Laura Ln. (Reconst. Sewer Service Line)	10 11 11 11 11	11(a)	30		20 Unsafe Building
0/15/2021	3.25 FIVI	D.B.I. (STOP ORDER Lifted)(GREEN)	1			40	21 Property Maintenance
8/19/2021	3:44 PM	16 1102 Kamen Dr. (NEW Shelter Half)	_				22 Other
0/13/2021	3.44 PIVI	Site Visit (Setback & 1st Photos)	5	13(a)	30	40	NUISANCE:
8/19/2021	4:06 PM	17 916 Superior St. (NEW Entrance & Sidewalk)	United the last	N. S. C. St. L.	a construction of	Bran.	26 Weeds or Grass
0/13/2021	4:06 PIVI	Site Visit (Sidewalk Post-Concrete Pour)	1	14	30	40	27 Rubbish &/or Debris
8/20/2021	10:50 AM	18 1023 Prospect St. (NEW Fence)					28 Other
8/20/2021	TU:50 AIVI	Site Visit (Setback & 1st Photos)	5	13(a)	30	40	FINDINGS:
8/20/2021	11:26 AM	19 1006 Water St. (NEW Fence)		NEDERINA S	A PROPERTY OF	TO STOKE	30 Satisfactory
0/20/2021	11:26 AIVI	Site Visit (Final)(GREEN)	1	13(e)	30	40	31 Unsatisfactory
8/20/2021	11:30 AM	20 943 Water St. (NEW Handrails)			Corporation (a)		32 Continued Unsatisfactory
0/20/2021	11.30 AIVI	Site Visit (NO Permit NEEDED)	5	13(a)	30		33 Permit Needed
8/20/2021	11:36 AM	21 809 Woolsey Ave. (NEW Accessory Bldg)	Réducins a	HORSON H	SACURATION IN	STREET,	34 City Not Involved
0/20/2021	11:30 AIVI	Site Visit (Setback & 1st Photos)	5	13(a)	30	411	35 Not Home
8/20/2021	11:46 AM	22 1114 Walnut St. (NEW Deck)		The second second	attorna I orgini		36 Other
0/20/2021	11:40 AIVI	Site Visit (Pre-Final)(AMBER)	1	13(b)	30	40	ACTION:
8/23/2021	2:10 PM	23 1010 Des Moines St. (Office Remodel)	Strate of v	Core Viller Si	2 - 2 - 1	1	40 No Cause for Action
0/23/2021	2.10 PIVI	Site Visit (NEW Front Awning Footings)	1	13(b)	30	411	11 Abatement
8/23/2021	2:18 PM	24 1718 Willson Ave. (Remodel)		100000000000000000000000000000000000000			12 Condemnation
0,23,2021	2.10 LIN	Site Visit (SW Exterior Wall-Load Bearing)	1	13©	30	40 1	13 Demolition
8/23/2021	2:56 PM	25 415 Webster St. (NEW Fence)	the text	Hally N	HINE SEE	4	14 Vacate Order Issued
-157/5041	2.30 PIVI	Site Visit (Setback & 1st Photos)	5	13(a)	30	40	15 Office Hearing
8/23/2021	3:01 PM	26 1615 Superior St. (NEW Fence)		1111-111-111		4	16 Show Cause Action
27 237 2021	3.01 PIVI	Site Visit (Final)(GREEN)	1	13(e)	30	40	7 Other
Red '	Triangle refe	rs to a Comment in that event. See: shared (\\SHARED): Z	oning Incom	ction: Com: 5	Daily Field	100 2010	



DAILY FIELD LOG INSPECTION DEPARTMENT
INSPECTOR: Of the second of the se

DATE	TIME		REASON	ACTIVITY	FINDING	ACTIO	N REASON:
8/23/2021	3:14 PM	1 714 Webster St. (NEW Fence)	- 5	TURKENCEN	SALE OF	12001	01 Routine Inspection
0,20,2021		Site Visit (Setbacks & 1st Photos)	Same 1	13(a)	30	40	02 Complaint Inspection
8/23/2021	3:19 PM	2 1614 Broadway St. (Encroachment)	1	22	30	40	03 Routine re-Inspection
-,,	0.23 /	Site Visit (Dumpster City ROW)(GREEN)		22	30	40	04 Complaint Re-Insp.
8/23/2021	8:33 AM	3 1101 Boone St. (NEW Update HVAC)	1	10	30	40	05 Permit Research
	7475-251.03	Site Visit (Final Walk-Through Before School Begins)		10	30	40	ACTIVITY:
8/24/2021	8:26 AM	4 1901 Willson Ave. (NEW Update HVAC)	1	10	30	40	10 Mechanical
		Site Visit (Final Walk-Through Before School Begins)		10	30	40	11 Plumbing
8/24/2021	10:51 AM	5 518 Second St. (NEW Exterior Rear Door)	1	13©	30	40	a. Service-Sewer-Water
Mise and see	Dane pegg	Site Visit (Interior Inspection)(NO Permit NEEDED)	1000		Section 1	35.	b. Rough In
8/24/2021	11:39 AM	6 400 Closz Dr. (NEW Construction)(John Deere)	1	11(a)	30	40	c. Under Slab
- Control of the		Site Visit (Water Service Line w/Trust Blocks)		(-)		10	d. Final
8/24/2021	11:46 AM	7 400 Closz Dr. (NEW Construction)(John Deere)	1	13©	30	40	12 Electrical
Hally years		Site Visit (Installing Exterior Panels)(PEMB)	STATE STATE			10000	a. Service
8/24/2021	12:05 PM	8 501 Closz Dr. (USDA)(NEW Construction)	1 1	10	30	40	b. Rough In
NO. AND DESCRIPTION OF REAL PROPERTY.	COLUMN ELECTRONIC CO.	Site Visit (Exterior Overhead AC Units Installed)	_		5/	70	c. Final
8/24/2021	12:31 PM	9 1924 Superior St. (NEW Construction)	1	13©	30	40	13 Building
New Laboret	200	Site Visit (Roof Covering-Deck Sheathing)	1000000	Control of		AKS STA	a. Zoning
8/24/2021	1:41 PM	10 1302 Willson Ave. (Sewer Service Line Reconst.)	1	11(a)	30	40	b. Footing
	Section Assessment III	Site Visit (1st Photos)(GREEN)		(-,		10	c. Framing
8/25/2021	10:06 AM	11 400 Closz Dr. (NEW Construction)(John Deere)	1	11(a)	30	40	d. Sheet Rock
	學是正真的	Site Visit (Water Service Line w/Trust Blocks)	100	Little out 1		是些人	e. Final
8/25/2021	10:31 AM	12 700 Oakwood Dr. (NEW Fence)	1	13(e)	30	40	14 Entrance
		Site Visit (Final)(GREEN)		(-/			15 Demolition
3/25/2021 1:32 PM	13 1202 Willson Ave. (Sewer Service Line Reconst.)	1	11(a)	30	40	16 Moving	
		Site Visit (Final)(GREEN)	X ELS			97/4	17 Excavation
8/25/2021	/25/2021 1:39 PM	14 815 Willson Ave. (NEW Water Heater)	1	11(a)	30	40	18 Mobile Home
A WATER AND A STATE OF THE STAT	Acres a series de la constante	Site Visit (Final)(GREEN)		()			19 Sign
8/27/2021	12:00 AM	15 1009 Webster St. (Foundation Q's)	1	13(b)	30	40	20 Unsafe Building
	ERREITOR:	Site Visit (Water leaking through NEW CMU Wall)	是作品的基	8777947	kerangi	No.	21 Property Maintenance
8/27/2021	10:06 AM	16 1007 Funk St. (Fire Damage Detached Garage)	5	13(a)	13(a) 30	40	22 Other
101 July 101	200 000 000	Site Visit (Rebuilding Pre-Inspection)					<u>NUISANCE:</u>
8/27/2021	10:18 AM	17 833 Walnut St. (NEW Sidewalk-ROW)	5	13(a)	30	40	26 Weeds or Grass
HARLES CO.	NEWSTREET,	Site Visit (1st Photos)(GREEN)		State State		The latest	27 Rubbish &/or Debris
8/27/2021	10:49 AM	18 914 Willson Ave. (NEW Sign)	1	19	30	40	28 Other
	5.80. tallanes	Site Visit (Final)(GREEN)					<u>FINDINGS:</u>
8/27/2021	10:57 AM	19 823 Crestview Dr. (NEW Fence)	1	13(e)	30	40	30 Satisfactory
EBS OF BUILD		Site Visit (Final)(GREEN)		2.4	130 74	William (C.)	31 Unsatisfactory
8/27/2021	11:11 AM	20 2405 N. Terrance Dr. (NEW Dwelling)	1	13(e)	30	40	32 Continued Unsatisfactory
BRIGGER STATE	The state of the s	Site Visit (Final)(Stone Front Facade)		(-/			33 Permit Needed
3/27/2021	11:12 AM	21 1102 Kamen Dr. (NEW Shelter Half)	5	13(a)	30	40	34 City Not Involved
Eternia Str	C.F.M. Ellieb	Site Visit (1st Photos)(GREEN)	NAME OF BRIDE	State of the state	2160 B	S. S. S. S.	35 Not Home
3/27/2021	11:15 AM	22 2301 W. Kamen Dr. (NEW Fence)	1	13(e)	30	40	36 Other
MARK TO SERVE OF	EL THORY VIA PR	Site Visit (Final)(GREEN)					ACTION:
3/27/2021	11:19 AM	23 2209 N. Terrace Dr. (NEW Upper Deck)	1	13(b)	30	40	40 No Cause for Action
Marie Control		Site Visit (Concrete Patio Slab)					41 Abatement
3/27/2021	11'/4 AN/II	24 1011 N. Terrace Dr. (Remodel)	5	13(a)	31	47	42 Condemnation
Silver on a line		Site Visit (No Permits Pulled)(Send Letter)					43 Demolition
3/27/2021		25 2304 Highland Dr. (NEW Fence)	1	13(e)	30	40	44 Vacate Order Issued
	NAT THE	Site Visit (Final)(GREEN)		CARROLL T	200	GEORGE	45 Office Hearing
/27/2021	12:03 PM	26 1412 Seneca St. (UNSAFE Bldg & Detached Garage)	2	20	31	47	46 Show Cause Action
		D.B.I. (Send 1st Violation Letter)					47 Other



INSPECTOR: ____

DATE	TIME		REASON	ACTIVITY	FINDING	ACTIO	N REASON:
8/27/2021	12:08 PM	1 1501 Superior Street (Addition-Remodel)	S SELECTION	352 AMOUNT	Towns A	60 Z 37 E S	01 Routine Inspection
0/2//2021	12.00 F W	Site Visit (ADA Ramp Handrail Q's)(GREEN)	1	13©	30	40	02 Complaint Inspection
8/27/2021	12:15 PM	2 1527 Superior St. (Damaged Sign)		40(1)			03 Routine re-Inspection
0/2//2021	12.15 PIVI	Site Visit (Footing & Reinforcement)	1	13(b)	30	40	04 Complaint Re-Insp.
8/27/2021	12:28 PM	3 Fuel Truck	22423-1361		Party -	_0053457***	05 Permit Research
0/2//2021	12:20 PIVI	Gals. 18.3 Mils. 15084					ACTIVITY:
0/27/2024	12.25.514	4 805 Des Moines St. (Damage Window)		The second secon		I SICATA INCI	10 Mechanical
8/27/2021	12:35 PM	D.B.I. (GREEN Sheet)(Clean-Up Glass)	2	21	31	47	11 Plumbing
0/20/2024		5 1010 Doc Mainor St. (Office Ramadal)	0.0385.54	535963H4	177505	2.82-075.YA	a. Service-Sewer-Water
8/30/2021	10:14 AM	Site Visit (NEW Entrance-Sidewalk-DriveUP)	1	14	30	40	b. Rough In
0/00/0004	40.40	6 805 Des Moines St. (Damage Window)		-15000000000000000000000000000000000000	ROOM STATES	WOODS CO.	c. Under Slab
8/30/2021	10:40 AM	D.B.I. (COMPLAINCE)	2	21	30	40	d. Final
0 (00 (0004		7 803 Des Moines St. (UNSAFE BLDG)	451104713	1200128-52	SE BELVEY VEG	Manager 1	12 Electrical
8/30/2021	3:01 PM	D.B.I. (DEMO Permit Q's)	2	20	30	40	a. Service
		8 1614 Broadway St. (Encroachment)	NO. ACM 2027 ACM	10 MET. 2000 10 DC	Premiser to the second	3-22-Cay-22	b. Rough In
8/30/2021	3:10 PM	Site Visit (Dumpster Removed)(GREEN)	1	21	30	40	c. Final
	THOUGHT AND	9 400 Closz Dr. (NEW Construction)(John Deere)	Technical Confession	2500.887 kV (3)	C PULL DEMAND	New Sylvies	13 Building
8/30/2021	3:29 PM	Site Visit (Plmbg Below Grade Rough-In)	1	11(b)	30	40	261
	7/2	10 1527 Superior St. (Damaged Sign)	Manch September 1 Astron	SELECTION OF SERVICE	ALLEY DETAIL AND	MHRODNEY ST	a. Zoning
8/30/2021	3:46 PM	Site Visit (Brick Work)	1	19	30	40	b. Footing
BREATER SE	ALC: NO.	11 921 James St. (Re-Had House)	PERCHASES DAYS	KONSWER CONSTRU	HERRICK STRU	A BIRCOUCH	c. Framing
8/30/2021	4:58 PM	Site Visit (Drywall)	1	13©	30	40	d. Sheet Rock
		12 1010 Des Moines St. (Office Remodel)	With the Foot of	Section of the sectio	F-176 - 174	124124.13	e. Final
8/31/2021	8/31/2021 10:45 AM	Site Visit (Footing & Reinforcement)	1	13(b)	30	40	14 Entrance
and the second	Environment on the	13 1100 Nancy Ln. (NEW Accessory Bldg)	HAR DESIGNATION		and the state of t		15 Demolition
8/31/2021	11:04 AM	Site Visit (Final)(GREEN)	1	13(e)	30	40	16 Moving
8/31/2021 11:16 AI	CONTRACTOR AND AND ADDRESS OF THE PERSON NAMED AND ADDRESS OF	14 1901 Willson Ave. (Abate Damaged)	Personal Property	LOW one of the			17 Excavation
	11:16 AM	Site Visit (Final)(GREEN)	1 1	13(e)	30	40	18 Mobile Home
STATE OF THE STATE OF	100 V 100 C 100	15 1815 Willson Ave. (NEW Fence)	900000000000000000000000000000000000000	THUS SELECTIONS OF SAIL OF	Patrick No. 100	THE PROPERTY	19 Sign
8/31/2021		Site Visit (Final)(GREEN)	1	13(e)	30	40	20 Unsafe Building
EROBERT 1/0 4/4/2011		16 400 Closz Dr. (NEW Construction)(John Deere)		6-27-6-201	DEPARTS.	SAME	21 Property Maintenance
8/31/2021	1:53 PM	Site Visit (Plmbg Below Grade Rough-In)	1	11(b)	30	40	22 Other
			Brown Severance of		A Comment of the Comment	A SPORT OF LABOR TO	NUISANCE:
8/31/2021	7 114 PIVI I	17 904 Second St. (Siding Violation) D.B.I. (Sent Follow-UP Letter)	2	21	31	47	26 Weeds or Grass
MATERIAL PROPERTY.		The state of the s	247 SHIESHIN		Liv. Horsilo	William .	27 Rubbish &/or Debris
8/31/2021		18 1112 Third St. (Fire Damage Dwelling) D.B.I. (1st Photos)	2	20	31	47	28 Other
estant name o						_	<u>FINDINGS:</u>
8/31/2021	7.47 PIM I	19 1209 Seneca St. (NEW Deck)	5	13(a)	30	40	30 Satisfactory
WHE		Site Visit (Setback & 1st Photos)	A/Callin sin	tame (1		11/1/2017	31 Unsatisfactory
8/31/2021	SISTERIOL P	20 637 Second St. (Remodel Apartments)	5	13(a)	30	40	32 Continued Unsatisfactor
NAMES OF STREET OF STREET		Site Visit (1st Photos)					33 Permit Needed
8/31/2021		21 621 Division St. (NEW Deck)	1	13©	30	40	34 City Not Involved
		Site Visit (Framing Inspection)(GREEN)	A. Jedan S. P.	Messarda A			35 Not Home
	_	22					36 Other
Marien in service	c PROCESS AND ASSESSMENT OF	The second secon					<u>ACTION:</u>
		23					40 No Cause for Action
** (P) 232.7			WHEN IN		HE SEE	dive d	41 Abatement
		24					42 Condemnation
Mules visit in co.	COLUMN DESCRIPTION						43 Demolition
		25				3500	44 Vacate Order Issued
			98256 Azas		200		45 Office Hearing
]	26					46 Show Cause Action
			ľ	1	1		47 Other

HAMILTON COUNTY SOLID WASTE COMMISSION

Serving: BLAIRSBURG ELLSWORTH JEWELL

KAMRAR

RANDALL

WEDSTED

STANHOPE

WEBSTER CITY WILLIAMS RURAL HAM. CO. WEBSTER CITY, IOWA 50595-

TELEPHONE: 515-539-4420

800-535-1145

AGENDA

Regular Meeting 2605 McMurray Avenue 1 ½ Miles Northwest of Kamrar, Iowa 7:00 P.M. September 8, 2021

- 1. Roll Call
- 2. Minutes of July 14, 2021
- 3. Approve Payment of Bills and Payrolls
- 4. Secretary-Treasurer's Financial Reports for July & August
- 5. Manager's Reports for July & August
- 6. Tractor Purchase
- 7. Loader Purchase
- 8. Tire Pricing
- 9. Open Discussion
- 10. Adjourn

REGULAR MEETING OF THE HAMILTON COUNTY SOLID WASTE COMMISSION MINUTES

A regular meeting of the Hamilton County Solid Waste Commission was held on July 14, 2021 at 7:00 P.M. The meeting was called to order by Chairperson Dan Campidilli and roll being called, members

Kamrar-Lendall Mechaelsen Hamilton County-Dan Campidilli Stanhope-Terry Painton Jewell-Leo Reiter

Randall-Carlene Auestad Williams-Dean Ziesniess Ellsworth-Dale Graham

The representatives from the Cities of Webster City and Blairsburg were absent.

It was moved by Painton and seconded by Auestad that:

- 1. The Minutes of June 9, 2021 be approved.
- 2. The issuance of Payroll for the period ending June 4, 2021 and paid on June 11, 2021 in the amount of \$7.432.63 be approved.
- 3. The issuance of Payroll for the period ending June 18, 2021 and paid on June 25, 2021 in the amount of \$7,505.48 be approved.
- 4. The issuance of Payroll for the period ending July 2, 2021 and paid on July 9, 2021 in the
- 4. Payment of Bills for June 2021 in the amount of \$116,262.74 be approved.
- 5. The Secretary-Treasurer's Reports for June 2021 be approved.

Motion carried with seven ayes, Blairsburg and Webster City absent.

It was moved by Painton and seconded by Reiter that the Manager's reports for June 2021 be approved. Motion carried with seven ayes, Blairsburg and Webster City absent.

It was moved by Painton and seconded by Auestad that the Hamilton County Solid Waste Commission

Motion carried with seven ayes, Blairsburg and Webster City absent.

There will not be a meeting of the Hamilton County Solid Waste Commission in August.

The Commission stood adjourned at 7:37 P.M.

Dan Campidilli, Chairperson	Cherie Ferguson, Secretary-Treasurer

Bills Approved 7/14/2021

TROY HASSEBROCK	
BAUER TIRE	\$21.20
BLUE RIBBON PELHAM WATERS	\$594.00
BOMGAARS	\$39.50
BRIAN MILLER	\$34.47
CARD SERVICES	\$18.40
CINTAS	\$148.99
CLEAN HARBORS	\$226.43
COOPERATIVE TELEPHONE EXCHANGE	\$4,114.40
	\$134.29
CORNWELL, FRIDERES, MAHER & ASSOCIATES DENNIS FRAYNE	\$5,100.00
EFTPS	\$93.84
	\$7,041.40
EVORA CONSULTING	\$7,415.00
FREEMAN JOURNAL	\$67.90
HY-VEE	\$33.93
IPERS	\$4,684.46
DALE GRAHAM	\$47.92
LEO REITER	\$34.56
MIDWEST ELECTRONICS	\$857.10
MY IOWA UI	\$47.54
NAPA AUTO PARTS	\$79.96
NCIARSWA	\$61,460.68
POSTMASTER	\$7.20
CARLENE AUESTAD	\$97.20
REES TRUCK & TRAILER	\$870.95
TERRY KLAVER	\$30.00
TERRY PAINTON	\$70.32
TITAN MACHINERY	\$2,130.25
TREASURER OF STATE	\$1,926.00
UNITED COOPERATIVE	\$1,112.50
U.S. CELLULAR	\$121.06
WEBSTER CITY MUNICIPAL UTILITIES	\$367.77
WEBSTER CITY TRUE VALUE	\$89.58
WELLMARK	\$3,658.68
PAYROLL	\$13,485.26
Total 160 of 201	\$116,262.74

July 15 through September 8, 2021

Туре	Num	Date	Name	Item Account	Pald Amount	Original
Liability Check	EFT	08/02/2021	WELLMARK	OPERATING FUND	T did Amount	Original Amount
				Payroll Liabilities	044.45	-5,056.66
TOTAL				Payroll Liabilities	-914.67 -2,744.01	914.67 2,744.01
Liability Check	EFT	00// 0/000			-3,658.68	3,658.68
and the contract of the contra	CFI	08/12/2021	United States Treasury	OPERATING FUND		-3,612.22
				Payroll Liabilities Payroll Liabilities	~1,283.00	1,283.00
				Payroll Liabilities	-943.86 -943.86	943.86
				Payroll Liabilities	-220.75	943.86 220.75
TOTAL				Payroll Liabilities	-220.75	220.75
-lability Check	EFT	00/40/0004			-3,612.22	3,612.22
- Owner of the or	CF I	08/12/2021	IPERS	OPERATING FUND		-2,394.68
				Payroll Liabilities	-957.56	957,56
OTAL				Payroll Liabilities	-1,437.12	1,437.12
iability Check	EET	00/04/000			-2,394.68	2,394.68
manney officer	EFT	09/01/2021	WELLMARK	OPERATING FUND		-3,658.68
				Payroll Liabilities Payroll Liabilities	-914.67	914:67
OTAL				t dylon clabilities	-2,744.01	2,744.01
h n _ 1.					-3,658.68	3,658.68
heck	11440	07/15/2021	UNITED CO-OPERAT	FIRST STATE BANK		-778.05
OTAL				Diesel Fuel/Fuel Oil	-778.05	778.05
					-778.05	778.05
aycheck	11441	07/23/2021	CHERIE L FERGUSON	FIRST STATE BANK		-504.19
				Wages	-638.16	638.16
				Payroll Liabilities IPERS	40.14	-40.14
				Payroll Liabilities	-60.24 60.24	60.24
				Payroll Liabilitles	32.00	-60.24 -32.00
				Medicare & Social Se Payroll Liabilities	-39.57	39.57
				Payroll Liabilities	39.57	-39.57
				Medicare & Social Se	39.57 -9.26	-39.57
				Payroll Liabilities	9.26	9.26 -9.26
				Payroll Liabilities Payroll Liabilities	9.26	-9.26
				Unemployment Insura	13.00 -0.63	-13.00
TAL				Payroll Liabilities	0.63	0.63 -0.63
ycheck	11442	07/23/2021	17		-504.19	504.19
,	1772	0112312021	KEENAN L ELLIOTT	FIRST STATE BANK		-1,143.63
				Wages Wages	-86.56	86,56
				Wages	-30.30 -1,601.66	30.30
				Payroll Liabilities	108.09	1,601.66 -108.09
				Health Insurance Payroll Liabilities	-343.01	343.01
				IPERS	343.01 -162.22	-343.01
				Payroll Liabilities	-162.23 162.23	162.23
				Payroll Liabilities	114.33	-162.23 -114.33
				Payroll Llabilities Medicare & Social So	160.00	-160.00
				Medicare & Social Se	-106.55	-160.00 106,55
				Medicare & Social Se Payroll Liabilitles Payroll Liabilities	-106.55 106.55	-160.00 106.55 -106.55
				Medicare & Social Se Payroll Liabilitles	-106.55	-160.00 106,55

July 15 through September 8, 2021

Туре	Num	Date	Name	Item	Account	Pald Amount	Orlginal Amount
					Payroll Liabilities	24.92	-24,92
					Payroll Liabilities	61.00	-61.00
					Unemployment Insura Payroll Liabilities	-1.72	1.72
TOTAL					Fayron Liabilities	1.72	1.72
Paycheck	11443	07/22/2004				-1,143.63	1,143.63
,	11443	07/23/2021	KEVIN S DINGMAN		FIRST STATE BANK		-851.05
					Wages Wages	-73.24	73.24
					Payroll Liabilities	-1,222.80 114.33	1,222.80
					Health Insurance	-343,01	-114.33 343.01
					Payroll Liabilities	343.01	-343.01
					Payroll Liabilities	81.52	-81.52
					Payroll Liabilities	-122.35	122.35
					Payroll Liabilities	122.35	-122,35
					Medicare & Social Se	110.00 -80.35	-110.00
					Payroll Liabilities	80.35	80,35 -80,35
					Payroll Liabilities	80.35	-80.35
					Medicare & Social Se Payroll Liabilities	-18.79	18.79
	87				Payroll Liabilities	18.79	-18.79
					Payroll Liabilities	18.79 40.00	-18.79
					Unemployment Insura	-1.30	-40.00
OTAL					Payroll Liabilities	1.30	1.30 -1.30
aycheck	****					-851.05	851.05
чуспеск	11444	07/23/2021	NICK T SCHUTT		FIRST STATE BANK		-878.66
					Wages	-71.68	74.00
					Wages	-1,297.11	71.68 1,297.11
					Payroll Liabilities	86.10	-86.10
					IPERS	-129.21	129.21
					Payroll Liabilities Health Insurance	129.21	-129.21
					Payroll Liabilities	-343.01 343.01	343.01
					Payroll Liabilities	114.33	-343.01
					Payroll Liabilities	119.00	-114.33 -119.00
					Medicare & Social Se	-84.86	84.86
					Payroll Liabilities Payroll Liabilities	84.86	-84.86
					Medicare & Social Se	84.86	-84.86
					Payroll Liabilities	-19.84 19.84	19.84
					Payroll Liabilities	19.84	-19.84 -19.84
					Payroll Liabilities	66.00	-66.00
					Unemployment Insura Payroll Liabilities	-1.36 1.36	1.36
TAL					-	-878.66	-1.36 878.66
ycheck	11445	07/23/2021	TERRY A KLAVER		FIRST STATE BANK		
					Wages	-2,772.04	-1,908.30
					Payroll Liabilities	114.33	2,772.04 -114.33
					Health Insurance	-343.01	343.01
					Payroll Liabilities Payroll Liabilities	343.01	-343.01
					IPERS	174.36	-174.36
					Payroll Liabilities	-261.68 261.68	261.68
					Payroll Liabilities	241.00	-261.68
					Medicare & Social Se	-171.86	-241.00 171.86
					Payroll Liabilities	171.86	-171.86
					Payroll Liabilities	171.86	-171.86
					Medicare & Social Se Payroll Liabilities	-40.19	40.19
					Payroll Liabilities	40.19	-40.19
					Payroll Liabilities	40.19 122.00	-40.19
ΓAL					·	144,00	-122.00
						-1,908.30	

July 15 through September 8, 2021

Туре	Num	Date	Name	Item Account	Paid Amount	Orlains! A
Paycheck	11448	08/06/2021	CHERIE L FERGUSON	FIRST STATE	T and Amount	Original Amount
				FIRST STATE BANK		-483.
				Wages	-145.02	145.0
				Wages	-464.26	464.2
				Payroll Liabilities IPERS	38.32	-38,3
				Payroll Liabilities	-57.52	57.5
				Payroll Liabilities	57.52	-57.
				Medicare & Social Se	29.00	-29.
				Payroll Liabilities	-37.78	37.
				Payroll Liabilities	37.78	-37.
				Medicare & Social Se	37.78 -8.83	-37.
				Payroll Liabilities	-6.63 8.83	8,
				Payroll Liabilities	8.83	-8.8
				Payroll Liabilities	12.00	-8.8 -12.0
				Unemployment Insura	-0.61	-12.0
OTAL				Payroll Liabilities	0.61	-0.6
					-483.35	483,3
aycheck	11449	08/06/2021	KEENAN L ELLIOTT	FIRST STATE BANK		-1,129.6
				Wages	400.04	
				Wages	-129,84	129.8
				Payroll Liabilities	-1,568.90 106.85	1,568.9
				Health Insurance	-343.01	-106.8
				Payroll Liabilities	343.01	343.0
				IPERS	-160.36	-343.0
				Payroll Liabilities	160.36	160.3
				Payroll Liabilities	114.33	-160.3
				Payroll Liabilities	158.00	-114.3
				Medicare & Social Se	-105.32	-158.0
				Payroll Liabilities	105.32	105.33
				Payroll Liabilities	105.32	-105.3: -105.3:
				Medicare & Social Se	-24.63	24.6
				Payroll Liabilities	24.63	-24.60
				Payroll Liabilities	24.63	-24.63
				Payroll Liabilities	60.00	-60,00
				Unemployment Insura	-1.69	1.69
OTAL				Payroll Liabilities —	1.69	1.69
					-1,129.61	1,129.61
ycheck	11450	08/06/2021	KEVIN S DINGMAN	FIRST STATE BANK		-905.55
				Mana		-505.55
				Wages Wages	-100.71	100,71
				Payroll Liabilities	-1,273.77	1,273,77
				Health Insurance	114.33	-114.33
				Payroll Liabilities	-343.01 343.01	343.01
				Payroll Liabilities	343.01 86.45	-343.01
				IPĒRS	-129.75	-86.45
				Payroll Liabilities	129.75	129.75
				Payroll Liabilities	119.00	-129.75
				Medicare & Social Se	-85.22	-119.00
				Payroll Liabilities	85.22	85.22 -85.22
				Payroll Liabilities	85.22	-05.22 -85.22
				Medicare & Social Se	-19.93	19,93
				Payroll Liabilities	19.93	-19.93
				Payroll Liabilities	19.93	-19.93
				Payroll Liabilities	44.00	-44.00
				Unemployment Insura	-1.37	1.37
ΓAL.				Payroll Liabilities —	1.37	-1.37

Page 3

July 15 through September 8, 2021

Туре	Num	Date	Name	Item	Account	Pald Amount	Original Amount
Paycheck	11451	08/06/2021	NICK T SCHUTT		FIRST STATE BANK		
							-881.9
					Wages	-1,372.67	1,372.6
					Payroll Liabilities IPERS	86.34	-86.3
					Payroll Liabilities	-129.58	129.5
					Health Insurance	129.58	-129.5
					Payroll Liabilities	-343.01 343.01	343.0
					Payroll Liabilities	114.33	-343.0
					Payroll Liabilities	119,00	-114.3 -119.0
					Medicare & Social Se	-85.11	85.1
					Payroll Liabilities	85,11	-85.1
					Payroll Liabilities	85.11	-85.1
					Medicare & Social Se Payroll Liabilities	-19.91	19,9
					Payroll Liabilities	19,91	-19.9
					Payroll Liabilities	19.91	-19 .9
					Unemployment Insura	66.00	-66,00
					Payroll Liabilities	-1.38	1.38
TOTAL					=	1.38	-1.38
Paycheck	11452	A 0/20/20 - 1				-881.98	881.98
wy 0.100K	11452	08/06/2021	TERRY A KLAVER		FIRST STATE BANK		-1,908.28
					Wages	-2,772.04	0.770.04
					Payroll Liabilities	114.33	2,772.04 -114.33
					Health Insurance	-343,01	343.01
					Payroll Liabilities	343.01	-343.01
					Payroll Liabilities	174.36	-174.36
					IPERS	-261.68	261.68
					Payroll Liabilities Payroll Liabilities	261.68	-261.68
					Medicare & Social Se	241.00	-241.00
					Payroll Liabilities	-171.87	171.87
					Payroll Liabilities	171.87	-171.87
					Medicare & Social Se	171.87	-171.87
					Payroll Liabilities	-40.20 40.20	40.20
					Payroll Liabilities	40.20	-40.20
OTAL					Payroll Liabilities	122.00	-40.20 -122.00
OTAL					-	-1,908.28	1,908.28
heck	11453	08/04/2021	UNITED COOPERATI		FIRST STATE BANK		1 220 45
					Diesel Fuel/Fuel Oil	4.000.45	-1,230.45
DTAL					The second desired on	-1,230.45	1,230.45
ill Pmt -Check	11454	08/11/2021				-1,230.45	1,230.45
11	26NV0	06/28/2021	ARNOLD MOTOR SU		OPERATING FUND		-23.99
OTAL	20140	00/20/2021			Vehicle&Equip. Parts	-23.99	23.99
						-23.99	23.99
II Pmt -Check	11455	08/11/2021	BLUE RIBBON PELH		OPERATING FUND		-39.50
) 	4748	07/31/2021			Drinking Water Service	-39.50	39.50
DTAL					-	-39.50	39.50
I Pmt -Check	11456	08/11/2021	BOMGAARS		OPERATING FUND		
	627397	06/25/2021					-183.96
	627408	06/28/2021		ì	Safety Clothing and E Vehicle&Equip. Parts	-114.99 -68.97	114.99
TAL					, , ,		68.97
						-183.96	183.96

July 15 through September 8, 2021

Туре	Num	Date	Name	Item	Account	Pald Amount	Original A
BIII Pmt -Check	11457	08/11/2021	CINTAS			1 att Amount	Original Amount
Bill	408895	07/02/2021			OPERATING FUND		-284.8
Bill	408955				Uniform Service Building Supplies	-31.50	31.5
		07/09/2021			Uniform Service	-20.96 -31.50	20.9 31.5
Bill	409025	07/16/2021			Building Supplies Uniform Service	-26.12 -43.92	26.1
Bill	409091	07/23/2021			Building Supplies Uniform Service	-31.46	43.9 31.4
Bill	409156	07/30/2021			Building Supplies	-31.50 -18.17	31,5 18,1
TOTAL					Uniform Service Building Supplies	-31.50 -18.17	31.50 18.17
Bill Pmt -Check	11458	09/44/2024				-284.80	284.80
Bill		08/11/2021	COOPERATIVE TEL		OPERATING FUND		-135.94
	232	08/01/2021			Phone & Internet Serv	-135.94	135,94
TOTAL					_	-135,94	
BIII Pmt -Check	11459	08/11/2021	E 110 = 1			100.04	135.94
Bill			EVORA CONSULTING		OPERATING FUND		-1,330.00
5111	0041530	07/31/2021			CONSULTING ENGIN	-890.00	890.00
OTAL					LEACHATE SYSTEM	-440.00	440.00
						-1,330.00	1,330.00
Bill Pmt -Check	11460	08/11/2021	FREEMAN JOURNAL		OPERATING FUND		
ill	84	07/31/2021					-94.06
OTAL					Public Notices	-94.06	94.06
						-94.06	94.06
ill Pmt -Check	11461	08/11/2021	LIBERTY TIRE RECY		OPERATING FUND		
ill	2093598	07/31/2021					-4,647.55
OTAL					TIRE REMOVAL -	-4,647.55	4,647.55
W.B. 4 54						-4,647.55	4,647.55
ill Pmt -Check	11462	08/11/2021	NAPA AUTO PARTS		OPERATING FUND		77.70
ill	923194	07/19/2021			Vehicle&Equip. Parts		-77.72
II	923370	07/21/2021			Vehicle&Equip, Parts	-55.74 -4 <i>.</i> 99	55.74 4.99
DTAL					Vehicle&Equip. Parts	-16.99	16.99
						-77.72	77.72
II Pmt -Check	11463	08/11/2021	NCIARSWA		OPERATING FUND		4==
II .		07/31/2021			NCIARSWA Gate Fees		-47,745.18
DTAL					—	-47,745.18	47,745.18
ll Book of the						-47,745.18	47,745.18
II Pmt -Check	11464	08/11/2021	PER MAR SECURITY		OPERATING FUND		343 20
l	2571098	08/08/2021			Security Monitoring	040.00	-313.20
PTAL						-313,20	313.20
l Pmt -Check	44405	00444				-313.20	313.20
		08/11/2021	PRINTING SERVICE		OPERATING FUND		-284.97
	693274	07/08/2021			Office Supplies	-284.97	
TAL						-284,97	284.97

July 15 through September 8, 2021

Туре	Num	Date	Name	Item Account	Paid Amount	Original Amount
Bill Pmt -Check	11466	08/11/2021	U.S. CELLULAR	ODERATING FUND		Original Amount
Bill	045391	07/28/2021		OPERATING FUND		-125.1
TOTAL		01720/2021		Cell Phone Service	-125.13	125.1
Din b. day					-125.13	125.1
Bill Pmt -Check	11467	08/11/2021	UNITED COOPERATI	OPERATING FUND		-87.6
Bill	37462	07/09/2021		Diesel Fuel/Fuel Oil	-87.61	
TOTAL					-87.61	87.6
3III Pmt -Check	11468	08/11/2021	WEBSTED OFF		-07.01	87.6
3111	19.741	07/26/2021	WEBSTER CITY MU	OPERATING FUND		-362.16
3111	19.741	07/26/2021		Electricity Electricity	-254.09	254.09
TOTAL				Lipotriolty	-108.09	108.09
aycheck	11469	00/00/00			-362.18	362,18
.,	11405	08/20/2021	CHERIE L FERGUSON	FIRST STATE BANK		-411.32
				Wages Payroll Liabilities	-509.32	509,32
				IPERS	32.04	-32.04
				Payroll Liabilities	-48.08 48.08	48.08
				Payroll Liabilities	19.00	-48.08 -19.00
				Medicare & Social Se	-31.57	31.57
				Payroll Liabilities	31.57	-31,57
				Payroll Liabilities Medicare & Social Se	31.57	-31.57
				Payroll Liabilities	-7.39	7.39
				Payroll Liabilities	7.39 7.39	-7.39
				Payroll Liabilities	8.00	-7.39 -8.00
				Unemployment Insura	-0.51	-8.00 0.51
OTAL				Payroll Liabilities	0.51	-0.51
wah a st					-411.32	411.32
ycheck	11470	08/20/2021	KEENAN L ELLIOTT	FIRST STATE BANK		-1,099.31
				Wages	-43.28	43.28
				Wages Payroll Liabilities	-1,612.11	1,612.11
				Health Insurance	104.12	-104.12
				Payroll Liabilities	-343.01 343.01	343.01
				IPERS	-156,27	-343.01 156.27
				Payroll Liabilities	156.27	-156.27
				Payroll Liabilities Payroll Liabilities	114.33	-114.33
				Medicare & Social Se	153.00	-153.00
				Payroll Liabilities	-102.63	102.63
				Payroll Liabilities	102.63 102.63	-102.63
				Medicare & Social Se	-24.00	-102.63
				Payroll Liabilities	24.00	24.00 -24.00
				Payroll Liabilities	24.00	-24.00 -24.00
				Payroll Liabilities	58.00	-58.00
				Unemployment Insura	-1.66	1.66
TAL				Payroll Liabilities —	1.66	-1.66
					=1,099.31	1,099.31

July 15 through September 8, 2021

Туре	Num	Date	Name	Item Account	Pald Amount	Original
Paycheck	11471	08/20/2021	KEVIN S DINGMAN	FIRST STATE BANK	1 ald Amount	Original Amount
				TINGT STATE BANK		-781.1
				Wages	-1,196.25	1,196.2
				Payroll Llabilities Health Insurance	114.33	-114.3
				Payroll Liabilities	-343.01	343.0
				Payroll Liabilities	343.01 75.24	-343.0
				IPERS	-112,93	-75.2 112.9
				Payroll Liabilities	112.93	-112.9
				Payroll Llabilities Medicare & Social Se	98.00	-98.0
				Payroll Liabilities	-74.17 74.17	74.1
				Payroll Liabilities	74.17	-74.17 -74.17
				Medicare & Social Se	-17.34	17,34
				Payroll Liabilities Payroll Liabilities	17.34	-17.34
				Payroll Liabilities	17.34	-17.34
				Unemployment Insura	36.00 -1.20	-36.00
TOTAL				Payroll Liabilities	1.20	1.20 -1.20
TOTAL				•	-781.17	781,17
Paycheck	11472	08/20/2021	NICK T SCHUTT	FIRST STATE BANK		
						-892.60
				Wages Payroll Liabilities	-1,387.31	1,387.31
				IPERS	87.26 -130.96	-87.26
				Payroll Liabilities	130.96	130.96 -130.96
				Health Insurance	-343.01	343.01
				Payroll Liabilities	343,01	-343.01
				Payroll Liabilities Payroll Liabilities	114.33	-114.33
				Medicare & Social Se	121.00 -86.01	-121.00
				Payroll Liabilitles	86.01	86.01 -86.01
				Payroll Liabilities	86.01	-86.01
				Medicare & Social Se Payroll Liabilities	-20.11	20.11
				Payroll Liabilities	20.11	-20.11
				Payroll Liabilities	20.11 66.00	-20.11
				Unemployment Insura	-1.38	-66.00 1.38
OTAL				Payroll Liabilities	1.38	-1.38
					-892.60	892.60
aycheck	11473	08/20/2021	TERRY A KLAVER	FIRST STATE BANK		-1,908.30
				Wages	-2,772.04	2,772.04
				Payroll Llabilities Health Insurance	114.33	-114.33
				Payroll Llabilities	-343.01	343.01
				Payroll Liabilities	343.01 174.36	-343.01
				IPERS	-261.68	-174.36 261.68
				Payroll Liabilities	261.68	-261.68
				Payroll Liabllitles Medicare & Social Se	241.00	-241.00
				Payroll Liabilities	-171.86 171.86	171.86
				Payroll Liabilities	171.86 171.86	-171.86 171.86
				Medicare & Social Se	-40.19	-171.86 40.19
				Payroll Liabilities Payroll Liabilities	40.19	-40.19
DTAL				Payroll Liabilities	40.19 122.00	-40.19 -122.00
) IAL				_	-1,908.30	1,908.30
ieck	11474	08/17/2021	METRO WASTE AUT	FIRST STATE BANK		-150.00
				Meeting/Training Expe	-150.00	
TAL				3		150.00
					-150,00	150.00

167 of 201

July 15 through September 8, 2021

Туре	Num	Date	Name	Item Account	Paid Amount	Orlaine! A
Check	11475	08/25/2021	UNITED COOPERATI		Tala Amount	Original Amount
			SWITE GOOF ERATI	FIRST STATE BANK		-861.9
TOTAL				Diesel Fuel/Fuel Oil	-861,90	861.9
					-861.90	861.9
Check	11476	08/28/2021	UNITED COOPERATI	FIRST STATE BANK		-2,128.00
TOTAL				Propane	-2,128.00	2,128.00
IOIAL				,	-2,128,00	2,128.00
Check	11477	08/28/2021	NICK T SCHUTT	FIRST STATE BANK		
				Gasoline		-10.00
TOTAL				Gasonine	-10.00	10.00
² aycheck	44470				-10.00	10.00
ayoneok	11478	09/03/2021	CHERIE L FERGUSON	FIRST STATE BANK		-483.35
				Wages Wages	-179.29	179.29
				Payroll Liabilities	-429.99	429.99
				IPERS	38.32 -57.52	-38.32
				Payroll Liabilities	57,52	57.52 -57.52
				Payroll Liabilities	29.00	-37.52 -29.00
				Medicare & Social Se	-37,78	37.78
				Payroll Liabilities	37.78	-37.78
				Payroll Liabilities Medicare & Social Se	37.78	-37.78
				Payroll Liabilities	-8.83	8.83
				Payroll Liabilities	8.83	-8.83
				Payroll Liabilities	8.83 12.00	-8.83
				Unemployment Insura	-0.61	-12.00 0.61
OTAL				Payroll Liabilities	0.61	-0.61
					-483.35	483,35
aycheck	11479	09/03/2021	KEENAN L ELLIOTT	FIRST STATE BANK		-1,127.58
				Wages	-1,696.39	1,696.39
				Payroll Liabilities Health Insurance	106.70	-106.70
				Payroll Liabilities	-343.01	343.01
				IPERS	343.01 -160.14	-343.01
				Payroll Liabilities	160.14	160,14 -160,14
				Payroll Liabilities	114.33	-114.33
				Payroll Liabilities Medicare & Social Se	158.00	-158.00
				Payroll Llabilities	-105.18	105.18
				Payroll Liabilities	105.18 105.18	-105.18
				Medicare & Social Se	-24.60	-105.18
				Payroll Liabilities	24.60	24.60 -24.60
				Payroll Liabilities	24.60	-24.60
				Payroll Liabilities Unemployment Insura	60.00	-60.00
TAL				Payroll Liabilities	-1.70 1.70	1.70 -1.70
				-	-1.127.58	
					-1,127.58	1,127

July 15 through September 8, 2021

Туре	Num	Date	Name	Item Account	Paid Amount	Original Amount
Paycheck	11480	09/03/2021	KEVIN S DINGMAN	FIRST STATE BANK	- and Amount	
						-872.3
				Wages	-1,327.78	1,327.7
				Payroll Liabilities Health Insurance	114.33	-114.3
				Payroll Liabilities	-343.01	343.0
				Payroll Liabilities	343.01	-343.0
				IPERS	83.52	-83.5
				Payroll Liabilities	-125.34 125.34	125.3
				Payroll Liabilities	114.00	-125.3 -114.0
				Medicare & Social Se	-82.32	82.3
				Payroll Liabilities	82.32	-82.32
				Payroll Liabilities Medicare & Social Se	82,32	-82.33
				Payroll Liabilities	-19.26	19.26
				Payroll Liabilities	19.26	-19.26
				Payroll Liabilities	19.26 42.00	-19,26
				Unemployment Insura	-1.32	-42.00
FOT.41				Payroll Liabilities	1.32	1.32 -1.32
TOTAL					-872.35	872,35
Paycheck	11481	09/03/2021	NICK T SCHUTT	FIRST STATE BANK		-967.78
				10/200		-507.70
				Wages Wages	-81,09	81.09
				Payroll Liabilities	-1,415.68	1,415.68
				IPERS	94.15	-94.15
				Payroll Liabilities	-141.30 141.30	141.30
				Health Insurance	-343.01	-141.30
				Payroll Liabilities	343.01	343.01 -343.01
				Payroll Liabilities	114.33	-114.33
				Payroll Liabilities	134.00	-134.00
				Medicare & Social Se	-92.80	92.80
				Payroll Liabilities Payroll Llabilities	92.80	-92.80
				Medicare & Social Se	92.80	-92.80
				Payroll Liabilities	-21.71	21.71
				Payroll Liabilities	21.71 21.71	-21.71
				Payroll Liabilities	72.00	-21.71
				Unemployment Insura	-1.50	-72.00 1.50
OTAL				Payroll Liabilities	1.50	-1.50
aycheck	44400				-967.78	967.78
ayoneck	11482	09/03/2021	TERRY A KLAVER	FIRST STATE BANK		-1,908.29
				Wages	-2,772.04	2,772.04
				Payroll Liabilities	114.33	-114.33
				Health Insurance Payroll Liabilities	- 343.01	343.01
				Payroll Liabilities	343.01	-343.01
				IPERS	174.36 -261.68	-174.36
				Payroll Liabilitles	261.68	261.68
				Payroll Liabilities	241.00	-261.68 -241.00
				Medicare & Social Se	-171.87	171.87
				Payroll Liabilities Payroll Liabilities	171.87	-171.87
				Medicare & Social Se	171.87	-171.87
				Payroll Liabilities	-4 0.19	40.19
				Payroll Liabilities	40,19 40.19	-40.19
TAL				Payroll Liabilities	122.00	-40.19 -122.00
eck	44.65				-1,908.29	1,908.29
~~n	11483	08/31/2021	UNITED COOPERATI	FIRST STATE BANK		-366.60
TAL				Diesel Fuel/Fuel Oil	-366,60	366.60

HAMILTON COUNTY SOLID WASTE COMMISSION Unpaid Bills Detail As of September 8, 2021

Memo	Amount
BAUER TIRE &TAXIDERMY LLC TIRES & TIRE REPAIRS	
Total BAUER TIRE &TAXIDERMY LLC	716.09
BLUE RIBBON PELHAM WATERS BOTTLED WATER SERVICE	716.09
	39.50
Total BLUE RIBBON PELHAM WATERS	39.50
BOMGAARS TRAILER FLOOR BOLTS & THREADLOCKER GATE OPENER BATTERIES PAPER TOWELS, BROOM, CLEANER	24.57 8.98
Total BOMGAARS	25.97
COOPERATIVE TELEPHONE EXCHANGE PHONE & INTERNET SERVICE	59.52
Total COOPERATIVE TELEPHONE EXCHANGE	134.67
EVORA CONSULTING	134.67
GROUNDWATER SAMPLING	1 775 00
METHANE MONITORING LEACHATE MEASUREMENTS	1,775.00 110.00
ANNUAL LANDFILL INSPECTION	225.00
Total EVORA CONSULTING	900.00
KQWC	3,010.00
HOLIDAY HOURS AD	168.30
Total KQWC	168.30
MIDWEST ELECTRONIC RECOVERY TV RECYCLING	1,606.95
Total MIDWEST ELECTRONIC RECOVERY	
NAPA AUTO PARTS WIPER BLADES FUSES	1,606.95 23.98
FUSES	7.58
Total NAPA AUTO PARTS	7.58
NCIARSWA AUGUST GATE FEES	39.14
Total NCIARSWA	46,150.44
THE TILE PROS	46,150.44
LEACHATE DISPOSAL LEACHATE DISPOSAL	374.88 387.50
Total THE TILE PROS	762.38
UNITY POINT CLINIC DRUG TESTING	42.00
Total UNITY POINT CLINIC	
WEBSTER CITY MUNICIPAL UTILITIES	42.00
ELECTRICAL SERVICE ELECTRICAL SERVICE	252.58 107.93
Total WEBSTER CITY MUNICIPAL UTILITIES	360.51
OTAL	
	53,089.50

HAMILTON COUNTY SOLID WASTE COMMISSION A/R Aging Summary As of July 31, 2021

	Current	1 - 30	31 - 60	64 00		
AG FORCE				61 - 90	> 90	TOTAL
AG SOURCE	345.60	0.00	0.00	0.00	0.00	345.60
ALL SEASON GUTTERS	0.00	32.52	-61.79	-132.74	0.00	U 10.00
ANDY JONES ROCK & DIRT	52.05	0.00	0.00	0.00	0.00	52.05
APPLIANCE PLUS	63.61	163.74	4,139.19	0.00	0.00	
BILL BEEMER WELL COMPANY	58.93	0.00	0.00	0.00	0.00	58.93
CITY OF WEBSTER CITY	135.81	0.00	0.00	0.00	0.00	135,81
DAILY FREEMAN JOURNAL	80.36	0.00	0.00	0.00	0.00	80.36
DAVE SCOTT CONSTRUCTION	16.05	0.00	0.00	0.00	0.00	16.05
DAYTON DEVELOPMENT	10.70	0.00	0.00	0.00	0.00	10.00
FOAM CATZ	64.79	50.42	0.00	0.00	0.00	115.21
GOOD LIFE RV	0.30	20.33	0.00	0.00	0.00	
HAMILTON COUNTY ENGINEER	111.42	0.00	0.00	0.00	0.00	20.63
HUBBARD CONCRETE	15.00	0.00	0.00	0.00	0.00	111.42
IOWA DEPARTMENT OF TRANSPORT	16.05	0.00	0.00	0.00	0.00	15.00
IOWA DEPARTMENT OF TRANSPORTATION J&C BUILDERS, LCC	0.00	0.00	0.00	0.00	2.98	16.05
JAYCOX CONSTRUCTION	452.96	0.00	0.00	0.00	0.00	2.98
JELINEK CONSTRUCTION	51.23	0.00	0.00	0.00	0.00	452.96
JLE CONSTRUCTION	35.78	0.00	0.00	0.00	0.00	51.23
LEONARD MOSS ROOFING	306.58	0.00	0.00	0.00	0.00	35.78
MANN-SON PROPERTIES	2,099.67	0.00	0.00	0.00	0.00	306.58
MERTZ ENGINEERING CO.	177.28	0.00	0.00	0.00		2,099.67
MIDWEST ECOSTRUCTION	20.33	0.00	0.00	0.00	0.00	177.28
MIDWEST ECOSTRUCTION	207.93	254.53	0.00	0.00	0.00	20.33
NICK MURPHY CONSTRUCTION	21.30	0.00	0.00	0.00	0.00	462.46
NORTH CENTRAL TURF	327.28	0.00	0.00	_	0.00	21.30
ROBERTS CONSTRUCTION	147.19	0.00	0.00	0.00	0.00	327.28
RUBA LAWN CARE	91.88	0.00	0.00	0.00	0.00	147.19
SEAMLESS PROS LLC	2,254.17	0.00	0.00	0.00	0.00	91.88
SHAWN MORAN CONSTRUCTION	45.54	0.02	0.00	0.00	0.00	2,254.17
STEVE'S CENTRAL VACUUM	19.51	0.00	0.00	0.00	0.00	45.56
T&T RENTALS	58.55	0.00		0.00	0.00	19.51
TASLER PALLET	24.40	0.00	0.00	0.00	0.00	58.55
THE TRASH MAN	69,820.72	0.00	0.00	0.00	0.00	24.40
TILE PROS, INC.	113.84	5.73	0.00	0.00	0.00	69,820.72
TONY'S TIRE SERVICE, INC.	0.00	0.00	0.00	0.00	0.00	119.57
UNITED CO-OPERATIVE	0.00	0.00	0.00	0.00	0.26	0.26
VAN DIEST MEDICAL CENTER	0.00	0.00	0.00	0.00	1.00	1.00
WASTE MANAGEMENT	192,70		0.76	0.00	0.00	0.76
WIDICK ROOFING	34.97	189.17	0.00	0.00	0.00	381.87
ZATLOUKAL CONSTRUCTION	0.00	0.00	0.00	0.00	0.00	34.97
	0.00	0.06	0.00	0.00	0.00	0.06
DTAL	77,474.48	716.52	4,078.16	-132.74	4.24	82,140.66

HAMILTON COUNTY SOLID WASTE COMMISSION A/R Aging Summary As of August 31, 2021

AG FORCE	Current	1 - 30	31 - 60	61 - 90	> 90	TOTAL
AG SOURCE	277.60	345.60	0.00	0.00	0.00	
ALL SEASON GUTTERS	0.00	-194.33	0.00	-61,79	0.00 -19.57	623.20
ANDY JONES ROCK & DIRT	96.70	52,05	0.00	0,00	0.00	-275.69
APPLIANCE PLUS	63.61	63.61	163,74	4,139,19		148.75
CITY OF WEBSTER CITY	22.77	0.00	0.00	0.00	0.00 0.00	4,430.15
DAILY FREEMAN JOURNAL	139.84	0.00	0.00	0.00	0.00	22.77
DAVE SCOTT CONSTRUCTION	16.05	0.00	0.00	0.00		139.84
DAYTON DEVELOPMENT	100.49	10,70	0.00	0.00	0.00	16.05
FOAM CATZ	62.63	0.00	0.00	0.00	0.00	111.19
	84.57	0.00	0.00	0.00	0.00	62.63
GILBERT FLOORING AND PAINT GOOD LIFE RV	55.30	0.00	0.00	0.00	0.00	84.57
HAMILTON COUNTY AUDITOR	88.43	0.00	0.00	0.00	0.00 0.00	55.30
HAMILTON COUNTY AUDITOR	16.72	0.00	0.00	0.00	0.00	88.43
HUBBARD CONCRETE	30.20	0.00	0.00	0.00	0.00	16.72
INTERIOR SPACES	32.10	0.00	0.00	0.00	0.00	30.20
IOWA DEPARTMENT OF TRANSPORT	23.58	0.00	0.00	0.00	0.00	32.10
IOWA DEPARTMENT OF TRANSPORTATION J&C BUILDERS, LCC	0.00	0.00	0.00	0.00	2.98	23.58
JAYCOX CONSTRUCTION	65.87	0.00	0.00	0.00	0.00	2.98
JELINEK CONSTRUCTION	117.11	0.00	0,00	0.00	0.00	65.87
LEONARD MOSS ROOFING	34.16	0.00	0.00	0.00	0.00	117.11
MANN-SON PROPERTIES	1,850.83	0.00	0.00	0.00	0.00	34.16
MCDOWELL & CONSTRUCTION	182.15	0.00	0.00	0.00	0.00	1,850.83 182.15
MCDOWELL & SONS CONTRACTORS, INC. MERTZ ENGINEERING CO.	55.48	0.00	0.00	0.00	0.00	
MIDWEST ECOSTRUCTION	118.22	0.00	0.00	0.00	0.00	55.48 118.22
MORTENSON PROPERTIES	328,34	207.93	0.00	0.00	0.00	536.27
NICK MURPHY CONSTRUCTION	55.30	0.00	0.00	0.00	0.00	55.30
P & P ELECTRIC	170.28	21.30	0.00	0.00	0.00	191,58
PAGEL REPAIR AND LOCK	228.28	0.00	0.00	0.00	0.00	228.28
PETERSON CONSTRUCTION	61.81	0.00	0.00	0.00	0.00	61.81
REMINGTON SEEDS	95.96	0.00	0.00	0.00	0.00	95.96
RUBA LAWN CARE	265.91	0.00	0.00	0.00	0.00	265,91
SEAMLESS PROS LLC	54.48	0.00	0.00	0.00	0.00	54.48
SIGN UP	2,848.28	2,254.17	0.00	0.00	0.00	5,102.45
T&T RENTALS	126.04	0.00	0.00	0.00	0.00	126.04
THE TRASH MAN	0.88	58.55	0.00	0.00	0.00	59.43
TILE PROS, INC.	66,355.76	0.00	0.00	0.00	0.00	66,355.76
TONY'S TIRE SERVICE, INC.	204.84	113.84	5.73	0.00	0.00	324.41
TRUE VALUE HARDWARE	0.00	0.00	0.00	0.00	0.26	0.26
UNITED CO-OPERATIVE	22.47	0.00	0.00	0.00	0.00	22.47
VAN DIEST MEDICAL CENTER	0.00	0.00	0.00	0.00	1,00	1.00
VAN DIEST SUPPLY COMPANY	45.00	0.00	0.00	0.76	0.00	45.76
WASTE MANAGEMENT	16.05	0.00	0.00	0.00	0.00	16.05
WEBSTER CITY FIRE DEPARTMENT	181.64	-8.98	0.00	0.00	0.00	172.66
ZATLOUKAL CONSTRUCTION	28.12	0.00	0.00	0.00	0.00	28.12
	32.31	0.00	0.06	0.00	0.00	32.37
TOTAL	74,656.16	2,924.44	169.53	4,078.16	-15,33	81,812.96

HAMILTON COUNTY SOLID WASTE COMMISSION Sales by Customer Summary

Accrual Basis

July 2021

AG FORCE	Jul 21
	323.00
AG SOURCE	33.44
ALL SEASON GUTTERS	48.64
ANDY JONES ROCK & DIRT	63.61
APPLIANCE PLUS	55.08
BILL BEEMER WELL COMPANY	126.92
BLACK HILLS ENERGY CASH	28.88
	12,585,52
CITY OF BLAIRSBURG	241.88
CITY OF ELLSWORTH	597.38
CITY OF KANDAD	1,366.88
CITY OF RANKAR	223.88
CITY OF RANDALL	194.63
CITY OF STANHOPE	474.95
CITY OF WEBSTER CITY	9,159.11
CITY OF WILLIAMS	387.00
DAILY FREEMAN JOURNAL	64.76
DAVE SCOTT CONSTRUCTION	10.00
DAYTON DEVELOPMENT	60.60
FOAM CATZ	0.30
GOOD LIFE RV	104.12
HAMILTON COUNTY AUDITOR	4,231.13
HAMILTON COUNTY ENGINEER	15.00
HUBBARD CONCRETE	15.00
INTERIOR SPACES	15.00
J&C BUILDERS, LCC	423.32
JAYCOX CONSTRUCTION	47.88
JELINEK CONSTRUCTION	33.44
JLE CONSTRUCTION	286.52
LEONARD MOSS ROOFING	1,962.32
MANN-SON PROPERTIES	165.68
MERTZ ENGINEERING CO.	34.00
MIDWEST ECOSTRUCTION	194.58
NICK MURPHY CONSTRUCTION	90.00
NORTH CENTRAL TURF	305.88
ROBERTS CONSTRUCTION RUBA LAWN CARE	137.56
	85.88
SEAMLESS PROS LLC	2,106,72
SHAWN MORAN CONSTRUCTION	42.56
STEVE'S CENTRAL VACUUM	18.24
T&T RENTALS TASLER PALLET	54,72
THE TRASH MAN	22.80
TILE PROS, INC.	69,820.72
WASTE MANAGEMENT	106.40
WIDICK ROOFING	192.70
	32.68
TOTAL	106,591.31

HAMILTON COUNTY SOLID WASTE COMMISSION Sales by Customer Summary August 2021

Accrual Basis

AG FORCE	Aug 21
AG SOURCE	259.78
ALL SEASON GUTTERS	105.76
ANDY JONES ROCK & DIRT	120.42
APPLIANCE PLUS	63.61
CASH	21.28
CITY OF WEBSTER CITY	14,887.52
DAILY FREEMAN JOURNAL	176.88
DAVE SCOTT CONSTRUCTION	76.16
DAYTON DEVELOPMENT	93.92
FOAM CATZ	58.52
GILBERT FLOORING AND PAINT	123.12
GOOD LIFE RV	51.68
HAMILTON COUNTY AUDITOR	82.64
HAMILTON COUNTY AUDITOR	16.72
HAMILTON COUNTY CONSERVATION HAMILTON COUNTY ENGINEER	55.00
HUBBARD CONCRETE	30.20
INTERIOR SPACES	30.00
J&C BUILDERS, LCC	22.04
JAYCOX CONSTRUCTION	61.56
JELINEK CONSTRUCTION	109,44
LEONARD MOSS ROOFING	31.92
MANN-SON PROPERTIES	1,729.76
MCDOWELL & SONG CONTRACTOR	170.24
MCDOWELL & SONS CONTRACTORS, INC. MERTZ ENGINEERING CO.	55.48
MIDWEST ECOSTRUCTION	192.53
MODIENCON PROPERTY	307.06
MORTENSON PROPERTIES	51.68
NICK MURPHY CONSTRUCTION	159.16
P & P ELECTRIC	213.36
PAGEL REPAIR AND LOCK	57.76
PETERSON CONSTRUCTION	89.68
REMINGTON SEEDS	248.52
RUBA LAWN CARE	50.92
SEAMLESS PROS LLC SIGN UP	2,664.17
	117.80
STEVE'S CENTRAL VACUUM	15.00
T&T RENTALS	0.88
THE TRASH MAN	66,355.76
TILE PROS, INC.	191.75
TRUE VALUE HARDWARE	21.00
VAN DIEST MEDICAL CENTER	45.00
VAN DIEST SUPPLY COMPANY	45.00 15.00
WASTE MANAGEMENT	181.64
WEBSTER CITY FIRE DEPARTMENT	28.12
ZATLOUKAL CONSTRUCTION	30.20
OTAL	89,470.64

HAMILTON COUNTY SOLID WASTE COMMISSION Profit & Loss

Cash Basis

July 2021

	Jul 21
Income	
OPERATING FUND	
ASSESSMENTS	16,796.48
GATE CHARGES	10,730.48
APPLIANCES	510.70
C&D	19,447.66
ELECTRONICS	
LATEX PAINT	7.00
MSW	18.00
	65,067.60
PACKER	4 004 00
TIRES	1,091.00
TVS	1,899.00
	1,027.09
Total GATE CHARGES	89,068.05
SCRAP METAL SOLD	,
	1,282.55
OPERATING FUND - Other	16.15
Total OPERATING FUND	
Total Income	107,163.23
Expense	107,163.23
LANDFILL POST CLOSURE FUND	
CONSULTING ENGINEERING	
CONSULTING ENGINEERING FEES	755.00
LEACHATE SYSTEM REPORTS	1,060,00
WATER QUALITY REPORTS	5,600.00
Total LANDFILL POST CLOSURE FUND	7,415.00
Operating Fund Expenses Audits	7,410,50
	5,100.00
Building and Fixture Repairs	41,04
Building Supplies	137.93
Cell Phone Service	121,06
COMMISSION FEES	413.44
Diesel Fuel/Fuel Oil	778.05
Drinking Water Service	
Electricity	39.50
ELECTRONICS RECYCLING	367.77
Gasoline	857.10
Meeting/Training Expenses	71.02
NCIARSWA Gate Fees	28.94
NCIARSWA Per Capita Assessments	44,664.40
Office Supplies	16,796.28
Payroll Evanges	4,99
Payroll Expenses	
Health Insurance	2,744.08
IPERS	1,437.12
Medicare & Social Security	1,164,61
Unemployment Insurance	9.68
Wages	15,223.70
Total Payroll Expenses	20,579.19
Phone & Internet Service	101.00
Postage	134.29
Public Notices	7.20
RCC DISPOSAL/SUPPLIES	67.90
Safety Clothing and Equipment	4,114.40
Tires	30,98
Uniform Service	594.00
Vehicle 0 E	127.55
Vehicle&Equip. Parts&Supplies	3,172.11
Total Operating Fund Expenses	98,249.14
Total Expense	105,664.14
Net Income	1,499.09
	1,400.09

HAMILTON COUNTY SOLID WASTE COMMISSION Profit & Loss

Cash Basis

August 2021

	Aug 21
Income	
OPERATING FUND	
GATE CHARGES	
APPLIANCES	350.00
C&D	350.00 18,741.40
CONCRETE	
ELECTRONICS	8.00
LATEX PAINT	49.00
MSW	24.00
D1014-	68,897.62
PACKER	835.00
TIRES	423.00
TVS	570.00
Total GATE CHARGES	
TOTAL OFFICES	89,898.02
SCRAP METAL SOLD	05.45-
OPERATING FUND - Other	654.75
	12.73
Total OPERATING FUND	90,565.50
POST CLOSURE RESERVE FUND	,
INTEREST ON INVESTMENTS	
	981.00
Total POST CLOSURE RESERVE FUND	981.00
Total Income	91,546.50
Expense	91,040.50
LANDFILL POST CLOSURE FUND	
CONSULTING ENGINEERING FEES	890.00
LEACHATE SYSTEM REPORTS	440.00
Total LANDFILL POST CLOSURE FUND	
	1,330.00
Operating Fund Expenses	
Building Supplies	111.00
Cell Phone Service	114.88
Diesel Fuel/Fuel Oil	125.13
Drinking Water Service	2,546.56
Electricity	39.50 363.48
Gasoline	362.18
Meeting/Training Expenses	10.00
NCIARSWA Gate Fees	150.00
Office Supplies	47,745.18
Payroll Expenses	284.97
Health Insurance	2.744.00
IPERS	2,744.08
Medicare & Social Security	1,448.81
Unemployment Insurance	1,174.07
Wages	9.80
-	15,347.52
Total Payroll Expenses	20,724.28
Phone & Internet Service	
Propane	135.94
Public Notices	2,128.00
Safety Clothing and Equipment	94.06
Security Monitoring	114.99
TIRE REMOVAL	313.20
Uniform Service	4,647.55
Vehicle&Equip. Parts&Supplies	169.92
	170.68
Total Operating Fund Expenses	79,877.02
Total Expense	81,207.02
Net Income	
	10,339.48

176 of 201

Page 1

HAMILTON COUNTY SOLID WASTE COMMISSION Profit & Loss Budget vs. Actual July 2021

Operating Fund Expenses Attorney Fees Audits Bank Service Charges Building and Fixture Repairs Building Supplies Cell Phone Service Change Fund COMMISSION FEES Computer Service Diesel Fuel/Fuel Oil Drinking Water Service Electricity	I OTAL LANDFILL POST CLOSURE FUND	LANDFILL POST CLOSURE FUND CONSULTING ENGINEERING FEES LEACHATE SEEP REPAIR LEACHATE SYSTEM REPORTS WATER QUALITY REPORTS	i otal income	TANDER STATION CU INTEREST	TRANSFER OF SECOND RESERVE TOND	INTEREST ON INVESTMENTS	Total OPERATING FUND POST CLOSURE BESSEDVE FUND	REFUNDS AND REIMBURSEMENTS SCRAP METAL SOLD OPERATING FUND - Other	INTEREST	PACKER RCC FEES TIRES TVS GATE CHARGES - Other	APPLIANCES C&D CLECTRONICS LATEX PAINT MSW	OPERATING FUND ASSESSMENTS FARM INCOME GAS TAX REFUND GATE CHARGES	Income
0.00 5,100.00 0.00 41.04 137.93 121.06 0.00 413.44 0.00 778.05 39.50 367.77	7,415.00	755.00 0.00 1,060.00 5,600.00	107,163.23	0.00	0.00	0.00	107,163.23	0.00 0.00 1,282.55 16.15	89,068.05	1,091.00 0.00 1,899.00 1,027.09 0.00	510.70 19,447.66 7.00 18.00 65,067.60	16,796.48 0.00 0.00	Jul 21
1,000.00 6,000.00 100.00 20,000.00 1,000.00 1,650.00 50.00 2,000.00 1,500.00 32,000.00 600.00 5,500.00	17,110.00	6,190.00 2,500.00 2,820.00 5,600.00	1,136,127.00	500.00	6,000.00	6,000.00	1,129,627.00	1,692.00 200.00 6,000.00	1,052,000.00	2,000.00 1,050,000.00		67,185.00 2,500.00 50.00	Budget
-1,000.00 -900.00 -100.00 -19,958.96 -862.07 -1,528.94 -50.00 -1,586.56 -1,500.00 -31,221.95 -560.50 -5,132.23	0 605 00	-5,435.00 -2,500.00 -1,760.00	-1,028,963.77	-500.00	-6,000.00	-6,000.00	-1,022,463.77	-1,692.00 -200.00 -4,717.45	-962,931.95	-2,000.00 -1,050,000.00		-50,388.52 -2,500.00 -50.00	\$ Over Budget
43.3% 0.0% 85.0% 0.2% 13.8% 7.3% 0.0% 20.7% 0.0% 5.4% 6.6% 6.6%		12.2% 0.0% 37.6%	9.0%		0.0%	0.0%	9.5% of		8.5%	0.0%		25.0% 0.0% 0.0%	% of Budget

HAMILTON COUNTY SOLID WASTE COMMISSION Profit & Loss Budget vs. Actual July 2021

26.4% 0.0% 7.4% 7.8%			4 400 00	
	-1,241,283.86	1,346,948.00	105,664.14	Net Income
26.4% 0.0%	-1,231,588.86	1,329,838.00	30,249.14	Total Expense
26.4%	-6,000.00			Total Operating Fund Expenses
	-8,827,89 -8,000,00	6,000,00	0.00	**ORNERS COMP INSURANCE
7.1%	-1,6/2.45	12,000,00	3,172.11	Winderen Coan including
7.4%	-/,406.00	1 800 00	127.55	Vehicles Touris Data of
0.0%	- i0,000.00	8.000.00	594.00	Iniform Service
0.0%	-500.00	10 000 00	0.00	Tiree
0.0%	=1,300,00	500.00	0.00	TIRE REMOVAL
1.5%	1 300 00	1.300.00	0.00	Sings
0.0%	1,000.00	2,000,00	30.98	Security Monitoring
27.4%	-10,885.60 4,885.60	1 000 00	0.00	Safety Clathing and Facility
3.4%	-1,932.10 46.655.65	15 000 no	4,114.40	Rock DISTUSAL/SUPPLIES
0.0%	-3,000.00	2,000.00	67.90	TOTIC NOTICES
1.3%	-542.80	3 000 00	0.00	riopane
7.9%	-1,565.71	550.00	7.20	Prostage
, :+ %		1 700 00	134.29	Phone & Internet Service
	-255,718.81	276,298.00	20,579.19	rous rayron expenses
4.8% 7.3%	-192,625.30	207,849.00	15,223.70	Total December
7.5%	100 30	202.00	9.68	Wasse Washington Communication of the Communication
7.5%	-17,617.88	15,441,00	1,164.61	Medicare & Social Security
8.1%	-31,006.92	19 055 00	1,437.12	IPERS
		22 754 00	2.744.08	Health Insurance
0.0%	-212,000.00	212,000.00	0:00	Payroll Expenses
0.0%	-2,995.01	3,000.00	4.99 0.00	Other Capital Outlay
25 O%	-50.388.72	67,185.00	10,796.28	Office Supplies
2.0%	-540.335.60	585,000.00	44,564.4U	NCIARSWA Per Capita Assessments
2.9%	450 00	450.00	0.00	NCIARSWA Gate Fees
0.0%	-971 06 -971 06	1,000.00	28.94	Membership Dues
0.0%	-550.00	550.00	0.00	Meeting/Training Expenses
0.0%	-10,233.00	100.00	0.00	Medical Sunnlies
9.5%	-070.80	10.255.00	0.00	Licenses and Dermits
0.0%	-10,000.00 \$70.00	750.00	71.02	Insurance Expanse
0.0%	-2,000.00 18,000.00	18,000.00	0.00	Gasoline Gasoline
5.0%	-16,142.90 -2,000.00	17,000.00 2,000.00	857.10 0.00	Engineering Fees
% of Budget	\$ Over Budget	Budget	OCI A:	ELECTRONICS RECYCLING

HAMILTON COUNTY SOLID WASTE COMMISSION Profit & Loss Budget vs. Actual July through August 2021

Operating Fund Expenses Attorney Fees Audits Bank Service Charges Building and Fixture Repairs Building Supplies Cell Phone Service Change Fund COMMISSION FEES Computer Service Diesel Fuel/Fuel Oil Drinking Water Service	Total LANDFILL POST CLOSURE FUND	Expense LANDFILL POST CLOSURE FUND CONSULTING ENGINEERING FEES LEACHATE SEEP REPAIR LEACHATE SYSTEM REPORTS WATER QUALITY REPORTS	Total Income	TRANSFER STATION CD INTEREST	Total POST CLOSURE RESERVE FUND	POST CLOSURE RESERVE FUND INTEREST ON INVESTMENTS	Total OPERATING FUND	INTEREST REFUNDS AND REIMBURSEMENTS SCRAP METAL SOLD OPERATING FUND - Other	Total GATE CHARGES	PACKER RCC FEES TIRES TVS GATE CHARGES - Other	APPLIANCES C&D CC&D CONCRETE ELECTRONICS LATEX PAINT MSW	OPERATING FUND ASSESSMENTS FARM INCOME GAS TAX REFUND GATE CHARGES	Inomo
0.00 5,100.00 0.00 41.04 252.81 246.19 0.00 413.44 0.00 3,324.61 79.00	8,745.00	1,645.00 0.00 1,500.00 5,600.00	198,709.73	0.00	981.00	981.00	197,728.73	0.00 0.00 1,937.30 28.88	178,966.07	1,926.00 0.00 2,322.00 1,597.09 0.00	860.70 38,189.06 8.00 56.00 42.00 133,965.22	16,796.48 0.00 0.00	Jui - Aug 21
1,000.00 6,000.00 100.00 20,000.00 1,000.00 1,650.00 50.00 2,000.00 1,550.00 32,000.00 600.00	17,110.00	6,190.00 2,500.00 2,820.00 5,600.00	1,136,127.00	500.00	6,000.00	6,000.00	1,129,627.00	1,692.00 200.00 6,000.00	1,052,000.00	2,000.00 1,050,000.00		67,185.00 2,500.00 50.00	Budget
-1,000.00 -900.00 -100.00 -19,958.96 -747.19 -1,403.81 -50.00 -1,586.56 -1,500.00 -28,675.39 -521.00	-8.365.00	-4,545.00 -2,500.00 -1,320.00 0.00	-937,417.27	-500.00	-5,019.00	-5,019.00	-931,898.27	-1,692.00 -200.00 -4,062.70	-873,033.93	-2,000.00 -1,050,000.00		-50,388.52 -2,500.00 -50.00	\$ Over Budget
0.0% 85.0% 0.0% 0.2% 25.3% 14.9% 0.0% 20.7% 10.4% 13.2%	51 10%	25.6% 0.0% 53.2%	17.5%	0.0%	16.4%	16.4% 17 9	17.5%	32.3% 201	17.0%	0.0%		25.0% 0.0% 0.0%	% of Budget

HAMILTON COUNTY SOLID WASTE COMMISSION Profit & Loss Budget vs. Actual July through August 2021

	Net Income	Total Expense	Total Operating Fund Expenses	WORKERS COMP INSURANCE	Worker Comp. Parts & Supplies	Vehicles Earling	Illes	TIME REMOVAL	TIBE BEMOVAL	Security Monitoring	Safety Clothing and Equipment	Rock	RCC DISPOSAL/SUPPLIES	Public Notices	Propane	Postage	Phone & Internet Service	l otal Payroll Expenses	· · · · · · · · · · · · · · · · · · ·	Wages	Unemployment insurance	Medicare & Social Social	DEBS	Payroll Expenses	Other Capital Outlay	Office Supplies	NCIARSWA Per Capita Assessments	NCIARSWA Gate Fees	Membership Dues	Meeting/Training Expenses	Medical Supplies	Licenses and Permits	Insurance Expense	Gasoline	Equipment and Vehicle Repairs	Engineering Fees	ELECTRONICS RECYCLING	Liecti City
11,838.57	186,871.16				ω		594,00	4,647.55	0.00		-		4.		2.128.00	7.20	270 22	41,303.47	30,371.22		2,0		5,488.16		0.00			924		13		0.00	00.0	~			/29.95 857.10	230 05
-210,821.00	1,346,948.00	1,329,838.00		6,000.00	12,000,00	1 800 00	8,000,00	10.000 00	500.00	1,300,00	3,000,00	1,000.00	15,000.00	3,000.00	300.00	1,700.00 EEO OO		276,298,00	207,849.00	202.00	15,441.00	19,055.00	33,751.00	110000000000000000000000000000000000000	212 000 00	3 000 00	585,UUU.UU	450.00	1,000.00	1 000.00	550.00	10,255.00	/50.00	18,000.00 350.00	2,000.00	17,000.00	5,500.00	
222,659.57	-1,160,076.84	-1,151,711.84	0,000.00	-6,000,00 -6,007,21	-1,5U2.53	-/,405,00 4 FBD FD	-5,352.45 7 106.00	-000.00	-986.80 FOO CO	-1,854.03 -200.03	-1,000.00	-10,885.60	-1,838.04	-872.00	-542.80	-1,429.77	-204,004.00	-234 004 53	-177,277.78	-182.52	-13-102-32	-16 169 07	- 28 C3C 8C-	-212,000.00	-2,710.04	-50,388.72	492,590.42	450.00	-821.06	-550.00	-100.00	-10,255.00	-668.98	-18,000.00	-2,000.00	-16,142.90	4,770.05	
-5.6%	13.9%	13.4%	0.0%	27.9%	16.5%	7.4%	46.5%	0.0%	24.1%	7.3%	0.0%	27.4%	8.1%	70.9%	1.3%	15.9%	14.9%		14.7%	0.5%	15 10/	16.3%		0.0%	9.7%	25.0%	15.8%	0.0%	17.9%	0.0%	0.0%	0.0%	10.8%	0.0%	0.0%	5.0%	13.3%	

HAMILTON COUNTY SOLID WASTE COMMISSION July - 2021 MONTHLY REPORT **TOTAL** CHARGE CASH CASH PACKER DAY PACKER LATEX TONS RECEIPTS RECEIPTS RECEIPTS TOTAL WEIGHT DUMPED & **PAINT** DATE DAY TO BLDG. TO BLDG. TO PACKER TO BLDG. RECEIPTS (TONS) DISPOSAL CHG **FEES** Thursday 1 44.92 2933.25 0.00 657.82 3647.07 18.00 2 Fri 51.42 3507.49 56.00 544.20 4192.69 3 Sat 11.51 459.80 56.00 482.06 1085.86 6.00 4 Sun 0 0.00 0.00 0.00 0.00 5 Monday 22.29 1647.48 24.00 51.68 1723.16 6 Tuesday 35.53 2174.66 40.00 618.67 2898.33 7 Wed 72.43 5108.28 24.00 490.35 5637.63 2.83 215.08 8 Thursday 55.2 3729.40 8.00 531.84 4324.24 9 Fri 60.68 4398.70 32.00 307.60 4763.30 10 Sat 16.58 480.44 88.00 977.39 1602.83 11 Sun 0.00 0.00 0.00 0.00 12 Monday 36.25 2235.16 40.00 581.28 3021.44 13 Tuesday 50.5 3571.94 40.00 318.16 4305.10 14 Wed 44.88 3200.00 23.00 277.72 3916.01 Thursday 15 47.19 3357.26 8.00 288.50 3698.78 16 Fri 58.08 3859.80 24.00 766.43 4855.23 17 Sat 8.24 228.97 64.00 651.20 1279.17 18 Sun 0 0.00 0.00 0.00 0.00 19 Monday 33.61 2394.27 8.00 355.71 2767.98 20 Tuesday 41.09 2790.60 32.00 457.16 3294.76 21 Wed 40.88 2987.47 40.00 139.00 3229.17 22 Thursday 74.16 5212.70 56.00 532.89 5858.59 23 Fri 58.77 3928.37 48.00 415.28 4431.65 24 Sat 17.16 755,40 111.00 779.56 1675.96 25 Sun 0 0.00 0.00 0.00 0.00 26 Monday 38.98 2692.48 55.00 331.46 3085.94 27 Tuesday 41.33 3062.36 40.00 192.55 3319.91 2.42 183.92 28 Wed 70.97 5118.47 39.00 462.67 5655.14 29 Thursday 78.04 4132.94 24.00 554.63 4802.57 30 Fri 48.81 3616.77 8.00 156.13 3998.89 31 Sat 4.28 99.56 103.00 340.54 563.10 **TOTAL** 1163.78 77684.02 1091.00 12262.48 93634.50 5.25 399.00 24.00 **TOTAL AVG** 44.76 2987.85 41.96 471.63 3601.33 0.20 15.35 0.92

HAMILTON COUNTY SOLID WASTE COMMISSION July - 2021 MONTHLY REPORT DAILY TONS OF **TONS** Tires, Tubes & Rims Appliances-White Goods Tv & Electronics FORT DODGE CONSTR. OF MSW DATE DAY UNITS RECEIPTS UNITS **RECEIPTS** UNITS RECEIPTS **TONS** TO BLDG. WASTE Thursday 1 4.00 26.00 0.00 0.00 2.00 30.00 55.72 6.89 38.03 2 Fri 12.00 60.00 1.00 10.00 1.00 15.00 35.15 1.65 49.77 3 Sat 0.00 0.00 0.00 0.00 8.00 88.00 21.90 0.95 10.56 4 Sun 0.00 0.00 0.00 0.00 0.00 0.00 0.00 0.00 0.00 5 Monday 0.00 0.00 0.00 0.00 0.00 0.00 0.00 0.41 21.88 6 0.00 Tuesday 0.00 2.00 20.00 3.00 45.00 56.71 5.43 30.10 7 Wed 0.00 0.00 0.00 0.00 1.00 15.00 58.72 10.52 61.91 8 Thursday 4.00 20.00 2.00 20.00 1.00 15.00 57.89 11.32 43.88 9 Fri 2.00 10.00 0.00 0.00 1.00 15.00 53.66 9.43 51.25 10 Sat 1.00 7.00 2.00 20.00 2.00 30.00 24.50 4.88 11.70 11 Sun 0.00 0.00 0.00 0.00 0.00 0.00 0.00 0.00 0.00 12 Monday 23.00 115.00 3.00 30.00 0.00 0.00 37.24 3.38 32.87 13 70.00 Tuesday 350.00 1.00 10.00 1.00 15.00 47.93 2.16 48.34 14 Wed 72.00 360.00 4.00 40.00 3.00 45.00 39.13 0.46 44.22 15 Thursday 0.00 0.00 0.00 0.00 3.00 45.00 61.45 4.32 42.87 16 Fri 16.00 80.00 2.00 20.00 7.00 105,00 37.26 7.74 50.34 17 Sat 62.00 310.00 1.00 10.00 1.00 15.00 24.79 2.04 6.20 18 Sun 0.00 0.00 0.00 0.00 0.00 0.00 0.00 0.00 0.00 19 0.00 Monday 0.00 1.00 10.00 0.00 0.00 22.73 5.75 27.86 Tuesday 20 0.00 0.00 0.00 0.00 1.00 15.00 56.03 8.83 32.26 21 Wed 1.00 7.00 1.00 10.70 3.00 45.00 36.36 1.20 39.68 22 Thursday 5.00 57.00 0.00 0.00 0.00 0.00 56.40 2.66 71.50 23 Fri 0.00 0.00 1.00 10.00 1.00 15.00 55.54 2.41 56.36 24 Sat 6.00 30.00 0.00 0.00 0.00 0.00 21.20 7.22 9.94 25 Sun 0.00 0.00 0.00 0.00 0.00 0.00 0.00 0.00 0.00 26 1.00 Monday 7.00 0.00 0.00 0.00 0.00 42.73 2.53 36.45 27 Tuesday 0.00 0.00 1.00 10.00 1.00 15.00 40.26 5.86 35.47 28 Wed 0.00 0.00 2.00 20.00 1.00 15.00 69.06 4.27 66.70 29 Thursday 8.00 42.00 2.00 20.00 3.00 29.00 56.64 10.35 67.69 30 Fri 4.00 58.00 1.00 10.00 10.00 150.00 58.58 3.47 45.34 31 Sat 0.00 0.00 2.00 20.00 0.00 0.00 19.00 0.00 4.28 TOTAL 291.00 1539.00 29.00 290.70 54.00 762.00 1146.58 126.13 1037.45 **TOTAL AVG** 11.19 59.19 1.12 11.18 2.08 29.31 44.10 4.85 39.90

HAMILTON COUNTY SOLID WASTE COMMISSION August - 2021 MONTHLY REPORT TOTAL CHARGE **CASH** CASH PACKER DAY PACKER LATEX **TONS** RECEIPTS RECEIPTS **RECEIPTS TOTAL** WEIGHT **DUMPED & PAINT** DATE DAY TO BLDG. TO BLDG. TO PACKER TO BLDG. **RECEIPTS** (TONS) DISPOSAL CHG FEES 1 Sun 0 0.00 0.00 0.00 0.00 2 Monday 43.1 2736.38 32.00 301.10 3216.48 3 Tuesday 52.82 3658.95 47.00 501.93 4263.88 4 Wed 66.57 4650.75 55.00 506.19 5310.09 5 Thursday 47.48 3457.80 24.00 173.08 3674.88 6 Fri 44.37 3157.47 24.00 285.68 3487.15 7 Sat 16.64 440.48 158.00 761.97 1485.45 8 Sun 0 0.00 0.00 0.00 0.00 9 Monday 45.38 3220.18 32.00 299.56 3633.74 10 Tuesday 52.94 3897.07 0.00 226.50 4130.07 11 Wed 36.49 2542.22 32.00 365.34 2964.56 12 Thursday 38.1 2796.25 24.00 171.92 3087.37 6.00 13 Fri 51.84 37.37.89 8.00 258.75 4014.64 14 Sat 12.89 182.40 80.00 1014.49 1306.89 15 Sun 0 0.00 0.00 0.00 0.00 16 Monday 40.32 2577.26 8.00 795.76 3462.02 2.37 180.12 17 Tuesday 43.36 3040.38 24.00 397.36 3585.74 18 Wed 39.24 2714.11 16.00 332.60 3175.71 18.00 19 Thursday 65.95 4385.74 16.00 700.79 5188.13 20 Fri 69.6 4386.34 48.00 1055.36 5579.70 21 Sat 13.46 256.12 48.00 985.44 1384.56 22 Sun 0 0.00 0.00 0.00 0.00 23 Monday 54.95 3622.67 24.00 671.85 4348.52 24 Tuesday 43.84 2740.11 24.00 841.02 3640.83 98.71 25 Wed 61.59 4478.45 16.00 294.83 4854.28 26 Thursday 49.24 3576.20 24.00 261.56 3889.95 27 Fri 50.9 3640.29 48.00 287.60 4000.89 28 Sat 14.76 519.39 72.00 766.27 1442.66 29 Sun 0.00 0.00 0.00 0.00 30 Monday 37.3 2452.46 48.00 486.82 3055.28 31 Tuesday 27.93 1829.63 32.00 365.23 2285.86 1.55 117.80 TOTAL 1121.06 70959.10 964.00 13109.00 90469.33 3.92 297.92 122.71 TOTAL AVG 43.12 2729.20 37.08 504.19 3479.59 0.15 11.46 4.72

HAMILTON COUNTY SOLID WASTE COMMISSION August - 2021 MONTHLY REPORT

				st - 202				DAILY	TONS OF	TONO
	Tires, Tubes & Rims Appliances-White 0		-White Goods	Tv & Electronics		FORT DODGE CONSTR.		TONS OF MSW		
DATE	DAY	UNITS	RECEIPTS	UNITS	RECEIPTS		RECEIPTS	ì	TO BLDG	
1	Sun	0.00	0.00	0.00	0.00	0.00	0.00	0.00	0.00	
2	Monday	7.00	35.00	4.00	40.00	3.00	45.00	23.87	2.05	0.0
3	Tuesday	1.00	7.00	2.00	20.00	3.00	29.00	42.69	6.36	41.0
4	Wed	0.00	0.00	2.00	20.00	5.00	78.15	79.48	2.90	46.4
5	Thursday	4.00	20.00	0.00	0.00	0.00	0.00	58.17	1.17	63.0
6	Fri	0.00	0.00	2.00	20.00	0.00	0.00	17.12	0.80	46.
7	Sat	0.00	0.00	8.00	80.00	3.00	45.00	22.30	2.21	43.
8	Sun	0.00	0.00	0.00	0.00	0.00	0.00	0.00	0.00	14.4
9	Monday	8.00	40.00	2.00	20.00	2.00	22.00	48.72	1.70	0.0
10	Tuesday	0.00	0.00	0.00	0.00	1.00	7.00	39.62	9.62	43.6
11	Wed	0.00	0.00	1.00	10.00	3.00	45.00	50.05	3.57	43.3
12	Thursday	17.00	89.20	2.00	20.00	0.00	0.00	43.82	 	32.9
13	Fri	0.00	0.00	1.00	10.00	0.00	0.00	27.63	2.04	36.0
14	Sat	0.00	0.00	3.00	30.00	0.00	0.00		3.51	48.3
15	Sun	0.00	0.00	0.00	0.00	0.00	0.00	24.43	3.74	9.1
16	Monday	0.00	0.00	1.00	10.00	9.00	71.00	0.00	0.00	0.0
17	Tuesday	11.00	69.00	1.00	10.00	3.00	45.00	33.45	2.50	40.3
18	Wed	4.00	20.00	3.00	30.00	3.00	45.00	42.03	12.55	30.8
19	Thursday	16.00	85.60	0.00	0.00	0.00	0.00	42.45	1.20	38.0
20	Fri	2.00	10.00	2.00	20.00	4.00	60.00	59.52	5.66	60.2
21	Sat	2.00	10.00	4.00	40.00	3.00	45.00	50.54	9.96	59.6
22	Sun	0.00	0.00	0.00	0.00	0.00	0.00	32.66	5.09	8.3
23	Monday	0.00	0.00	3.00	30.00	0.00	0.00	0.00 43.74	0.00	0.0
24	Tuesday	5.00	10.00	1.00	10.70	1.00	15.00	57.46	6.90	48.5
25	Wed	0.00	0.00	2.00	20.00	3.00	45.00	41.87	8.04	35.80
26	Thursday	0.00	0.00	2.00	20.70	1.00	7.49	63.65	5.61	55.98
27	Fri	0.00	0.00	1.00	10.00	1.00	15.00		6.29	42.9
28	Sat	4.00	20.00	2.00	20.00	3.00	45.00	36.73	0.63	50.27
29	Sun	0.00	0.00	0.00	0.00	0.00	0.00	23.02	7.28	7.48
	Monday	0.00	0.00	1.00	10.00	6.00	58.00	0.00	0.00	0.00
	Tuesday	7.00	35.00	1.00	10.00	2.00	14.00	43.22	6.02	31.28
	TOTAL	88.00	450.80	51.00	511.40	59.00		41.80	3.28	24.65
	TOTAL AVG	3.38	17.34	1.96	19.67	2.27	736.64	1090.04	120.68	1003.42

HAMILTON COUNTY TRANSFER STATION

(Managers Report for July 2021)

Year In Review

2020-2021 Fiscal Year Totals

Tons To Bldg. 12,660.32 tons

Trucked to Ft. Dodge 12,441.13 tons

Total Appliances 565

Revenue Collected \$5664.00

Total Tire Rec. 1,744

Revenue Collected \$10,240.99

Disposal Costs \$9564.51

Total TV's & Elect. 850

Revenue Collected \$11228.00

Disposal Costs \$13896.05 -2668.0

Haz.Mat Revenue \$470.23

Disposal Costs \$16,793.87

DNR Funding \$4625.80 -11697.84

Total Scrap Metal Sold \$7804.43

Packer Trk Income \$11,767.00

Disposal Costs \$1,504.04

Tire Price Adjustment Study

We are seeing a increase in large tractor tires on the rim being disposed of on site. Our disposal costs for anything on the rim is currently at \$300.00 per ton. Keenan weighed a sample rear tractor tire on the rim after our last pickup by Liberty. The tire weighed 855 lbs. Our customer paid \$24 to dispose of this tire, it should have been \$128.50. The safest way to cover our cost would be to weigh all rear tractor tires on the rim times disposal cost and generate a ticket.

Towns A Minimo

HAMILTON COUNTY TRANSFER STATION

(Managers Report for August 2021)

Hazardous Material Training for Nick

We finally had a chance to sign Nick up for his Haz. Mat Training down at Ziegler Cat in Des Moines. The first 2- days were classroom studies and presentations, the last day was at Metro Waste Site for the hands on sorting learning exercise. This will complete the last portion of his merit increase for the year. The final increase for this activity is just \$.10 cents per hour. We welcome the additional help in the Haz. Mat area as it seams to be growing popularity with in the county. We are close to our fall pick up as paint and chemical boxes near the full level.

New End Loader Pricing Request

After multiple discussions about our loader trade Keenan and myself thought that it would be a good idea to see what it would cost to have the new loader arrive on site with a new set of foam filled tires already mounted on the machine. The main thing driving this is the poor condition of the tires that are currently on our Case Loader. With this in mind I have put a request out to the 3-brands of loaders that have provided quotes previously. Up to this point I have only received a response from one brand. This may not be a affordable option? Information that I receive will be included in the packets.

Case IH Trade price- \$108,000 with L3- foam filled tires & 5 yr. warranty.

Case IH Trade price- \$126,000 with Trelleborg Solid Tires & 5yr warranty.

Cat Loader- Trade price- \$138,173 with L5- Foam Filled Tires and 5 yr warranty. John Deere- No follow up response?

Wanted to include the solid tire just for comparision. It appears we have only one logical choice in our quotes.

TERRISO OF \$01 KLAVER



Cat® 926M

WHEEL LOADER

M Series - Making Your Choice Easy:

- Enjoy All Day Comfort Have a seat in the new M Series Small Wheel Loader and enjoy automatic temperature control, class leading sound levels, and low-effort joystick controls that move with you on a fully adjustable seat suspension. A large spacious operator environment combined with Caterpillar's hydraulic cylinder damping and smooth predictable controls make this the most comfortable seat on your job site.
- Work Made Easy Move more with Caterpillar's patented quick loading Performance Series buckets and optimized Z-bar linkage with enhanced forward visibility that combines the digging efficiency of a traditional Z-bar with tool carrier capabilities. The parallel lift and high tilt forces throughout the working range allow you to confidently handle loads with precise control.
 - Multi-function work has never been easier with dedicated pumps for each system and a flow sharing implement valve governed by an intelligent power management system. Simultaneously lift, steer and drive without compromise. The M Series Small Wheel Loader simply does what you ask it to do.
- Efficiently Powerful Experience hybrid like fuel efficiency with an intelligent hydrostatic power train and industry leading fuel savings through a lower maximum engine speed of just 1,600 rpm in Standard Mode. Power when you need it with Caterpillar's exclusive Power-by-Range technology that increases power in Range 4 for improved speed on grade. For your toughest and most demanding applications a new Performance Mode will allow you to boost the power and hydraulic speed in all ranges to get the job done even quicker. Meets U.S. EPA Tier 4 Final/EU Stage V emission standards with a Cat® C7.1 engine that is designed to manage itself so you can concentrate on your work.
- Customize Your Experience Meet your application requirements and individual preferences with Caterpillar's industry first Hystat™ Operator Modes featuring four unique power train settings. Select classic Torque Converter for smooth rollout, conventional Hystat for aggressive engine braking, an Ice Mode that maximizes your control on slippery underfoot, or default mode which blends the best of Hystat and Torque Converter characteristics. Fine tune machine performance with adjustments at your fingertips through the soft touch buttons and optional secondary display. Quickly set hydraulic response along with linkage kick-out positions, maximum wheel torque, and peak ground speed to efficiently perform a multitude of tasks.

Specifications

-n	П	ı	n	0
-11	ч	ı	и	С

Engine Model	Cat C7.1**	
Power Mode	Standard Mode	Performance Mode
Speed Range	Range 1-3*	Range 1-4
Maximum Gross Power	go , o	mange 1-4
Maximum Engine Speed ISO 14396 ISO 14396 (DIN) Rated Net Power SAE J1349 at	1,600 rpm 119 kW 160 hp 162 mhp 1,600 rpm	1,800 rpm 125 kW 168 hp 170 mhp 1,800 rpm
Minimum Fan Speed ISO 9249 at	116 kW 156 hp	122 kW 163 hp
Minimum Fan Speed ISO 9249 (DIN) at	116 kW 156 hp	122 kW 164 hp
Minimum Fan Speed	158 mhp	166 mhp

Engine (continued)

Maximum O. T	Standard Mode	Performance Mode		
Maximum Gross Torque ISO 14396 Maximum Net Torque	795 N⋅m	586 lbf-ft	815 N-m	601 lbf-ft
SAE J1349 ISO 9249:2007 Displacement		573 lbf-ft 572 lbf-ft 427 in ³		

- Net power ratings are tested at the reference conditions for the specified standard and denote power available at the flywheel when the engine is equipped with alternator, air cleaner, emission components and fan at specified speed.
- No derating required up to 3000 m (10,000 ft) altitude. Auto derate protects hydraulic and transmission systems.
- *Range 4 power and torque is equal to Performance Mode with Caterpillar Power by Range technology.
- **The Cat C7.1 engine meets Tier 4 Final/Stage V off-highway emission standards.



926M Wheel Loader

D.,	مام	Δte
nn	L C	OTC

Bucket Capacities – General Purpose	1.9-2.5 m ³	2.5-3.2 yd ³
Bucket Capacities – Light Material	3.1-5.0 m ³	4.0-6.5 yd ³
Steering		
Steering Articulation Angle (each direction)	40°	
Maximum Flow - Steering Pump	130 L/min	34 gal/min
Maximum Working Pressure -		o+ gai/iiiii
Steering Pump	24 130 kPa	3,500 psi
Maximum Steering Torque:		-, ps.
0 degrees (straight machine)	50 375 N⋅m	37,155 lbf-ft
40 degrees (full turn)	37 620 N⋅m	27,747 lbf-ft
Steering Cycle Times (full left to full right):		27,7 17 151 11
At 1,800 rpm: 90 rpm		
steering wheel speed	2.4 seconds	
Number of Steering Wheel Turns – full left		
to full right or full right to full left	3.5 turns	

Loader Hydraulic System

- Taranto o Jotolii		
Maximum Flow – Implement Pump	150 L/min	40 gal/min
3rd Function Maximum Flow*	150 L/min	40 gal/min
4th Function Maximum Flow*	150 L/min	40 gal/min
Maximum Working Pressure –	·	3,
Implement Pump	26 000 kPa	3,771 psi
Relief Pressure – Tilt Cylinder	28 000 kPa	4,061 psi
3rd and 4th Function		, p
Maximum Working Pressure	26 000 kPa	3,771 psi
3rd and 4th Function Relief Pressure	28 000 kPa	4,061 psi
Hydraulic Cycle Times:	Standard Mode at 1,600 rpm	Performance Mode at 1,800 rpm
Raise (ground level to maximum lift)	6.2 seconds	5.5 seconds
Dump (at maximum lift height)	1.7 seconds	1.5 seconds
Float Down (maximum lift to ground level)	2.6 seconds	2.6 seconds
Total Cycle Time	10.5 seconds	
	, , , , , ,	-10 00001100

^{*3}rd and 4th function flow is fully adjustable from 20% to 100% of maximum flow through the secondary display, when equipped.

Service Refill Capacities

Service neith Capacities		
Fuel Tank	195 L	51.5 gal
Cooling System	30 L	7.9 gal
Engine Crankcase	20 L	5.3 gal
Transmission (gearbox)	8.5 L	2.2 gal
Axles:		3
Front	26 L	6.9 gal
Rear	25 L	6.6 gal
Hydraulic System (including tank)	160 L	42.3 gal
Hydraulic Tank	90 L	23.8 gal
Diesel Exhaust Fluid (DEF) Tank	19 L	5 gal

 DEF used in Cat SCR systems must meet the requirements outlined in the International Organization for Standardization (ISO) standard 22241-1.

Transmission

Forward and Reverse:		
Range 1*	1-13 km/h	0.6-8 mph
Range 2	13 km/h	8 mph
Range 3	27 km/h	17 mph
Range 4	40 km/h	25 mph

^{*}Creeper control allows maximum speed range adjustability from 1 km/h (0.6 mph) to 13 km/h (8 mph) in Range 1 through the secondary display, when equipped. Factory default is 7 km/h (4.4 mph).

Tires

Standard Size	20.5 R25, radial (L-3)	
Other Choices Include:	20.5 R25, radial (L-2)	17.5 R25, radial (L-2)
	20.5 R25, radial (L-5)	17.5 R25, radial (L-3)
	20.5-25 12PR (L-2)	17.5 R25, radial (L-5)
	20.5-25 12PR (L-3)	550/65 R25 radial (L-3)
	20.5-25 16PR (L-5)	Skidder/Agriculture

- Other tire choices are available. Contact your Cat dealer for details.
- In certain applications, the loader's productive capabilities may exceed the tire's tonnes-km/h (ton-mph) capabilities.
- Caterpillar recommends that you consult a tire supplier to evaluate all conditions before selecting a tire model.

Cab

ROPS	ISO 3471:2008
FOPS	ISO 3449:2005 Level II

- Cab and Rollover Protective Structures (ROPS) are standard in North America and Europe.
- The declared dynamic operator sound pressure levels per ISO 6396:2008*, when properly installed and maintained, are:
 - Standard cab: 68 ±3 dB(A)
 - Deluxe cab: 66 ±2 dB(A)

Sound

Operator Sound Pressure (ISO 6396:2008)	72 dB(A)	
Average Exterior Sound Pressure		
(ISO 6395:2008)	101 dB(A)	

[•] European Union Directive "2000/14/EC."

Axles

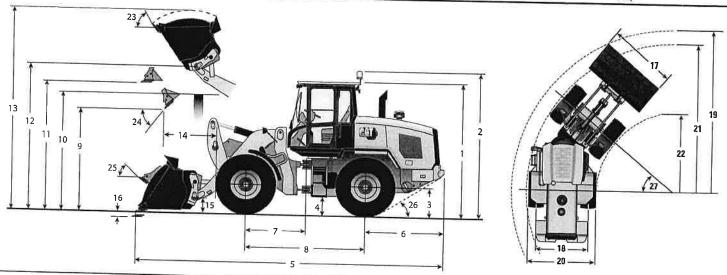
Front	Fixed	
	Locking differential (standard)	
Rear	Oscillating ±11 degrees	
	Open differential (standard)	
	Limited slip differential (ontional)	

Air Conditioning System

The air conditioning system on this machine contains the fluorinated greenhouse gas refrigerant R134a (Global Warming Potential = 1430). The system contains 1.9 kg of refrigerant which has a $\rm CO_2$ equivalent of 2.717 metric tonnes.

^{*}The measurements were conducted with the cab doors and windows closed and at 70% of the maximum engine cooling fan speed. The sound level may vary at different engine cooling fan speeds.

Dimensions and Operating Specifications (All dimensions are approximate. Dimensions vary with bucket and tire choice.)



** 1 Height: Ground to Cab		lard Lift	Hig	jh Lift
** 2 Height: Ground to Beacon	3340 mm	10'11"	3340 mm	10'11"
** 3 Height: Ground to Axle Center	3707 mm	12'2"	3707 mm	12'2"
** 4 Height: Ground Clearance	685 mm	2'3"	685 mm	2'3"
* 5 Length: Overall	397 mm	1'4"	397 mm	1'4"
6 Length: Rear Axle to Bumper	7383 mm	24'3"	8060 mm	26'5"
7 Length: Hitch to Front Axle	1953 mm	6'5"	1953 mm	6'5"
8 Length: Wheel Base	1500 mm	4'11"	1500 mm	4'11"
	3000 mm	9'10"	3000 mm	9'10"
* 9 Clearance: Bucket at 45 degrees	2881 mm	9'5"	3378 mm	11'1"
** 10 Clearance: Load over Height	3351 mm	11'0"	3550 mm	11'8"
** 11 Clearance: Level Bucket	3576 mm	11'9"	4073 mm	13'4"
** 12 Height: Bucket Pin	3903 mm	12'10"	4400 mm	14'5"
** 13 Height: Overall	5072 mm	16'8"	5569 mm	18'3"
* 14 Reach: Bucket at 45 degrees	928 mm	3'1"	1261 mm	4'2"
15 Carry Height: Bucket Pin	382 mm	1'3"	582 mm	1'11"
** 16 Dig Depth	100 mm	3.9"	135 mm	5.3"
17 Width: Bucket	2550 mm	8'4"	2550 mm	8'4"
18 Width: Tread Center	1930 mm	6'4"	1930 mm	6'4"
19 Turning Radius: Over Bucket	5903 mm	19'4"	6226 mm	20'5"
20 Width: Over Tires	2540 mm	8'4"	2540 mm	8'4"
21 Turning Radius: Outside of Tires	5402 mm	17'9"	5402 mm	17'9"
22 Turning Radius: Inside of Tires	2851 mm	9'4"	2851 mm	9'4"
23 Rack Angle at Full Lift	53 de	grees	51 deg	
24 Dump Angle at Full Lift	50 de		49 deç	
25 Rack Angle at Carry	41 deg		47 deç	
26 Departure Angle	33 deg		33 deg	
27 Articulation Angle	40 deg	Control of the Contro	40 deg	
npping Load — Straight (ISO 14397-1)	8879 kg	19,574 lb	6520 kg	
Inpping Load - Full Turn (ISO 14397-1)	7599 kg	16,752 lb	5524 kg	14,373 lb
Dreakout	11 557 kg	25,477 lb	9714 kg	12,178 lb
operating weight	12 789 kg	28,193 lb	13 229 kg	21,414 lb
*Vary with bucket.	- · · · a	20,100 10	13 228 Kg	29,163 lb

Dimensions listed are for a machine configured with 1.9 m³ (2.5 yd³) general purpose Fusion™ bucket, bolt-on cutting edge, heavy counterweights, additional guarding, 80 kg (176 lb) operator and 20.5 R25 (L-3) XHA2 tires.

^{**}Vary with tire.

STANDARD EQUIPMENT

POWER TRAIN

- Axle Duo-Cone™ seal guards
- Auto idle shut down feature
- Cat C7.1 engine
 - Power modes (Standard and Performance)
 - Power by range (High Power in Range 4)
 - Turbocharged and aftercooled
 - Diesel particulate filter (Fit for Life)
- Coded start (requires secondary display)
- Differential lock in front axle
- Enclosed wet disc full hydraulic brakes
- Hydraulically driven demand cooling fan
- Hydrostatic transmission with electronic control
 - Operator modes (Default, TC, Hystat, and Ice)
 - Directional Shift Aggressiveness (fast, medium, slow)
 - Rimpull control, adjust wheel torque
 - Creeper control, adjust ground speed
- Parking brake, electric
- Single plane cooling package wide six fins per inch density
- Oil sampling ports
- Throttle lock and max speed limiter

HYDRAULICS

- Automatic lift lower and tilt kickouts, adjustable in-cab
- Bucket and fork modes, adjustable in-cab
- Cylinder damping at kickout and mechanical end stops
- Fine mode control (fast, medium, slow)
- Hydraulic response setting (fast, medium, slow)
- Load sensing hydraulics and steering
- Seat-mounted hydraulic joystick controls

ELECTRICAL

- Alternator, 115 amp, heavy duty
- Batteries, 1,000 CCA (2) 24V system, disconnect switch
- Back-up alarm
- Emergency shutdown switch
- Halogen work and roading lights, LED rear tail lights
- Product Link™ PRO with three year subscription
- Remote jump start post
- Resettable main and critical function breakers

OPERATOR ENVIRONMENT

- 75 mm (3 in) High-Vis retractable seat belt, with audible alarm and indicator
- Automatic temperature control
- Cab, pressurized
- Camera, rearview, with dedicated display
- External heated mirrors with lower parabolic
- Ground level cab door release
- Hydraulic control lockout
- Mirror, single
- Lunch box storage
- Radio ready speakers
- Rear window defrost, electric
- Column mounted multi function control lights, wipers, turn signal
- Tilt and telescopic steering wheel
- Tinted front glass
- Wet arm wiper/washer, 2-speed and intermittent, front, lights, wipers, turn signal
- Suspension seat, fabric

OTHER STANDARD EQUIPMENT

- Large-access enclosure doors with adjustable close/open force
- Cat optimized Z-bar linkage with parallel lift
- Recovery hitch, with pin
- Remote mounted lubrication points
- Lockable compartments and enclosures

OPTIONAL EQUIPMENT

- Autolube, integrated in secondary display
- Auxiliary flow, third and fourth function
- Differential, limited slip, rear
- Beacon light, strobe
- Cab, deluxe (standard in Europe)
 - Camera, rearview integrated into advanced display
 - Electrically adjustable external heated mirrors (2)
 - Secondary display to enable features and adjust parameters
 - LED interior lighting
 - Sunscreen, front and rear
 - Touchscreen secondary display
- Ride control adjustable speed activation
- Preventative maintenance reminders
- Integrated help function (26 languages)

- Camera, roof mounted, front view with separate display*
- Cold start package
 - Ether starting aid, block heater and additional batteries, 1,000 CCA (4 total)
- Counterweight, additional options
- Coupler, (Fusion and ISO 23727)
- Debris packages (low, medium, high)
- Fenders (extended cover and full coverage)
- Guarding packages
- Linkage, high lift
- Lights, auxiliary, halogen or LED with engine and DEF compartment lights
- Payload Technology
 - Cat Production Measurement (CPM)
 - CPM Printer
- Product Link ELITE with capabilities for software push, data logging, histogram and trend mapping

- Radio packages
- Rear Object Detection
- Ride Control System, adjustable through secondary display
- Seats
 - Deluxe seat fully adjustable fabric air suspension seat with mid seat backrest
 - Premium seat fully adjustable leather and fabric air suspension with high backrest and air lumbar support. Seat is heated and ventilated on bottom cushion and backrest.
- Steering
 - Dual mode and secondary
- Tire Pressure Monitoring (TPM)

*NOTE: Not all features are available in all regions.

For more complete information on Cat products, dealer services, and industry solutions, visit us on the web

© 2020 Caterpillar All rights reserved

Materials and specifications are subject to change without notice. Featured machines in photos may include additional equipment. See your Cat dealer for available options.

CAT, CATERPILLAR, LET'S DO THE WORK, their respective logos, "Caterpillar Corporate Yellow," the "Power Edge" and Cat "Modern Hex" trade dress as well as corporate and product identity used herein, are trademarks of Caterpillar and may not be used without permission.

AEHQ7361-03 (06-2020) Replaces AEHQ7361-02 (NACD, EU, ANZP)





August 10, 2021

HAMILTON COUNTY LANDFILL PO BOX 128 WEBSTER CITY, IA 50595-0128

Dear Terry A Klaver,

We would like to thank you for your interest in our company and our products, and are pleased to quote the following for your consideration.

Caterpillar Model: 926M Wheel Loaders

We wish to thank you for the opportunity of quoting on your equipment needs. This quotation is valid for 30 days, after which time we reserve the right to re-quote. If there are any questions, please do not hesitate to contact me.

Sincerely,

Trevor Dieleman Territory Manager

Caterpillar Model: 926M Wheel Loaders

STANDARD EQUIPMENT

OTHER STANDARD EQUIPMENT - lockable compartments -

POWERTRAIN - Axle seal guards - Auto Idle shut down feature - Cat C7.1ACERT engine - -Power Modes (Standard and Performance) - -Power by Range (High Power in Range 4) - -Tier 4 Final/Stage IV compliant - -Turbocharged and aftercooled - - Filtered crankcase breather - -Diesel particulate filter - -Selective Catalyst Reduction - Coolant protection to -34C (-29F) - Differential lock in front axle - Dry type air cleaner - Enclosed wet disc full hydraulic brakes - Fuel priming pump, automatic - Fuel water separator - Hydraulically driven demand cooling fan - Hydrostatic transmission with electronic - control - -Operator Modes (Default, Control, adjust ground speed - Lubed for life driveshafts - Parking brake, electric - Single plane cooling package wide 6 fins - per inch density - S-O-S port,engine,coolant,transmission - oil -

HYDRAULICS - Automatic lift and bucket kickouts, - adjustable in-cab - Bucket and Fork Modes, adjustable in-cab - Cylinder damping at kickout and - mechanical end stops - Fine Mode control (Fast, Medium, Slow) - in Fork Mode - Hydraulic Response setting (Fast, - Medium, Slow) - Hydraulic diagnostic connectors and - S-O-S ports - Hydraulic sight gauge, visible - Load sensing hydraulics and steering - Seat mounted hydraulic joystick controls

ELECTRICAL - Alternator, 115-amp, heavy duty - 12V power supply in cab (2) - Batteries, 1,000 CCA (2) 24 volt system, - disconnect switch - Back up alarm - Emergency shutdown switch - Halogen work lights front and rear, LED - rear stop and turn lights - Heavy duty gear reduction starter - Product Link PRO w/3 year subscription - Remote jump start post - Resettable main and critical function - breakers - Roading lights front and rear

OPERATOR ENVIRONMENT - 75 mm (3 in) retractable seatbelt - Automatic temperature control - Cab, enclosed ROPS/FOPS pressurized - and sound suppressed - Cup holders - External heated mirrors with lower - parabolic - Ground level cab door release - Gauges - Digital hour meter, odometer and - tachometer - Digital ground speedometer and - direction indicator - Engine coolant temperature gauge - Fuel and Diesel Exhaust Fluid level - indicator - Hydraulic oil temperature gauge - Hydraulic control lockout - Interior cab lighting, door and dome - Interior rearview mirrors (2) - Lunch box storage - Operator warning system indicators - Radio ready speakers - Rear window defrost, electric - Seat mounted electronic implement - controls, adjustable - Sliding glass on the side windows - Column mounted multi function control - -lights, wipers, turn signal - Suspension seat, fabric - Tilt and telescope steering wheel - Tinted front glass - Wet arm wiper/washer, 2-speed and - intermittent, front - Wet arm wiper washer, rear -

OTHER STANDARD EQUIPMENT - Large-access enclosure doors with - adjustable close/open force - Parallel lift loader linkage - Recovery hitch with pin - Remote mounted lubrication points - Vandalism protection-

MACHINE SPECIFICATIONS

DESCRIPTION

926M WHEEL LOADER
ANTIFREEZE, -50C (-58F)
LANE 2 ORDER
WARNING, BEACON, LED STROBE
DIFFERENTIAL, LIMITED SLIP REAR
COUNTERWEIGHT, STANDARD
FENDERS, STANDARD
RADIO, BLUETOOTH, AUX, MIC
CAMERA, REAR VIEW
RIDE CONTROL
PREP PACK, UNITED STATES
STEERING, STANDARD

Ziegler Inc.

DESCRIPTION

ENGINE AR
CUTTING EDGE, BOLT ON, 4 PIECE
TOOLBOX AUX, NONE
KIT,SERIALIZED TECHNICAL MEDIA
PACK, DOMESTIC TRUCK
ENVIRONMENT, MEDIUM DEBRIS
JUMPER LINES, AUX 3RD, FUSION
PRODUCT LINK, CELLULAR PLE641
HYDRAULICS, 3V, CPLR READY, HL
CAB, DELUXE
SEAT, DELUXE
LIGHTS, AUX, LED, PREMIUM
WEATHER, COLD START 120V
TIRES, 20.5R25 MX XTLA * L2
BUCKET-MP, 2.7 YD3, PO

SELL PRICE
EXT WARRANTY
LESS GROSS TRADE ALLOWANCE
NET BALANCE DUE
BALANCE

\$186,873.00 \$6,300.00 (\$55,000.00) \$138,173.00 \$138,173.00

- Michelin xmined2a L-5 foam filled & installed \$21,200.00
- Michelin xmined2a L-5 non foamed filled & installed \$12,444.00

TRADE-INS

				- A. W W
Model 621G XR	Make	Serial Number	Year	Trade Allowance
02 IG XR	Case (AM)	NGF240053	2016	\$55,000.00

WARRANTY

Standard Warranty:

Standard Manufacturer's Warranty

1 YEAR FULL WARRANTY, 926M-60 MO/5000 HR PREMIER

Extended Warranty:

F.O.B/TERMS: HAMILTON CO. LANDFILL

^{**}Tire Add-On Pricing: add the additional dollars to the sell price for the custom tire swap options**

Ziegler Inc.

Terry Klaver

From: "Brent Gibbons" <Brent.Gibbons@titanmachinery.com>

Date: Friday, September 03, 2021 4:12 PM To: <hamcosolidwaste@netins.net>

Trelleborg_ICT_Con_Solid_Brawler HPS Loader Soft Ride_Single Spread_US_LR.pdf; Hamiliton Co Solid Attach:

621G XR Sept 2021 with 5 yr warranty.pdf; Hamiliton Co Solid 621G XR Sept 2021 with 5 yr warranty

Solids.pdf

Subject: Quotes and solid flex information

Travis,

Please find quotes for a new wheel loader, with new heavier duty 4 N 1 bucket from Werk Brau, heavier duty 16 ply tires foam filled and five years of warranty. I have also included a quote that would include it you went with the solid option in lieu of factory pneumatic. Lead times are going to be about 8 weeks on the bottom (if we have a loader / tire combo on the ground and only have to order the 4 N 1) not too likely. The other option gets out longer as ordering a machine built is usually 3-4 months but factory booking is full and would go longer. Any questions give me a call, even if you are working on this tomorrow. I will have my phone around.

Brent D. Gibbons



TITAN MACHINERY

Mobile (515) 333-1037 brent.gibbons@titanmachinery.com titanmachinery.com



2290 NE 54th Avenue Phone: 515-333-1037

Quoted to: Hamilton Co Solid Waste

DATE September 3, 2021

Quotation # SALES ID:

Brent Gibbons

Quotation valid until:

September 13, 2021

QTY	Description	Product ID	PRICE
1	Case 621G XR	1 Touton ID	FRICE
	Enhanced cab comfort		
	Enhanced Vis pkg LED lighting front and rear		
	Heavy debris pkg		
	Sy Klone ejector filter	N I	
	Cold weather pkg		
	Air ride heated seat		
	Joystick w 1 aux		
	2.5 yd 4n1 bucket	1 1	
	Ride control		
	Full fenders		
	20.5R25 tires L3 ROCK 16 ply foam filled		
	Service included for first 2000 hrs (part, labor, travel)		
	Delivered		
	With extended warranty 5 years 5000 hours		
		TOTAL PRICE	\$199,100

QTY.	Description of Trade - In PRODUCT ID	PRICE
1	Case 621G XR with tires from new loader	\$ 91,000.00
	Trade in Allowance	\$ 91,000.00
	Balance	\$ 108,100.00
	TOTAL DUE	\$108,100.00

THANK YOU FOR YOUR BUSINESS!



2290 NE 54th Avenue Phone: 515-333-1037

Quoted to: Hamilton Co Solid Waste

DATE September 3, 2021

Quotation #

SALES ID:

Brent Gibbons


Quotation valid until:

September 13, 2021

QTY	Description	Product ID	PRICE
	Case 621G XR		TRIOL
	Enhanced cab comfort		
	Enhanced Vis pkg LED lighting front and rear		
	Heavy debris pkg		
	Sy Klone ejector filter		
	Enhanced Vis pkg LED lighting front and rear Heavy debris pkg Sy Klone ejector filter Cold weather pkg Air ride heated seat Joystick w 1 aux 2.5 yd 4n1 bucket Ride control Full fenders 20:5R25 tires solid flex tires in lieu of factory (5 year warranty and estimated 4X wear life of foam filled)		
	Air ride heated seat		
	Joystick w 1 aux		
	2.5 yd 4n1 bucket		
	Ride control		
	Full fenders		
	20.5R25 tires solid flex tires in lieu of factory		
	(5 year warranty and estimated 4X wear life of foam filled)		
	Service included for first 2000 hrs (part, labor, travel)		
	Delivered		
	With extended warranty 5 years 5000 hours		
		TOTAL PRICE	\$217,000

QTY.	Description of Trade - In PRODUCT ID	PRICE
1	Case 621G XR with tires from new loader	\$ 91,000.00
	Trade in Allowance	\$ 91,000.00
	Balance	\$ 126,000.00
	TOTAL DUE	\$126,000.00

THANK YOU FOR YOUR BUSINESS!





Protecting people protecting assets

Brawler HPS Soft Ride tires are designed to perform in tough recycling and waste management applications while providing the most comfortable ride within the Trelleborg Brawler range.


The Soft Ride compound combined with Brawler's unique elliptical sidewall apertures delivers higher shock absorption and reduced vibration ensuring the best possible protection for operators and machines.

Designed with the demands of recycling and waste management operations in mind Brawler HPS Soft Ride delivers the toughness of a traditional solid tire and a ride comfort equivalent to a foam filled pneumatic tire.

DELIVERING THE HIGHEST LEVELS OF COMFORT AND DURABILITY FROM A SOLID TIRE

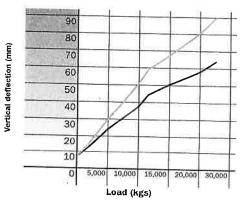
VIBRATION & COMFORT - DYNAMIC TEST

Independently tested to ISO 5008



DEFLECTION - STATIC TEST

Deformation (mm) under variable load










Brawler HPS Soft Ride







ANTI VIBRATION CONSTRUCTION

Enhanced driver comfort



DAMAGE RESISTANT COMPOUND

Enhanced protection



ELLIPTICAL APERTURES

Increased deflection



DEEP TREAD

Extended service life



INCREASED FOOTPRINT

Improved traction

WHY CHOOSE SOFT RIDE?



MAXIMUM VALUE

Reduced operating cost per hour



MAXIMUM UPTIME

Increased productivity, maintenance free



INCREASED SAFETY

Reduced driver exposure to vibration



REDUCED IMPACT

Protecting people, protecting assets

PREMIUM OTR SOLID TIRE BRAWLER HPS SOFT RIDE



HPS Solidflex Smooth

HPS Solidflex Traction

HPS SOLIDFLEX SMOOTH

Tire Size	Alternative Size	Rim Suze	Overall Diameter (in)	Section Width (n)	Tread Depth (32nds)	Lond Capacity 6 mph (lbs)	Weight (Ris)
17.5-25	445/80-25	14.0-25	52,8	17.6			(PS/GREEN
20.5-25	525/80-25	17.0-25	58.9		195	19,410	1,215
23.5-25	605/80-25	19.5-25	64.2	20.7	237	26,795	1,812
26.5-25	685/80-25	22.0-25		23.9	272	33,775	2,529
29.5-25	330,3023		67.5	28,3	298	40,335	3,375
T 25 1/-		25.0-25	72.6	30,0	333	49,690	4,233

HPS SOLIDFLEX TRACTION

Tira Size	Alternative Size	Rim Site	Overall Diameter	Section Width [In]	Tread Dopth (3.2nds)	Load Copacity 6 mph (lbs.)	Weigh (lite)
17.5-25	445/80-25	14,0-25	52.8	17.6	195		Mary Standing
20.5-25	525/80-25	17.0-25	58,9	20.7	237	19,410	1,145
23.5-25	605/80-25	19.5-25	64,2	23.9	272	26,795	1,749
26.5-25	685/80-25	22.0-25	67.5	28.3		33,775	2,448
29.5-25		25.0-25	72,6	20.0	298	40,335	3,252

Notes: Tread depth on smooth tires indicates wearable rubber.

All Brawler** HPS tires are available as either an assembly or as tire only.

